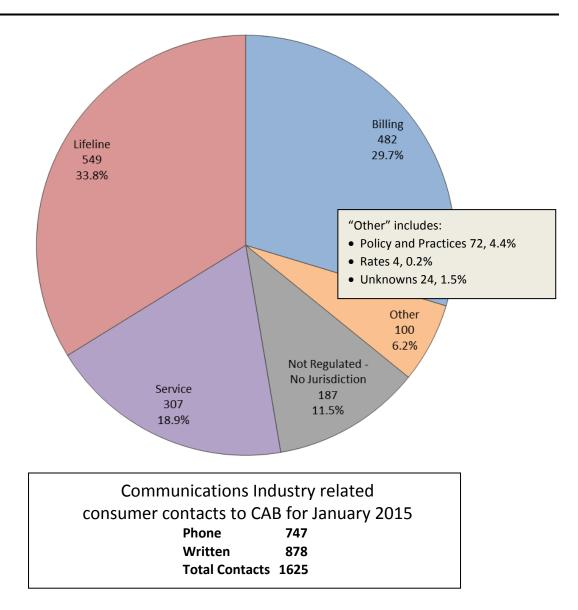
California Public Utilities Commission Consumer Service and Information Division

COMMUNICATIONS INDUSTRY Consumer Contacts January 2015



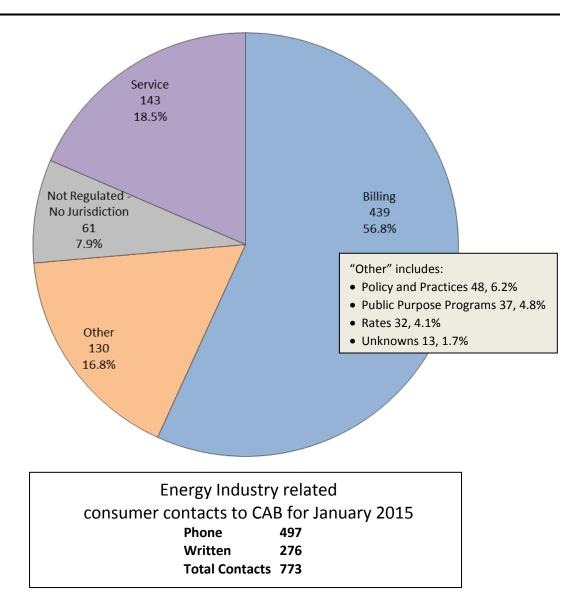
More information on this data can be found through the following links:

- <u>Table 1</u> reports the total number of Communications Industry related consumer contacts for the period, presented by both utility company and category.
- <u>Table 2</u> reports the total number of Communications Industry related consumer contacts for the period that require enhanced processing, presented by utility company, category and subcategory.

Table of definitions can be found <u>here</u>.

California Public Utilities Commission Consumer Service and Information Division

ENERGY INDUSTRY Consumer Contacts January 2015



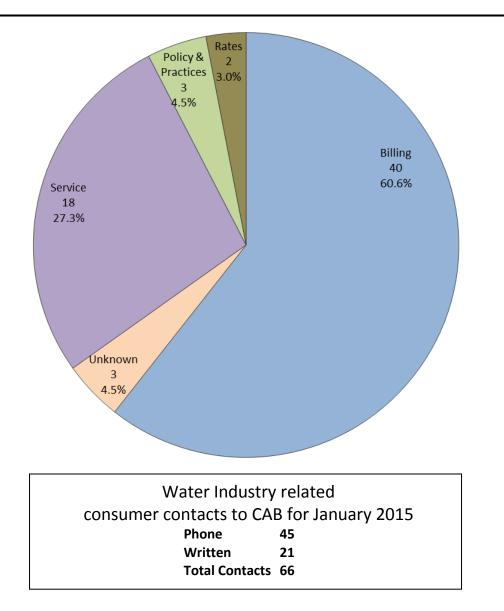
More information on this data can be found through the following links:

- <u>Table 1</u> reports the total number of Energy Industry related consumer contacts for the period, presented by both utility company and category.
- <u>Table 2</u> reports the total number of Energy Industry related consumer contacts for the period that require enhanced processing, presented by utility company, category and subcategory.

Table of definitions can be found <u>here</u>.

California Public Utilities Commission Consumer Service and Information Division

WATER INDUSTRY Consumer Contacts January 2015



More information on this data can be found through the following links:

- <u>Table 1</u> reports the total number of Water Industry related consumer contacts for the period, presented by both utility company and category.
- <u>Table 2</u> reports the total number of Water Industry related consumer contacts for the period that require enhanced processing, presented by utility company, category and subcategory.

Table of definitions can be found <u>here</u>.