

# **2022 ANNUAL REPORT**

California Advanced Services Fund

PROGRAM YEAR JANUARY 2022 - DECEMBER 2022 PUBLISHED APRIL 2023



# Table of Contents\*

|       | utive Summary                                                               |    |
|-------|-----------------------------------------------------------------------------|----|
|       | Projects Awarded in 2022CASF Program Goal and Broadband Deployment Progress |    |
|       | CASF Trogram Goar and Broadband Deployment Progress                         |    |
| Intro | ductiond                                                                    | 6  |
| Leg   | rislation in 2022 Modifying the CASF                                        | 7  |
| Pla   | ns for 2023                                                                 | 7  |
| Overv | view and Financial Information                                              | 8  |
| Α.    | Financial Information                                                       | 8  |
| В.    | Served and Unserved Areas of the State                                      | 14 |
| C.    | Progress in Meeting Broadband Deployment Goals                              | 15 |
| D.    | Broadband Adoption Levels                                                   | 16 |
| Broad | dband Infrastructure Grant Account                                          | 20 |
| Α.    | Infrastructure Grants in 2022                                               | 20 |
| В.    | Infrastructure Funds Expended in 2022 and Expected Benefits                 | 20 |
| C.    | Total Infrastructure Projects Awarded Since 2008                            | 21 |
| D.    | Rural Digital Opportunity Fund                                              | 23 |
| E.    | Line Extension Program                                                      | 24 |
| Rural | l and Urban Regional Broadband Consortia Grant Account                      | 26 |
| Α.    | Consortia Grants Applications Received in 2022                              | 28 |
| В.    | Consortia Funds Expended in 2022                                            | 29 |
| C.    | Consortia Account Benefits                                                  | 30 |
| D.    | Total Consortia Grants Awarded Since Inception                              | 33 |
| Broad | dband Adoption Account                                                      | 34 |
| Α.    | Adoption Grants Awarded in 2022                                             | 35 |
| В.    | Adoption Account Funds Allocated and Expended in 2022                       | 36 |
| C.    | Adoption Account Benefits                                                   | 37 |
| D.    | Total Adoption Account Projects Awarded                                     | 38 |
| Broad | dband Public Housing Account                                                | 40 |
| Α.    | Public Housing Grants Awarded in 2022                                       | 41 |
| В.    | Public Housing Account Funds Expended in 2022                               | 41 |

## 2022 CALIFORNIA ADVANCED SERVICES FUND ANNUAL REPORT

| C.    | Public Housing Account Benefits                                                                | 41  |
|-------|------------------------------------------------------------------------------------------------|-----|
| D.    | Total Public Housing Account Projects Awarded                                                  | 44  |
| Triba | l Technical Assistance Grant Program                                                           | 46  |
| Α.    | Tribal Technical Assistance Grants Awarded                                                     | 46  |
| В.    | Tribal Technical Assistance Program Benefits                                                   | 46  |
| Fede  | ral Funding Account                                                                            | 48  |
| Attac | hments A – L                                                                                   | 49  |
| Atta  | achment A: Wireline and Fixed Wireless Served Status by County as of December 2021             | 50  |
| Atta  | achment B: CASF Infrastructure Account Projects as of December 2022                            | 53  |
| Atta  | achment C: Consortia Account Reported Benefits Funded by CASF                                  | 61  |
| Atta  | achment D: Consortia Account Projects as of December 31, 2022                                  | 68  |
| Atta  | achment E: Adoption Account Projects as of December 2022                                       | 71  |
| Atta  | achment F: Adoption Account Digital Literacy Projects Status as of December 2022               | 89  |
| Atta  | achment G: Adoption Account Call Center Projects Status as of December 31, 2022                | 103 |
| Atta  | achment H: Adoption Account Broadband Access Projects Status as of December 2022               | 104 |
| Atta  | achment I: Public Housing Adoption Projects as of December 2022                                | 107 |
| Atta  | achment J: Public Housing Infrastructure Projects as of December 2022                          | 114 |
|       | achment K: Public Housing Adoption Completed Projects Costs and Participation of December 2022 | 132 |
| Atta  | achment L: Tribal Technical Assistance Grant Program Funded Projects as of December 2022       | 139 |

<sup>\*</sup>Correction made to Table 10 source citation, in May 2023.

# **Executive Summary**

The California Public Utilities Commission (CPUC) submits this annual report on the California Advanced Services Fund (CASF) 2022 program activities, pursuant to California Public Utilities (Pub. Util.) Code section 914.7.

Since 2008, the CASF has helped close the Digital Divide in California by providing subsidies to build and expand broadband facilities to unserved areas of the state. The program has funded fiber-optic, fixed wireless, hybrid fiber-coaxial, and copper facility-based projects with a goal for the CASF Infrastructure Account of making broadband available to 98 percent of households in each consortia region by 2032.<sup>1</sup>

This report presents financial and programmatic highlights, including revenues, expenditures, approved projects, plans for 2023, and expected benefits. It also provides updates on unserved/served areas and broadband adoption in the state. In 2022, the CPUC approved 74 adoption grants totaling \$5.9 million, which will provide digital literacy training to 13,970 residents and broadband access to 9,025 residents, 19 public housing grants totaling \$1.4 million and serving 800 living units in publicly supported housing developments, and 31 Tribal Technical Assistance grants to 23 Tribes totaling \$3.1 million for feasibility studies, market studies, and business plans in 2022. The CPUC did not approve any infrastructure projects in 2022 but approved additional funding of \$1,658,198 for an existing CASF project, Lake Davis, providing broadband infrastructure to 125 unserved/underserved households. The CPUC also approved \$205,125 for "kicker" or supplemental funding for a participant in the FCC's Rural Digital Opportunity Fund (RDOF) program providing broadband infrastructure to 959 unserved and underserved households.

The CPUC continued to implement the new broadband programs and CASF changes set by Senate Bill (SB) 156 (Chapter 112, Statutes of 2021). Specifically, the CPUC acted on the following:

- CASF Broadband Public Housing Account, Broadband Adoption Account, and Rural and Urban Regional Broadband Consortia Account – Issued Decision 22-05-029 on May 24, 2022, implementing SB 156 changes to these accounts. This decision also adopted the total CASF program budget and subaccount budget allocations for Fiscal Year 2022-2023.
- CASF Broadband Infrastructure Grant Account Issued Decision 22-11-023 on November 18, 2022, amending program rules, consistent with SB 156, regarding project eligibility, performance criteria, project challenges, and other issues.
- Federal Funding Account (FFA) Issued Decision 22-04-055 on April 22, 2022, setting FFA rules and guidelines consistent with legislation and federal guidelines.
- Local Agency Technical Assistance (LATA) Issued Decision 22-02-026 on February 25,
   2022, setting rules and guidelines for the LATA grant program consistent with legislation.

-

<sup>&</sup>lt;sup>1</sup> Pub. Util. Code, § 281(b)(1)(A).

# Projects Awarded in 2022

The following table details the CASF total projects and awards in 2022 and since program inception in 2008. The CASF expenditure data, including project payments and administrative expenses, are provided in Table 4.

Table 1: CASF Projects and Awards as of December 31, 2022

| CASF Account                             | In 20          | 022           | Sin            | ce 2008       |  |
|------------------------------------------|----------------|---------------|----------------|---------------|--|
|                                          | Total Projects | Total Awarded | Total Projects | Total Awarded |  |
| Infrastructure <sup>2</sup>              | 0              | \$1,863,323   | 105            | \$341,832,205 |  |
| Infrastructure Loan <sup>3</sup>         | 0              | \$0           | 1              | \$600,295     |  |
| Infrastructure Line<br>Extension Program | 0              | \$0           | 2              | \$297,778     |  |
| Tribal Tech. Assistance                  | 31             | \$3,070,800   | 61             | \$4,949,350   |  |
| Consortia                                | 0              | \$0           | 47             | \$18,730,027  |  |
| Adoption <sup>4</sup>                    | 74             | \$5,922,406   | 282            | \$22,592,053  |  |
| Pub. Housing                             | 19             | \$1,398,593   | 469            | \$15,339,219  |  |
| Total:                                   | 124            | \$12,255,122  | 967            | \$404,340,927 |  |

# CASF Program Goal and Broadband Deployment Progress

The statutory goal of the CASF Infrastructure Grant Account is to provide broadband access to 98 percent of households in each consortia region by December 31, 2032. See Map 1 for the locations of the consortia regions. Data for fixed broadband availability as of December 31, 2021, reveal the following:

- Infrastructure Grant Account Goal: Statewide, 93.3 percent of households are served by at least 25 megabits per second (Mbps) downstream and 3 Mbps upstream fixed consumer broadband. This is a lower percentage than the 97.4 percent reported last year. This decrease is due to a change in the CPUC's broadband availability data collection, which now focuses on gathering broadband data from internet service providers at the address level instead of the census block level. The more granular focus shows there are less households served at 25/3 Mbps statewide. See Attachment A for percentage of households served in each consortium.
- **Broadband Adoption at 25 Mbps/3 Mbps:** Approximately 68.5 percent of California households subscribe to broadband speeds at or above 25/3 Mbps.

<sup>&</sup>lt;sup>2</sup> Awards include \$205,125 in "kicker" funds for the Anza Phase 3 Rural Digital Opportunity Fund (RDOF) project and \$1,658,198 in additional funds for the Lake Davis project.

<sup>&</sup>lt;sup>3</sup> Assembly Bill 1665 (Chapter 851, Statutes of 2017) eliminated the Infrastructure Revolving Loan Account.

<sup>&</sup>lt;sup>4</sup> Total awarded amount is inclusive of the \$5 million to the California Department of Education for COVID-19 relief.

Map 1: California Broadband Consortia Regions



# CASF Team Key Accomplishments

#### **Broadband Infrastructure Account:**

- Awarded additional funding of \$1,658,198 for Plumas-Sierra Telecommunications' Lake Davis
  Project to build broadband infrastructure to 125 households in Plumas County. The proposed
  project will also provide ancillary benefits, including improved connectivity in a region located in
  a Tier 2 fire-threat zone of the CPUC Fire Map.<sup>5</sup>
- Awarded a Rural Digital Opportunity Fund "Kicker" grant totaling \$205,125 to build broadband infrastructure to 959 households in Riverside County.
- Approved final reimbursements for 13 completed projects totaling \$8,626,056, 9 for 2022, serving 11,476 households.
- Thirteen projects completed across Placer, Kern, Plumas, San Bernardino, Santa Clara, Lassen, Imperial, and Nevada counties.
- Completed environmental reviews pursuant to the California Environmental Quality Act thereby allowing the release of \$17,422,572 in funding for the Klamath River Rural Broadband Initiative Project.

### Line Extension Program:

 Completed a Line Extension project serving 250 low-income residents at the San Jerardo Farmworkers Cooperative in Monterey County on September 7, 2022.

#### **Broadband Adoption Account:**

- Awarded grants to 74 projects from 19 applicants in 19 counties serving 23,425 participants.
- Ten Adoption Account funded projects completed in 2022. By way of these completed projects, Adoption Account grantees assisted 4,040 participants in subscribing to low-cost Internet, provided broadband access to 40,315 participants, and provided a minimum eight hours of digital literacy training to 1,567 participants.

#### **Broadband Consortia Account:**

 Opened a new solicitation and received fifteen applications from consortia. Reviewed and approved the fifteen applications in January 2023. Consortia grantees assisted 32 project permitting activities and conducted 333 inventories of public assets.

### **Broadband Public Housing Account:**

- Awarded grants to 19 projects for 3 applicants in seven counties serving 800 units.
- Four Public Housing Account funded projects were completed in 2022<sup>6</sup>; 1 infrastructure project which wired up 64 residential units, and 3 adoption projects provided training to 167 residents.

<sup>&</sup>lt;sup>5</sup> https://www.cpuc.ca.gov/industries-and-topics/wildfires/fire-threat-maps-and-fire-safety-rulemaking

<sup>&</sup>lt;sup>6</sup> An additional 5 projects were completed; however, completion reports for those projects have yet to be submitted.

#### **Tribal Technical Assistance:**

• Awarded 31 grants to 23 Tribes totaling approximately \$3,070,800 for feasibility studies, market studies, and business plans.

#### **Broadband Mapping:**

• The Broadband Mapping team issued the Annual Broadband Data Request for broadband data as of December 31, 2021, and collected deployment and subscription data at the location level as well as residential pricing data from 158 internet service providers. Through this annual process, the CPUC collects and verifies data to identify California households without broadband internet access service of at least 100 megabits per second download speed. Furthermore, the CPUC, in collaboration with other state agencies and stakeholders, maintains and updates a statewide, publicly accessible, and interactive map showing the accessibility of broadband service in California.

Additionally, the Communications Division held the annual CASF workshop on April 19, 2022, to consult with regional consortia, stakeholders, local governments, existing facility-based broadband providers, and consumers regarding unserved areas and cost-effective strategies to achieve the broadband access goal.

# Introduction

The goal of the CASF is to encourage deployment of high-quality advanced communications services to all Californians, which will promote economic growth, job creation, and the substantial social benefits of advanced information and communications technologies. The program consists of the following active accounts:

- The Broadband Infrastructure Grant Account (Infrastructure Account) provides grants to deploy broadband to unserved households.
- Line Extension Program (LEP) provides grants to individual low-income households or property owners to offset the costs of connecting to an existing or proposed facility-based broadband provider.
- The Broadband Adoption Account (Adoption Account) provides grants to increase publicly available or after-school broadband access and digital inclusion, such as digital literacy training programs.
- The Rural and Urban Regional Broadband Consortia Account (Consortia Account)
  provides grants to regional consortia (typically a group of several contiguous counties) to
  facilitate the deployment of broadband infrastructure by assisting CASF infrastructure grant
  applicants in the project development or grant application process or assisting broadband
  deployment projects related to programs created under SB 156 and Assembly Bill (AB) 164.
- The Broadband Public Housing Account (Public Housing Account) provides broadband connectivity grants to "low-income communities" which includes, but is not limited to, publicly supported housing developments, farmworker housing, and other housing developments or mobile home parks with low-income residents, as determined by the commission. In the past, the account provided grants both for broadband connectivity and adoption<sup>7</sup> in publicly supported communities.
- The Tribal Technical Assistance provides grants to Tribes to develop market studies, feasibility studies and business plans to pursue improved communications.
- The Federal Funding Account provides grants for last mile broadband infrastructure projects to connect unserved and underserved Californians with high-speed broadband service.

Additional background and historical information about each CASF account is available at <a href="https://www.cpuc.ca.gov/industries-and-topics/internet-and-phone/california-advanced-services-fund">https://www.cpuc.ca.gov/industries-and-topics/internet-and-phone/california-advanced-services-fund</a>.

6

<sup>&</sup>lt;sup>7</sup> \$5 million was available in grants and loans to a publicly supported community to support programs designed to increase adoption rates for broadband services for residents in publicly supported communities.

# Legislation in 2022 Modifying the CASF

In September 2022, Assembly Bill 2752 (Broadband Infrastructure and Video Service: Mapping Subscriber Information) made the following modifications to the CASF:

- This bill authorizes the CPUC to collect information about broadband service availability from providers of broadband and video services, at the address level.
- The bill prohibits the CPUC from disclosing residential subscriber information, as provided.

#### Plans for 2023

- The CPUC will set forth funding allocations for Fiscal Year 2023-24 for the active CASF accounts.<sup>8</sup>
- Staff will implement the changes ordered by Decision 22-11-023, "Decision Adopting Modifications to California Advanced Services Fund Broadband Infrastructure Account," issued on November 17, 2022, as well as additional programmatic changes to improve program efficacy.
- Staff conducted a CASF workshop in April 2023, to consult with regional consortia, stakeholders, local governments, the federal government, existing facility-based broadband providers, and consumers regarding unserved areas of the state and cost-effective strategies for expanding access to broadband.
- For the Line Extension Program, the CPUC will implement changes established by recent legislation in a new decision to incorporate programmatic changes and improve program efficacy.
- For the Broadband Public Housing Account, the CPUC will address expansion of program eligibility and verification requirements for housing developments and mobile home parks with low-income residents in the CASF Rulemaking 22-08-021. The Rulemaking will also address tenant protections for non-publicly supported housing developments.
- For the Broadband Adoption Account, an application window will open on July 1, 2023.
- For the Consortia Account, staff will implement the newly awarded 15 grants under Resolution T-17778. These grants will facilitate the deployment of broadband services by assisting CASF infrastructure grant applicants in the project development or grant application process or assisting broadband deployment projects related to programs created under Senate Bill 156 and Assembly Bill 164.
- For Tribal Technical Assistance, staff will continue to accept applications quarterly until funds are exhausted.

-

<sup>&</sup>lt;sup>8</sup> Does not include the Federal Funding Account.

# Overview and Financial Information

This section provides an overview of the CASF financial information including revenues, expenditures, and fund balance. It also provides information about the areas that remain unserved and information on broadband adoption levels, as required by Pub. Util. Code section 914.7 subsections (a) and (g).

#### A. Financial Information

The CPUC tracks CASF financial information in the Financial Information System for California (FI\$Cal), which is a statewide information technology system for accounting, budget, and cash management for all state agencies. The following table provides the total authorized budget for each of the CASF accounts as of June 30, 2022.

Table 2: CASF Total Authorized Budget as of June 2022

| CASF Account                      | Total Authorized Budget |
|-----------------------------------|-------------------------|
| Infrastructure Grant <sup>9</sup> | \$565,000,000           |
| Infrastructure Line Extension     | \$5,000,000             |
| Consortia                         | \$25,000,000            |
| Broadband Adoption                | \$20,000,000            |
| Public Housing                    | \$25,000,000            |
| Tribal Technical Assistance       | \$5,000,000             |
| Total:                            | \$645,000,000           |

#### 1. CASF Revenues Collected as of June 30, 2022

The CASF collected and earned approximately \$59.8 million in Fiscal Year (FY) 2021-22 and accumulated a total revenue of approximately \$552.1 million since inception of the program in 2008. A summary of collected revenues is presented in the following table.

Table 3: CASF Revenues Collected as of June 30, 2022

| Revenues          | FY 2008-21    | FY 2021-22                 | Total, as of 06/30/2022 |
|-------------------|---------------|----------------------------|-------------------------|
| Regulatory Fees   | \$474,120,481 | \$58,535,063 <sup>10</sup> | \$532,655,544           |
| Investment Income | \$18,106,025  | \$1,419,52711              | \$19,525,552            |
| Other Revenue     | \$44,556      | -\$96,334 <sup>12</sup>    | -\$51,778               |
| Total Revenues:   | \$492,271,062 | \$59,858,256               | \$552,129,318           |

<sup>&</sup>lt;sup>9</sup> Includes the \$5 million budget for the Infrastructure Revolving Loan Account, which was eliminated by Assembly Bill 1665 as of January 1, 2018.

<sup>&</sup>lt;sup>10</sup> Regulatory Fees includes prior year (PY) revenue adjustments.

<sup>&</sup>lt;sup>11</sup> Investment Income includes interest from \$60 million GF interfund loan per 2020 Budget Act item 8660-011-3141.

<sup>&</sup>lt;sup>12</sup> "Other Revenue" of net -\$96,334 is made up of \$9,666 from PY Operating Transfers from Coronavirus Relief Fund 8506 per Executive Order (EO) E 20/21-251 CS 11.90 and -\$106,000 from revised EO E21/22 276.

#### 2. CASF Expenditure and Fund Balance in Fiscal Year 2021-22

The following table presents expended funds for each of the CASF accounts as of June 30, 2022. The expenses in the table are grouped into three major categories:

- Local Assistance payments to grantees for approved CASF projects and services;
- State Operations staff salaries and benefits, travel, training, consultant services, and administrative overhead costs, etc.; and,
- State Operations of Other State Agencies statewide general administrative expenditures and supplemental pension payments, etc.

In FY 2021-22, the CASF expended approximately \$25.5 million in funds and expended a total of approximately \$248.6 million since inception of the program as presented in the following table.

Table 4: CASF Funds Expended and Fund Balance as of June 30, 2022

| Account                                         | FY 2008-21    | FY 2021-22   | Total as of 06/30/2022 |
|-------------------------------------------------|---------------|--------------|------------------------|
| Infrastructure Grant Account – Local Assistance | \$161,323,771 | \$16,787,491 | \$178,111,262          |
| Infrastructure Grant Account – State Operations | \$19,699,820  | \$2,068,455  | \$21,768,275           |
| State Operations - Other State Agencies         | \$3,461,029   | \$441,179    | \$3,902,208            |
| Infrastructure Grant Account Sub Total          | \$184,484,620 | \$19,297,125 | \$203,781,745          |
| Infrastructure Line Account - Local Assistance  | \$5,241       | \$198,425    | \$203,666              |
| Infrastructure Line Account – State Operations  | \$393,943     | \$291,004    | \$684,947              |
| Infrastructure Line Account Sub Total           | \$399,184     | \$489,429    | \$888,613              |
| Consortia Grant Account - Local Assistance      | \$13,721,963  | \$970,044    | \$14,692,007           |
| Consortia Grant Account – State Operations      | \$2,306,663   | \$577,507    | \$2,884,170            |
| Consortia Grant Account Sub Total               | \$16,028,626  | \$1,547,551  | \$17,576,177           |
| Pub. Housing Grant Account - Local Assistance   | \$11,667,892  | \$227,768    | \$11,895,660           |
| Pub. Housing Grant Account - State Operations   | \$2,085,341   | \$826,432    | \$2,911,773            |
| Pub. Housing Account Sub Total                  | \$13,753,233  | \$1,054,200  | \$14,807,433           |
| Adoption Grant Account - Local Assistance       | \$7,263,241   | \$1,832,782  | \$9,096,023            |
| Adoption Grant Account – State Operations       | \$1,181,717   | \$553,763    | \$1,735,480            |
| Adoption Account Sub Total                      | \$8,444,958   | \$2,386,545  | \$10,831,503           |
| Tribal Technical Assistance – Local Assistance  |               | \$589,600    | \$589,600              |
| Tribal Technical Assistance – State Operations  |               | \$137,471    | \$137,471              |
| Tribal Technical Assistance Sub Total           | \$0           | \$727,071    | \$727,071              |
| Total CASF Funds Expended:                      | \$223,110,621 | \$25,501,920 | \$248,612,541          |

As of June 30, 2022, CASF retained a net fund balance in excess of \$135.8 million as presented in the following table.

Table 5: Status of CASF Fund Balance as of June 30, 2022

|                                        | FY 2008-2021   | FY 2021-2022   |
|----------------------------------------|----------------|----------------|
| Beginning Fund Balance                 | \$0            | \$209,160,442  |
| Total Source of Funds                  | \$492,271,062  | \$59,858,256   |
| Total Disbursement of Funds            | -\$223,110,620 | -\$25,501,920  |
| Interfund Loan <sup>13</sup>           | -\$60,000,000  | \$60,000,000   |
| Available Fund, Ending                 | \$209,160,442  | \$303,516,778  |
| Outstanding Encumbrances <sup>14</sup> | -\$108,068,515 | -\$167,633,213 |
| Net Ending Fund Balance:               | \$101,091,927  | \$135,883,565  |

#### 3. Decision 22-10-021, Surcharge Mechanisms

The CPUC collects CASF funds along with funding for five other Universal Service Public Purpose Programs (PPPs)<sup>15</sup> through surcharges assessed on intrastate telecommunications services, which is commonly referred to as the billing base. On March 4, 2021, the CPUC initiated an Order Instituting Rulemaking 21-03-002 to address the need for a sustainable and cost-effective method to fund the PPPs. The current funding mechanism for PPPs is not sustainable due to the continuing decline of the billing base being reported by service providers. Rulemaking 21-03-002 sought to implement a straightforward and flexible structure for service providers to collect and remit surcharges to support the PPPs.

On October 24, 2022, the CPUC approved Decision 22-10-021 adopting a new surcharge mechanism to fund PPPs. <sup>16</sup> The new mechanism assesses a surcharge rate based on the number of active access lines <sup>17</sup> that a telephone corporation <sup>18</sup> operates in California. The Decision also approved an interim access line surcharge rate of \$1.11 to be allocated among the six PPPs as presented in the following table <sup>19</sup> effective April 1, 2023, until the CPUC updates the rate using its resolution process. <sup>20</sup>

<sup>&</sup>lt;sup>13</sup> Per 2020 Budget Act item 8660-011-3141, \$60 million was transferred as a loan to the State's General Fund in FY 2020-21. This \$60 million loan was repaid in full in FY 2021-22.

<sup>&</sup>lt;sup>14</sup> Outstanding encumbrances include outstanding commitments related grants, contracts, and/or unfulfilled purchase orders which will subsequently be recognized as expenditures when goods and services are received.

<sup>&</sup>lt;sup>15</sup> They include California High-Cost Fund A (CHCF-A), California High-Cost Fund B (CHCF-B), California Teleconnect Fund (CTF), Deaf and Disabled Telecommunications Program (DDTP), and Universal Lifeline Telephone Service (ULTS).

<sup>&</sup>lt;sup>16</sup> Assurance, MetroPCS, Sprint Spectrum, and T-Mobile West filed a primary injunction in federal court challenging Decision 22-10-021 which authorizes the \$1.11 PPP surcharge.

<sup>&</sup>lt;sup>17</sup> Decision 22-10-021, at page 21, defines "Access Line" as "a wire or wireless connection that provides a real-time two-way voice telecommunications service or VoIP service to or from any device utilized by an end user, regardless of technology, which is associated with a 10-digit NPA-NXX number or other unique identifier and a service address or Place of Primary Use in California."

<sup>&</sup>lt;sup>18</sup> "Telephone corporation" is defined in Pub. Util. Code Section 234.

<sup>&</sup>lt;sup>19</sup> Decision 22-10-021, page 61.

<sup>&</sup>lt;sup>20</sup> Decision 22-10-021, Ordering Paragraph 8.

Table 6: New Access Line PPP Surcharge Distribution

| Program Name | Weighted Percent of Authorized Budget |
|--------------|---------------------------------------|
| CHCF-A       | 7.54%                                 |
| CHCF-B       | 0.00%                                 |
| ULTS         | 53.99%                                |
| DDTP         | 9.62%                                 |
| CTF          | 16.04%                                |
| CASF         | 12.82%                                |
| Total:       | 100.00%                               |

Based on directives set forth in Decision 22-10-021, the following table presents the development of CASF projected annual surcharge revenue under the new surcharge mechanism.

Table 7: Projected CASF Annual Revenue under New Surcharge Mechanism

| Table 7. Projected CAST Affiliati Revenue under New Solchdige Mechanism |               |  |  |  |
|-------------------------------------------------------------------------|---------------|--|--|--|
| Source: Staff Report-Part 2 from Rulemaking 21-03-002 <sup>21</sup>     |               |  |  |  |
| Annual Billing Intervals                                                | 12            |  |  |  |
| Subscribers                                                             | 56,954,043    |  |  |  |
| Lifeline Access Lines, Exempted                                         | -1,634,339    |  |  |  |
| Net Subscribers                                                         | 55,319,704    |  |  |  |
| Total Access-Lines                                                      | 663,836,448   |  |  |  |
| Source: Decision 22-10-021                                              |               |  |  |  |
| Projected monthly per-access line surcharge                             | \$1.11        |  |  |  |
| Expected Annual Revenue for All PPP Funds                               | \$736,858,457 |  |  |  |
| Allocation Factor for CASF                                              | 12.82%        |  |  |  |
| Projected Annual Revenue for CASF                                       | \$94,465,254  |  |  |  |

Furthermore, Decision 22-10-021 directs service providers to continue reporting their billing base through the existing Telecommunications & User Fees Filing System (TUFFS).<sup>22</sup> The following table will be maintained in the legacy TUFFS to facilitate fund payment and applicable surcharge rates until the new mechanism takes effect.

<sup>&</sup>lt;sup>21</sup> Staff Report – Part 2 (Rulemaking 21-03-002): <u>draft-staff-report-part-2-publish.pdf (ca.gov)</u>

<sup>&</sup>lt;sup>22</sup> Per Decision 22-10-021, page 62, "starting April 1, 2023, carriers are directed to report and remit PPP surcharges through the new TUFFS portal and to follow all directions in the new TUFFS."

Table 8: PPP Surcharge Rates Embedded in Legacy TUFFS

| Program Name | Remittance Rate Percent on Billing Base |
|--------------|-----------------------------------------|
| CHCF-A       | 0.70%                                   |
| CHCF-B       | 0.00%                                   |
| ULTS         | 4.75%                                   |
| DDTP         | 1.11%                                   |
| CTF          | 0.78%                                   |
| CASF         | 1.019%                                  |
| Total:       | 8.359%                                  |

#### 4. Projected Annual CASF Revenue

Pub. Util. Code section 281.1, codified by Assembly Bill 14 (Stats. 2021, Ch. 658, Sec. 2, effective October 8, 2021) states, "Beginning January 1, 2022, the CPUC may impose the surcharge pursuant to paragraph (4) of subdivision (d) of Section 281 to fund the California Advanced Services Fund pursuant to Section 281 until December 31, 2032."

Pub. Util. Code section 281 subsection (d)(4) was codified by Senate Bill 4 (Stats. 2021, Ch. 671, Sec. 2, Effective October 8, 2021) stating, "For the period described in Section 281.1, the CPUC may collect a sum not to exceed one hundred fifty million dollars (\$150,000,000) per year."

Since the projected revenue under the new surcharge mechanism is less than \$150 million, the new surcharge mechanism adopted in Decision 22-10-021 is consistent with Pub. Util. Code sections 281.1 and 281(d)(4). Based on the current authorized surcharge rate, until further revision by the Commission, the following table presents the projected revenue to be collected each year through December 31, 2032.

Table 9: Surcharge Revenue and Estimated Collection Through December 31, 2032

| Fiscal Year                  | Projected Surcharge<br>Revenue |
|------------------------------|--------------------------------|
| FY 2022-23 <sup>23</sup>     | \$65,800,321                   |
| FY 2023-24 <sup>24</sup>     | \$94,465,254                   |
| FY 2025-26                   | \$94,465,254                   |
| FY 2026-27                   | \$94,465,254                   |
| FY 2027-28                   | \$94,465,254                   |
| FY 2028-29                   | \$94,465,254                   |
| FY 2029-30                   | \$94,465,254                   |
| FY 2030-31                   | \$94,465,254                   |
| FY 2031-32                   | \$94,465,254                   |
| FY 2032-33 (July – Dec 2032) | \$47,232,627                   |
| Total:                       | \$868,754,982                  |

<sup>23</sup> FY 2022-23 projected revenue is based on a) current mechanism embedded in TUFFS for reporting periods July 2022 through March 2023 based on actual monthly average of July-November 2022, and b) new mechanism for reporting periods April through June 2023 pursuant to the projected revenue reported in Staff Report – Part 2 (<a href="https://www.cpuc.ca.gov/-/media/cpuc-website/divisions/communications-division/documents/high-cost-support-">https://www.cpuc.ca.gov/-/media/cpuc-website/divisions/communications-division/documents/high-cost-support-</a>

\$1.11 will continue until the CPUC updates the rate in a subsequent resolution.

and-surcharges/r-21-03-002/draft-staff-report-part-2-publish.pdf, at page 20).

<sup>24</sup> Projected revenue for FY 2023-24 and thereafter is based on the new surcharge mechanism.

(https://www.cpuc.ca.gov/-/media/cpuc-website/divisions/communications-division/documents/high-cost-support-and-surcharges/r-21-03-002/draft-staff-report-part-2-publish.pdf at page 20). The adopted per access line surcharge of

### B. Served and Unserved Areas of the State

Existing statute defines an unserved household as one for which no facility-based provider offers broadband service at speeds of at least 25/3 Mbps. Only unserved locations are eligible for CASF Infrastructure grants. The latest data available as of December 31, 2021, indicate that 93.3 percent of California households have access to fixed (wireline and fixed wireless) broadband service at speeds of 25/3 Mbps and above.

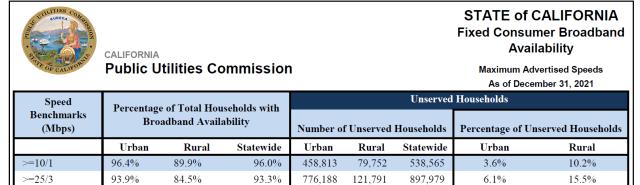
93.3 percent of California households have access to wireline or fixed wireless broadband service at 25/3 Mbps or above as of December 2021.

This 93.3 percent is a decrease from 97.4 percent reported in the previous CASF Annual Report. This decrease results from collecting more granular location level deployment and subscription data from providers to determine broadband availability. In previous years, the data were collected at the census block level, but beginning in 2022, the CPUC is collecting location level deployment and subscription data to determine the served status of individual broadband serviceable locations, rather than census blocks. The collected deployment data are processed, validated, and mapped on the CPUC's California Interactive Broadband Map available at <a href="https://www.broadbandmap.ca.gov/">https://www.broadbandmap.ca.gov/</a>.

#### 1. Broadband Availability in Rural and Urban Areas of the State

The table below provides percentages of served and unserved households in California using 2020 Census urban/rural designation. It shows that 84.5 percent of rural households have access to broadband at or above 25/3 Mbps speeds, whereas 93.9 percent of households in urban areas have access at or above 25/3 Mbps. The data show that the Digital Divide between rural and urban areas widens as the speeds increase.

Table 10: Percentage of Total Households with Broadband Availability



1,109,588

238,198

1,347,786

8.7%

90.0% Sources: Broadband deployment data collected from Internet Service Providers and validated by the California Public Utilities Commission. Household data is based on the 2020 United States Census.

\*This benchmark measures broadband speeds at 100 Mbps downstream and at any upstream speeds (i.e., no filter was used for upstream speeds, only

>=100\*

91.3%

69.6%

See Attachment A for additional data on broadband availability at the county level.

30.4%

# C. Progress in Meeting Broadband Deployment Goals

The table below provides the percentages of served and unserved households by consortium as of December 31, 2021. Served households receive broadband speeds of at least 25/3 Mbps or above, while unserved households receive speeds less than 25/3 Mbps. Priority unserved households receive speeds less than 10/1 Mbps. The table below shows that the Bay Area and the East Bay Consortium Regions meet the 98 percent goal.

Table 11: Remaining Unserved Households in Each Consortium Region



STATE of CALIFORNIA Fixed Consumer Broadband Deployment

| Maximum Advertised Speeds As of December 31, 2021       |            |                           |         |                           |                |                         |         |  |
|---------------------------------------------------------|------------|---------------------------|---------|---------------------------|----------------|-------------------------|---------|--|
|                                                         |            | Served Households (Speeds |         | Unserved Households       |                | Priority Unserved       |         |  |
|                                                         | All        | are at least 25 Mbps down |         | (Speeds less than 25 Mbps |                | Households (Speeds less |         |  |
| Consortium                                              | Households | AND 3 Mbps up)            |         | down OR 3 Mbps up AND     |                | than 10 Mbps down OR 1  |         |  |
|                                                         | (CA DoF    |                           |         | greater than 10 l         | •              | Mbps up                 | p)      |  |
|                                                         | 1/1/2022)  |                           |         |                           | AND 1 Mbps up) |                         |         |  |
|                                                         |            | Number                    | Percent | Number                    | Percent        | Number                  | Percent |  |
| California                                              | 13,612,650 | 12,706,784                | 93.3 %  | 362,517                   | 2.7 %          | 543,349                 | 4.0 %   |  |
| Bay Area (no consortium: SF, San Mateo and Santa Clara) | 1,312,305  | 1,285,688                 | 98.0 %  | 2,101                     | 0.2 %          | 24,516                  | 1.9 %   |  |
| Pacific Coast Consortium Region                         | 539,387    | 490,001                   | 90.8 %  | 14,784                    | 2.7 %          | 34,602                  | 6.4 %   |  |
| Central Coast Consortium Region                         | 249,638    | 237,107                   | 95.0 %  | 3,641                     | 1.5 %          | 8,890                   | 3.6 %   |  |
| Central Sierra Consortium Region                        | 65,131     | 60,642                    | 93.1 %  | 1,817                     | 2.8 %          | 2,672                   | 4.1 %   |  |
| Connected Capital Area Consortium Region                | 711,718    | 694,070                   | 97.5 %  | 2,917                     | 0.4 %          | 14,731                  | 2.1 %   |  |
| East Bay Consortium Region                              | 1,168,797  | 1,151,709                 | 98.5 %  | 1,091                     | 0.1 %          | 15,997                  | 1.4 %   |  |
| Eastern Sierra Consortium Region <sup>1</sup>           | 58,229     | 28,411                    | 48.8 %  | 16,710                    | 28.7 %         | 13,108                  | 22.5 %  |  |
| Gold Country Consortium Region                          | 277,171    | 264,822                   | 95.5 %  | 5,296                     | 1.9 %          | 7,053                   | 2.5 %   |  |
| Inyo / Mono Consortium Region                           | 13,497     | 12,283                    | 91.0 %  | 151                       | 1.1 %          | 1,063                   | 7.9 %   |  |
| Inland Empire Consortium Region                         | 1,448,422  | 1,287,276                 | 88.9 %  | 53,738                    | 3.7 %          | 107,408                 | 7.4 %   |  |
| Los Angeles County Consortium Region                    | 3,443,284  | 3,097,660                 | 90.0 %  | 183,489                   | 5.3 %          | 162,135                 | 4.7 %   |  |
| North Bay / North Coast Consortium Region               | 379,528    | 370,051                   | 97.5 %  | 1,075                     | 0.3 %          | 8,402                   | 2.2 %   |  |
| Northeast California Consortium Region                  | 224,203    | 195,899                   | 87.4 %  | 11,779                    | 5.3 %          | 16,525                  | 7.4 %   |  |
| Orange County (no consortium)                           | 1,084,168  | 1,006,539                 | 92.8 %  | 20,298                    | 1.9 %          | 57,331                  | 5.3 %   |  |
| Redwood Coast Consortium Region                         | 72,395     | 66,530                    | 91.9 %  | 418                       | 0.6 %          | 5,447                   | 7.5 %   |  |
| San Joaquin Valley Consortium Region                    | 1,297,132  | 1,257,651                 | 97.0 %  | 16,395                    | 1.3 %          | 23,086                  | 1.8 %   |  |
| Southern Border Consortium Region                       | 1,222,628  | 1,177,324                 | 96.3 %  | 15,910                    | 1.3 %          | 29,394                  | 2.4 %   |  |
| Upstate California Consortium Region                    | 45,017     | 23,121                    | 51.4 %  | 10,907                    | 24.2 %         | 10,989                  | 24.4 %  |  |

Sources:

Broadband deployment data collected from Internet Service Providers and validated by the California Public Utilities Commission. Household data are based on the California Department of Finance, January 1, 2022 estimates.

(An enlarged version of Table 10 is available in Attachment A)

# D. Broadband Adoption Levels

The table on the following page provides broadband adoption levels for each county as of December 31, 2021. The subscription data collected from providers at the address level is aggregated to the census block level and from there to the county level for the purposes of displaying adoption of broadband service in the below table. Providers report adoption levels as part of their submission as consumer connections, <sup>25</sup> instead of households.

Pursuant to recent legislation, including Senate Bill (SB) 156, SB 4, SB 28, Assembly Bill (AB) 41, and AB 2752, codified in Pub. Util. Code sections 281 subsection (b)(4), 281.6 and 5895, the CPUC is authorized to collect information from broadband service providers. Specific to video franchise holders, the CPUC is directed to collect data at a more granular level (on the actual locations served by the holder of a state franchise). Given the increasing statewide and national focus on the necessity of more granular data for broadband deployment, adoption, and affordability, the CPUC instituted a more granular data collection from broadband providers in order to identify actual locations served (at the address level).

Map 2 depicts broadband adoption by county at minimum speeds of 25/3 Mbps as of December 31, 2021.



Figure 1: San Jerardo Co-op student flips the switch to celebrate gaining access to high-speed internet with the completion of the San Jerardo Housing Cooperative Line Extension Project. September 7, 2022, Salinas, California.

16

<sup>&</sup>lt;sup>25</sup> Consumer connections include subscriptions to housing units, including unoccupied housing units.

<sup>&</sup>lt;sup>26</sup> Pub. Util. Code, § 5895 (a).

Table 12: Broadband Adoption of at least 25/3 Mbps by County as of December 31, 2021



#### CALIFORNIA

# Public Utilities Commission

# STATE of CALIFORNIA Fixed Broadband Adoption

As of December 31, 2021

| County       | All Households<br>(CA DoF<br>1/1/2022) | Households Offered<br>Broadband Internet<br>Access Service (At least 25<br>Mbps down and 3 Mbps up)<br>Number | Consumer Connections (At least 25 Mbps down and 3 Mbps up)  Number | Broadband Adoption Rate (At least 25 Mbps down and 3 Mbps up)  Percent |  |  |
|--------------|----------------------------------------|---------------------------------------------------------------------------------------------------------------|--------------------------------------------------------------------|------------------------------------------------------------------------|--|--|
| California   | 13,612,650                             | 12,974,186                                                                                                    | 8,892,028                                                          | 68.5%                                                                  |  |  |
| Alameda      | 601,241                                | 581,906                                                                                                       | 395,079                                                            | 67.9%                                                                  |  |  |
| Alpine       | 484                                    | 291                                                                                                           | 202                                                                | 69.4%                                                                  |  |  |
| Amador       | 15,851                                 | 14,572                                                                                                        | 7,636                                                              | 52.4%                                                                  |  |  |
| Butte        | 84,157                                 | 80,498                                                                                                        | 58,774                                                             | 73.0%                                                                  |  |  |
| Calaveras    | 18,900                                 | 17,642                                                                                                        | 14,908                                                             | 84.5%                                                                  |  |  |
| Colusa       | 7,399                                  | 5,984                                                                                                         | 2,685                                                              | 44.9%                                                                  |  |  |
| Contra Costa | 410,737                                | 402,650                                                                                                       | 318,738                                                            | 79.2%                                                                  |  |  |
| Del Norte    | 9,874                                  | 7,504                                                                                                         | 6,654                                                              | 88.7%                                                                  |  |  |
| El Dorado    | 76,415                                 | 70,907                                                                                                        | 53,858                                                             | 76.0%                                                                  |  |  |
| Fresno       | 324,107                                | 307,921                                                                                                       | 193,262                                                            | 62.8%                                                                  |  |  |
| Glenn        | 10,292                                 | 9,206                                                                                                         | 4,623                                                              | 50.2%                                                                  |  |  |
| Humboldt     | 56,574                                 | 54,319                                                                                                        | 34,634                                                             | 63.8%                                                                  |  |  |
| Imperial     | 53,250                                 | 34,531                                                                                                        | 27,864                                                             | 80.7%                                                                  |  |  |
| Inyo         | 8,088                                  | 7,450                                                                                                         | 5,289                                                              | 71.0%                                                                  |  |  |
| Kern         | 285,715                                | 247,625                                                                                                       | 213,158                                                            | 86.1%                                                                  |  |  |
| Kings        | 44,310                                 | 42,507                                                                                                        | 26,988                                                             | 63.5%                                                                  |  |  |
| Lake*        | 27,326                                 | 7,768                                                                                                         | 13,791                                                             | 177.5%                                                                 |  |  |
| Lassen       | 9,907                                  | 8,364                                                                                                         | 2,817                                                              | 33.7%                                                                  |  |  |
| Los Angeles  | 3,443,284                              | 3,077,278                                                                                                     | 1,972,817                                                          | 64.1%                                                                  |  |  |
| Madera       | 45,739                                 | 44,467                                                                                                        | 25,893                                                             | 58.2%                                                                  |  |  |
| Marin        | 104,312                                | 102,826                                                                                                       | 81,623                                                             | 79.4%                                                                  |  |  |
| Mariposa     | 7,496                                  | 6,321                                                                                                         | 692                                                                | 10.9%                                                                  |  |  |
| Mendocino    | 36,166                                 | 32,589                                                                                                        | 14,012                                                             | 43.0%                                                                  |  |  |
| Merced       | 85,597                                 | 80,190                                                                                                        | 57,254                                                             | 71.4%                                                                  |  |  |
| Modoc        | 3,671                                  | 1,152                                                                                                         | 71                                                                 | 6.2%                                                                   |  |  |
| Mono         | 5,409                                  | 4,852                                                                                                         | 4,790                                                              | 98.7%                                                                  |  |  |
| Monterey     | 132,496                                | 123,324                                                                                                       | 84,509                                                             | 68.5%                                                                  |  |  |
| Napa         | 49,719                                 | 48,684                                                                                                        | 36,740                                                             | 75.5%                                                                  |  |  |

Sources: CPUC broadband data collection as of December 2021; household data are based on the California Department of Finance, January 1, 2022 estimates. Broadband Adoption Rate is defined as the percentage of consumer fixed broadband access connections over the total households offered Broadband Internet access service.

<sup>\*</sup> Due to high percentage of vacant, seasonal, recreational, or occasional use consumer connections, the number of consumer connections is greater than the count of households which can result in adoption rates exceeding 100%.



# CALIFORNIA Public Utilities Commission

# STATE of CALIFORNIA Fixed Broadband Adoption

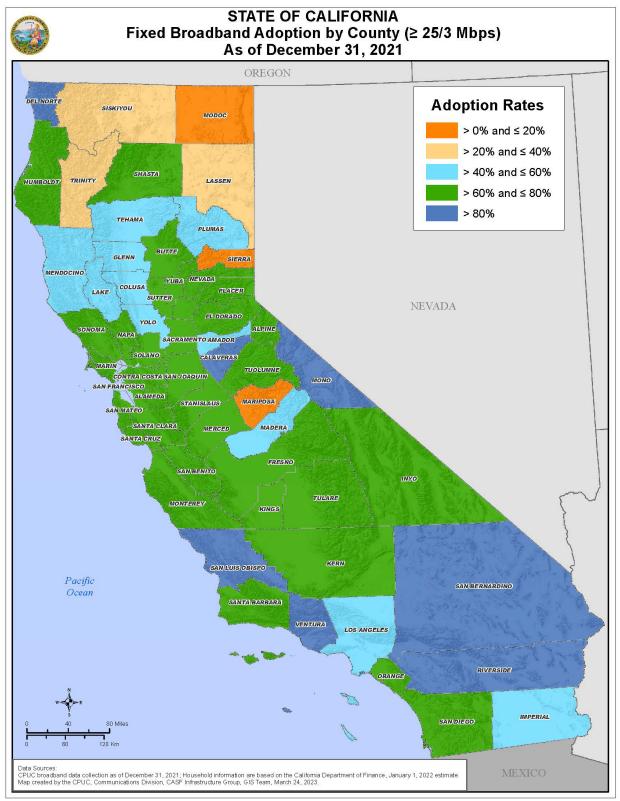
As of December 31, 2021

| County          | All Households<br>(CA DoF<br>1/1/2022) | Households Offered<br>Broadband Internet<br>Access Service (At least 25<br>Mbps down and 3 Mbps up)<br>Number | Consumer Connections (At least 25 Mbps down and 3 Mbps up)  Number | Broadband Adoption Rate (At least 25 Mbps down and 3 Mbps up)  Percent |  |
|-----------------|----------------------------------------|---------------------------------------------------------------------------------------------------------------|--------------------------------------------------------------------|------------------------------------------------------------------------|--|
| Nevada          | 42.383                                 | 40.971                                                                                                        | 28.034                                                             | 68.4%                                                                  |  |
| Orange          | 1,084,168                              | 997,197                                                                                                       | 800,505                                                            | 80.3%                                                                  |  |
| Placer          | 156,556                                | 146,987                                                                                                       | 105,544                                                            | 71.8%                                                                  |  |
| Plumas          | 8,594                                  | 8,234                                                                                                         | 3,724                                                              | 45.2%                                                                  |  |
| Riverside       | 773,390                                | 684,820                                                                                                       | 651,253                                                            | 95.1%                                                                  |  |
| Sacramento      | 572,417                                | 551,496                                                                                                       | 365,196                                                            | 66.2%                                                                  |  |
| San Benito      | 20,403                                 | 18,187                                                                                                        | 13,524                                                             | 74.4%                                                                  |  |
| San Bernardino  | 675,032                                | 587,062                                                                                                       | 510,921                                                            | 87.0%                                                                  |  |
| San Diego       | 1,169,378                              | 1,131,632                                                                                                     | 705,679                                                            | 62.4%                                                                  |  |
| San Francisco   | 378,316                                | 370,700                                                                                                       | 169,811                                                            | 45.8%                                                                  |  |
| San Joaquin     | 247,542                                | 237,683                                                                                                       | 173,362                                                            | 72.9%                                                                  |  |
| San Luis Obispo | 108,846                                | 97,357                                                                                                        | 88,379                                                             | 90.8%                                                                  |  |
| San Mateo       | 272,355                                | 266,382                                                                                                       | 181,030                                                            | 68.0%                                                                  |  |
| Santa Barbara   | 150,114                                | 143,268                                                                                                       | 98,418                                                             | 68.7%                                                                  |  |
| Santa Clara     | 661,634                                | 633,873                                                                                                       | 416,688                                                            | 65.7%                                                                  |  |
| Santa Cruz      | 96,739                                 | 93,611                                                                                                        | 68,481                                                             | 73.2%                                                                  |  |
| Shasta          | 73,392                                 | 60,246                                                                                                        | 40,271                                                             | 66.8%                                                                  |  |
| Sierra          | 1,459                                  | 927                                                                                                           | 180                                                                | 19.4%                                                                  |  |
| Siskiyou        | 19,425                                 | 15,992                                                                                                        | 5,887                                                              | 36.8%                                                                  |  |
| Solano          | 156,819                                | 153,159                                                                                                       | 115,570                                                            | 75.5%                                                                  |  |
| Sonoma          | 189,331                                | 184,329                                                                                                       | 141,633                                                            | 76.8%                                                                  |  |
| Stanislaus      | 177,670                                | 173,295                                                                                                       | 122,705                                                            | 70.8%                                                                  |  |
| Sutter          | 33,301                                 | 32,118                                                                                                        | 22,452                                                             | 69.9%                                                                  |  |
| Tehama          | 25,057                                 | 20,362                                                                                                        | 9,377                                                              | 46.1%                                                                  |  |
| Trinity         | 5,947                                  | 4,770                                                                                                         | 1,215                                                              | 25.5%                                                                  |  |
| Tulare          | 144,678                                | 131,760                                                                                                       | 88,207                                                             | 66.9%                                                                  |  |
| Tuolumne        | 22,761                                 | 21,601                                                                                                        | 14,269                                                             | 66.1%                                                                  |  |
| Ventura         | 280,427                                | 246,102                                                                                                       | 228,737                                                            | 92.9%                                                                  |  |
| Yolo            | 78,308                                 | 74,377                                                                                                        | 44,447                                                             | 59.8%                                                                  |  |
| Yuba            | 27,692                                 | 25,742                                                                                                        | 17,168                                                             | 66.7%                                                                  |  |

Sources: CPUC broadband data collection as of December 2021; household data are based on the California Department of Finance, January 1, 2022 estimates. Broadband Adoption Rate is defined as the percentage of consumer fixed broadband access connections over the total households offered Broadband Internet access service.

<sup>\*</sup> Due to high percentage of vacant, seasonal, recreational, or occasional use consumer connections, the number of consumer connections is greater than the count of households which can result in adoption rates exceeding 100%.

Map 2: Broadband Adoption of at least 25/3 Mbps by County as of December 31, 2021



# **Broadband Infrastructure Grant Account**

As of December 2022, the Infrastructure Account had a total approved budget of \$560 million, not inclusive of the Line Extension Program, to provide grants to eligible applicants to deploy broadband to unserved households.

### A. Infrastructure Grants in 2022

The CPUC made \$14.8 million in payments to 18 projects in 2022.

These projects will provide broadband access to an estimated 13,538 households.

As result of multiple legislative actions that resulted in changes to the Infrastructure Account and Executive Director's letter<sup>27</sup> from December 23, 2021, the CPUC did not have an application cycle nor approve any new infrastructure projects in 2022. The letter postponed the Infrastructure Account application deadline from 2021 through 2022 due to the opportunity to leverage funding from the Federal Communications Commission's (FCC) Rural Digital Opportunity Fund (RDOF.)

The CPUC approved additional funding for Plumas-Sierra Telecommunications' Lake Davis Project in the amount of \$1,658,198 and for a Rural Digital Opportunity Fund (RDOF) "kicker" project with Anza Electrical Cooperative in the amount of \$205,125.

# B. Infrastructure Funds Expended in 2022 and Expected Benefits

The CPUC made approximately \$14.8 million in payments in 2022 for previously approved infrastructure projects. Table 12 lists the payments made for specific projects. The expected benefits of funds expended in 2022 can be expressed as the number of households that will receive broadband access. An estimated 13,538 potential households are expected to receive broadband access from the payments to projects that are listed in the following table. The grantees for these projects will provide service based on agreed-upon pricing plans for a minimum of two years, in addition to waiving installation fees, in accordance with CASF rules.28



Figure 2: Nevada Company Fiber's new fiber optic installation.

<sup>&</sup>lt;sup>27</sup> See <u>casf-letter-elimination-of-rofr-and-postponent-of-the-feb-infastructure-application-deadline.pdf</u>

<sup>&</sup>lt;sup>28</sup> Decision 22-11-023, Attachment 1 at p. A-23.

Table 13: Funds Expended in 2022

|    | Project Name                                | Grantee                                  | County         | Completion<br>Status | Payment<br>Amount |
|----|---------------------------------------------|------------------------------------------|----------------|----------------------|-------------------|
| 1  | Buckeye & Banner Mountain<br>South Project  | Nevada County Fiber                      | Nevada         | Ongoing              | \$99,836          |
| 2  | Bright Fiber Broadband                      | Bright Fiber Network                     | Nevada         | Complete             | \$3,188,262       |
| 3  | Monterey Manor                              | Charter Communications                   | San Bernardino | Complete             | \$561,728         |
| 4  | Desert Shores                               | Frontier California, Inc.                | Imperial       | Complete             | \$183,382         |
| 5  | Elysian Valley-Johnstonville                | Plumas-Sierra Telecom                    | Lassen         | Complete             | \$909,744         |
| 6  | Gigafy Phelan                               | Race Telecom                             | San Bernardino | Complete             | \$1,493,574       |
| 7  | Hoopa Valley Broadband<br>Initiative        | Hunter Communications & Technologies LLC | Humboldt       | Ongoing              | \$4,108,170       |
| 8  | Keddie                                      | Plumas-Sierra Telecom                    | Plumas         | Complete             | \$168,670         |
| 9  | Klamath River Rural Broadband<br>Initiative | Karuk Tribe                              | Humboldt       | Ongoing              | \$1,746,052       |
| 10 | Lake Davis                                  | Plumas-Sierra Telecom                    | Plumas         | Ongoing              | \$99,526          |
| 11 | Lytle Creek                                 | Frontier California, Inc.                | San Bernardino | Complete             | \$567,236         |
| 12 | Light Saber                                 | LCB Communications                       | Santa Clara    | Complete             | \$107,606         |
| 13 | Mohawk Vista                                | Plumas-Sierra Telecom                    | Plumas         | Complete             | \$478,321         |
| 14 | Plumas Eureka-Johnsville                    | Plumas-Sierra Telecom                    | Plumas         | Complete             | \$144,703         |
| 15 | San Jerardo Line Extension                  | Curzio Media                             | Monterey       | Complete             | \$172,548         |
| 16 | Sutter Placer                               | Digital Path                             | Sutter/Placer  | Complete             | \$207,719         |
| 17 | Taft Cluster Project                        | Frontier California, Inc.                | Kern           | Complete             | \$135,616         |
| 18 | Weimar Project                              | Frontier California, Inc.                | Placer         | Complete             | \$479,495         |
|    | Total:                                      |                                          |                |                      | \$14,852,188      |

# C. Total Infrastructure Projects Awarded Since 2008

The CPUC has awarded \$341.8 million to fund 105 broadband infrastructure projects (not including six withdrawn projects totaling \$7,404,819) since the beginning of the program in 2008 through December 31, 2022. The 105 projects include last-mile, hybrid,<sup>29</sup> and middle-mile projects that provide (or will provide) broadband access to 321,692 estimated potential households.

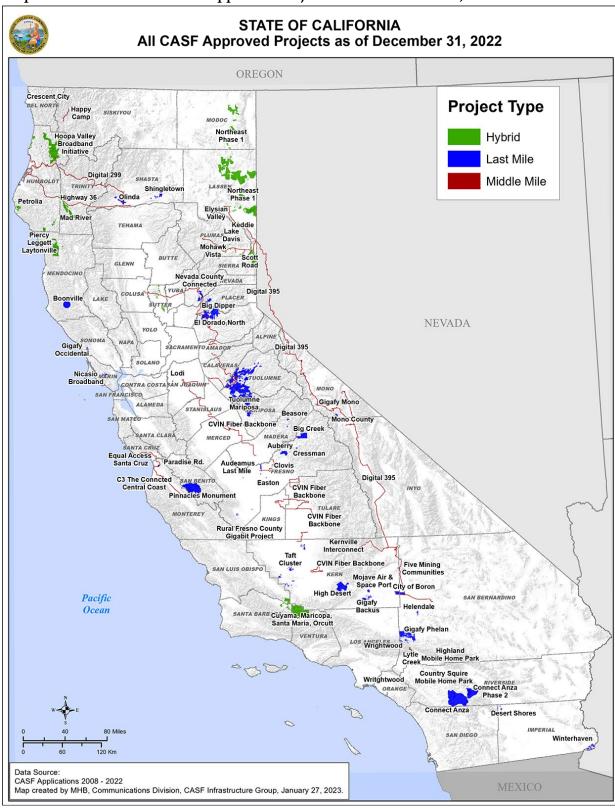
Table 14: Total CASF Infrastructure Projects Awarded 2008 – 2022<sup>30</sup>

|             | Approved<br>Projects | Completed | Ongoing | Amount Awarded | Estimated Potential Households* |
|-------------|----------------------|-----------|---------|----------------|---------------------------------|
| Last-Mile   | 75                   | 53        | 22      | \$159,001,413  | 59,822                          |
| Middle-Mile | 7                    | 6         | 1       | \$53,618,954   | 256,808                         |
| Hybrid      | 23                   | 7         | 16      | \$129,211,838  | 5,062                           |
| Totals:     | 105                  | 66        | 39      | \$341,832,305  | 321,692                         |

<sup>\*</sup>Based on estimated potential households provided in the CPUC resolutions and letters approving projects.

<sup>&</sup>lt;sup>29</sup> Hybrid projects are last-mile projects that include middle-mile infrastructure.

<sup>&</sup>lt;sup>30</sup> Funding for projects withdrawn by grantees is not included.



Map 3: Locations of All CASF Approved Projects as of December 31, 2022

#### 1. Project Subscriptions as of December 31, 2022

The CPUC is required to report the number of formerly unserved households subscribed to

broadband in CASF project areas.<sup>31</sup> The CPUC collects this information through annual data requests to Infrastructure grantees for all last-mile and hybrid projects. Altogether, the provided data indicated that as of December 31, 2022, there were a total of 34,525 subscribers to completed CASF projects. Attachment B provides the household subscriptions (both projected and actual) for each completed last-mile or hybrid project as well as project funding and status.

#### Cost per Household as of December 31, 2022

The CPUC is required to report the cost per household for each Infrastructure project.<sup>32</sup> Attachment B provides the cost per household of



Figure 3: The San Jerardo Housing Cooperative (customer provided equipment)

each project as of December 31, 2022. The table below shows the average cost per household for all approved last-mile, middle-mile, and hybrid projects. The cost per household is calculated by dividing the total amount awarded by the total estimated potential households in the project. However, this amount does not reflect the full cost of connecting a household as the CASF awards did not subsidize 100 percent of project costs prior to the passage of Assembly Bill 1665.

| Iable | 15: Average | Cost Per | Household ( | of CASE | Projects |
|-------|-------------|----------|-------------|---------|----------|
|-------|-------------|----------|-------------|---------|----------|

| Approved Pr | rojects | Total Amount<br>Awarded | Total Estimated Potential Households* | Average Cost<br>per Household |
|-------------|---------|-------------------------|---------------------------------------|-------------------------------|
| Last-Mile   | 75      | \$159,001,413           | 59,822                                | \$2,658                       |
| Middle-Mile | 7       | \$53,618,954            | 256,808                               | \$208                         |
| Hybrid      | 23      | \$129,211,838           | 5,062                                 | \$25,525                      |

<sup>\*</sup> Based on estimated potential households provided in the CPUC resolutions/letters approving projects.

# D. Rural Digital Opportunity Fund

Pub. Util. Code, section 914.7(m) requires the CPUC to provide "...[a]dditional details on efforts to leverage non-California Advanced Services Fund moneys." In 2021, the CPUC published rules for the CASF-RDOF "Kicker" Funding Initiative and the "Nearby" RDOF-Funded Project Initiative processes, in Decision 21-01-003. The Decision also set program rules and solicited applications for CASF funding to supplement up to \$2 billion under the Federal Communications

<sup>&</sup>lt;sup>31</sup> Pub. Util. Code, § 914.7(i).

<sup>&</sup>lt;sup>32</sup> Pub. Util. Code, § 914.7(h).

Commission's Rural Digital Opportunity Fund (RDOF) program. To further deployment of broadband and realize universal service goals, the CPUC created the Kicker funding program, that utilized existing CASF funds to promote universal service goals for broadband.

In December 2022, the CPUC approved a CASF-RDOF Kicker grant in the amount of \$205,125 for the Connect Anza Phase III Project. The approved project will deploy last mile broadband infrastructure to 959 households in Riverside County.

Additional information on the program is displayed graphically on the California RDOF Map (FCC Rural Digital Opportunity Fund – Phase I Results)

at: <a href="https://www.broadbandmap.ca.gov/federalfunding/">https://www.broadbandmap.ca.gov/federalfunding/</a>.

# E. Line Extension Program

The Line Extension Program (LEP) is a program within the Broadband Infrastructure Grant Account that subsidizes the cost of connecting an individual household or property to an existing or proposed facility-based broadband provider.<sup>33</sup> The program was established by AB 1665, which provided a total funding allocation of \$5 million, and was implemented by Decision 19-04-022.

funding for Cruzio Media Inc. to build a line extension project to serve 53 extremely low-income residences (average annual income of \$14,359) and two community buildings at the San Jerardo Farmworkers Cooperative near Salinas (Monterey County). The total award of \$292,548 provides internet access to 250 permanent residents and up to 100 additional seasonal farmworkers. The

In September 2021, the CPUC approved

historic employee-owned housing cooperative, located in a remote agricultural region near Salinas, has faced innumerable



Figure 4: The San Jerardo Housing Cooperative (location of a line extension grant)

infrastructure challenges. In addition to the lack of broadband service, the cooperative cannot rely on safe drinking water. This project was completed in September 2022 and provides crucial connectivity for adult residents, a daycare and community center, and enables approximately 70 school-aged students to stay connected with their classwork and studies.

\_

<sup>&</sup>lt;sup>33</sup> Pub. Util. Code, § 281(f)(6).

## 2022 CALIFORNIA ADVANCED SERVICES FUND ANNUAL REPORT

The following table provides details on the LEP grants awarded as of December 31, 2022.

Table 16: Grants Awarded for Line Extension Projects

|   | Project Name                       | Payment Recipient       | County   | Completion Status  | Payment   |
|---|------------------------------------|-------------------------|----------|--------------------|-----------|
| 1 | Arias Line Extension               | Audeamus, dba Sebastian | Fresno   | Completed Dec 2020 | \$5,230   |
| 2 | San Jerardo Housing<br>Cooperative | Cruzio Media Inc.       | Monterey | Completed Sep 2022 | \$292,548 |
|   | Total:                             |                         |          |                    | \$297,778 |

# Rural and Urban Regional Broadband Consortia Grant Account

The Consortia Account provides grants to eligible consortia to facilitate broadband deployment by assisting CASF infrastructure grant applicants in the project development or grant application

process or assisting broadband deployment projects related to programs created under SB 156 and AB 164.<sup>34</sup> On May 19, 2022, the CPUC adopted Decision 22-05-029, which made programmatic changes to the Consortia Account including allocating \$10.71 million in funding for Fiscal Year 2022-23.<sup>35</sup> The Decision also modified Consortia Account rules, including expansion of allowable consortia activities, increasing the annual maximum funding cap, and clarifying consortia regional boundary requirements.



Figure 5: City of Isleton, Connected Capital Area Broadband Consortium has been working closely with the city, the Delta Protection Commission, and Sacramento and Yolo counties to initiate an infrastructure project.

Since inception, the CPUC has

awarded consortia grants in five solicitations to date - in 2011, 2016, 2019, 2020, and 2021. Further, Map 1 of this report illustrates the distribution of the 17 consortia regions both currently and previously funded by county. Four of the 58 counties have not been represented by a regional consortium. They are San Francisco, San Mateo, Santa Clara, and Orange counties.<sup>36</sup>

The CASF funds grantees for the following consortia activities consistent with Pub. Util. Code section 281:<sup>37</sup>

- Collaborating with the CPUC and other state agencies to engage regional consortia, local
  officials, internet service providers, stakeholders, and consumers regarding priority areas
  and cost-effective strategies to achieve the broadband access goal.
- Identifying potential CASF infrastructure projects or potential broadband deployment

<sup>35</sup> In addition to the \$10.71 million, the Consortia Account was previously authorized \$25 million.

<sup>&</sup>lt;sup>34</sup> Pub. Util. Code, § 281.

<sup>&</sup>lt;sup>36</sup> On June 1, 2022, the Communications Division sent a letter to the CASF Distribution soliciting Consortia grant applications for all regions starting in January 2023. Applications were due on July 15, 2022. Subsequently, the CPUC approved fifteen awards on January 12, 2023, to facilitate the deployment of broadband services by assisting CASF infrastructure grant applicants in the project development or grant application process or assisting broadband deployment projects related to programs created under SB 156 and Assembly Bill (AB) 164.

<sup>&</sup>lt;sup>37</sup> The CPUC approved Decision 18-10-032 adopting revised rules and guidelines for the Consortia Account.

- projects related to new programs created under SB 156 and AB 164, along with other opportunities, where providers can expand and improve their infrastructure and service offerings to achieve the goal of reaching 98 percent broadband deployment in each consortia region.
- Assisting potential CASF infrastructure applicants or potential applicants for broadband deployment projects related to the new programs created under SB 156 and AB 164 in the project development or grant application process.
- Conducting activities that will lead to or that can be reasonably expected to lead to CASF infrastructure projects or broadband deployment projects related to new programs created under SB 156 and AB 164, including but not limited to the following examples of allowable activities:
  - o Supporting project permitting activities.
  - Engaging local government officials and communities to better understand and explain regional broadband needs and solutions and providing technical assistance to such entities.
  - o Conducting an inventory of public assets (e.g., rights-of-ways, publicly owned towers, public utility poles, equipment housing, publicly owned property) and aggregate demand, including speed tests and the identification and updates of priority areas.
- Assisting the CPUC in publicizing requests for wireline testing volunteers in areas, as needed.
- Assisting the CPUC in promoting broadband deployment in California, related to the Federal Funding Account and other programs including Middle-Mile, Broadband Loan Loss Reserve, and Local Agency Technical Assistance created under SB 156 and AB 164.

# A. Consortia Grants Applications Received in 2022

On June 1, 2022, the CPUC released a new solicitation to accept applications representing all regions starting in January 2023. From this solicitation, the CPUC received fifteen applications with approximately \$10,333,173 in total requested funding. Subsequently, the CPUC approved fifteen awards on January 12, 2023, for this round.<sup>38</sup>

The following table provides a list of these fifteen applications. These projects are expected to facilitate broadband deployment by assisting CASF infrastructure applicants in project development or the grant application process or assisting broadband deployment projects related to programs created under SB 156 and AB 164 in the respective consortia regions.

Table 17: Consortia Account, 2022 Cycle Applications Received

| Consortium                                                             | Geographic Area                                                                      |
|------------------------------------------------------------------------|--------------------------------------------------------------------------------------|
| Broadband Consortium of the Pacific Coast                              | San Luis Obispo, Santa Barbara, and Ventura counties                                 |
| Central Coast Broadband Consortium                                     | Monterey, Santa Cruz, and San Benito counties                                        |
| Connected Capital Area Broadband<br>Consortium                         | Sacramento, Sutter, Yolo, and Yuba counties                                          |
| Central Sierra Economic Development<br>District/Broadband Utility Zone | Tuolumne, Calaveras, Amador, Mariposa, and Alpine counties                           |
| Gold Country Broadband Consortium                                      | Sierra, Nevada, Placer, and El Dorado counties                                       |
| Inland Empire Regional Broadband<br>Consortium                         | San Bernardino and Riverside counties                                                |
| Inyo-Mono Broadband Consortium                                         | Inyo and Mono counties                                                               |
| Los Angeles Digital Equity Action League<br>Consortium                 | Los Angeles County.                                                                  |
| North Bay/North Coast Broadband<br>Consortium                          | Mendocino, Marin, Napa, and Sonoma counties                                          |
| Northeastern California Connect Consortium                             | Butte, Lassen, Modoc, Plumas, Shasta, Siskiyou, and<br>Tehama counties               |
| Redwood Coast Connect Broadband<br>Consortium                          | Humboldt, Del Norte, and Trinity counties                                            |
| San Joaquin Valley Regional Broadband<br>Consortium                    | San Joaquin, Stanislaus, Merced, Madera, Fresno, Kings,<br>Tulare, and Kern counties |
| Southern Border Broadband Consortium                                   | San Diego and Imperial counties.                                                     |
| Tahoe Basin Project                                                    | Tahoe Basin area in Placer and El Dorado counties.                                   |
| Upstate California Connect Consortium                                  | Glenn, Colusa, and Lake counties                                                     |

\_

<sup>&</sup>lt;sup>38</sup> Resolution T-17778, issued January 12, 2023.

# B. Consortia Funds Expended in 2022

The CPUC disbursed \$1,019,677 to the consortia in 2022, including \$133,701 to 2016 cycle projects, \$809,872 to 2019 cycle projects, and \$76,104 to 2021 cycle projects. The following table shows the payments in 2022 and total payments, as of December 31, 2022, to the consortia groups approved for funding.

Table 18: Consortia Account, 2016, 2019 & 2021 Cycle Disbursement Summary

|    | Consortium                                       | Payments in<br>CY 2022 | Total Paid as of 12/31/22 |
|----|--------------------------------------------------|------------------------|---------------------------|
| 1  | Broadband Consortium of the Pacific Coast        | \$133,695              | \$623,071                 |
| 2  | Central Coast Broadband Consortium               | \$0                    | \$310,861                 |
| 3  | Central Sierra Connect Consortium                | \$0                    | \$249,000                 |
| 4  | Connected Capital Area Broadband Consortium      | \$149,893              | \$723,800                 |
| 5  | East Bay Broadband Consortium                    | \$0                    | \$262,490                 |
| 6  | Eastern Sierra Connect Consortium                | \$0                    | \$65,513                  |
| 7  | Gold Country Broadband Consortium                | \$55,232               | \$489,232                 |
| 8  | Inland Empire Broadband Consortium               | \$124,224              | \$724,223                 |
| 9  | Inyo-Mono Broadband Consortium                   | \$0                    | \$53,277                  |
| 10 | Los Angeles County Regional Broadband Consortium | \$0                    | \$594,543                 |
| 11 | North Bay/North Coast Broadband Consortium       | \$0                    | \$503,933                 |
| 12 | Northeast California Connect Consortium          | \$0                    | \$317,047                 |
| 13 | Northeastern California Connect Consortium       | \$113,167              | \$113,167                 |
| 14 | Redwood Coast Connect Consortium                 | \$142,498              | \$338,039                 |
| 15 | San Joaquin Valley Regional Broadband Consortium | \$0                    | \$60,330                  |
| 16 | Southern Border Broadband Consortium             | \$123,700              | \$233,070                 |
| 17 | Tahoe Basin Projects                             | \$0                    | \$233,285                 |
| 18 | Upstate California Connect Consortium            | \$101,158              | \$392,590                 |
| 19 | LA Digital Equity Action League Consortium       | \$76,104               | \$76,104                  |
|    | Total:                                           | \$1,019,677            | \$6,363,583               |

### C. Consortia Account Benefits

For 2022, the disbursements to consortia groups were for the following activities:

- Identifying potential CASF infrastructure projects, along with other opportunities, where providers can expand and improve their infrastructure and service offerings to achieve the CASF program goal.
- Providing information and data about broadband availability and demand aggregation to local broadband providers and informing them about the CASF funding opportunity.
- Inventorying regional broadband assets or mapping broadband availability in the area.
- Collaborating with the Commission to engage regional consortia, local officials, ISPs, stakeholders, and consumers regarding priority areas and cost-effective strategies to achieve the broadband access goal.

NEVADA COUNTY FIBER

Figure 6: "Fiber in the Forest", Nevada County Fiber Inc. demonstrates to the Rural County Representatives of California, the Central Data Center and underground & fire safe deployment of 25 underground FTTH connections in one of rural Nevada County's most challenging build areas.

To assess Consortia Account output, staff sent consortia grantees a data request on January 6, 2023, requesting

outcomes of consortia deployment efforts in 2022. The following provides a summary of the responses.

- All 12 active consortia grantees responded detailing their efforts in deployment, as shown in Attachment C.
- 10 of the 12 consortia receiving Consortia grants reported that they worked on potential CASF broadband deployment projects in 2022.

#### 1. Consortia Account Performance Metrics

The following table summarizes Consortia Account broadband deployment performance metrics by consortia group, <sup>39</sup> including the number of CASF line extension applications submitted, the number of CASF infrastructure applications submitted, <sup>40</sup> and priority areas identified in 2022. In 2022, consortia grantees continued to facilitate the deployment of broadband services by identifying priority areas and assisting potential CASF broadband deployment projects.

<sup>&</sup>lt;sup>39</sup> Based on performance metrics reported by Consortia grantees.

<sup>&</sup>lt;sup>40</sup> No CASF infrastructure applications were submitted by consortia groups due to the CASF Infrastructure Account not having an application cycle open in 2022.

Table 19: Consortia Account Performance Metrics – CASF Line Extension and Infrastructure Applications Assisted 41

|                                                           | CASF Lin                                                                                                                                         | ne Ex        | tension and                 | Infrastruct      | ure A          | pplica                                                         | ations           | Assi                        | sted                                                                             |       |                                                |                  |       |                                                 |                              |         |                                              |                                               |
|-----------------------------------------------------------|--------------------------------------------------------------------------------------------------------------------------------------------------|--------------|-----------------------------|------------------|----------------|----------------------------------------------------------------|------------------|-----------------------------|----------------------------------------------------------------------------------|-------|------------------------------------------------|------------------|-------|-------------------------------------------------|------------------------------|---------|----------------------------------------------|-----------------------------------------------|
| Consortia / Project Name                                  | Counties Represented                                                                                                                             | # of Funding | Approved<br>Grant<br>Amount | Per Year<br>Cost | A <sub>I</sub> | CASF<br>Extension<br>oplication<br>sisted a<br>bmitted<br>date | on<br>ons<br>ind | Inf<br>A <sub>I</sub><br>As | # of CASF<br>Infrastructure<br>Applications<br>Assisted and<br>Submitted to date |       | Infrastructure<br>Applications<br>Assisted and |                  |       | ure CASF Broadb<br>ons Deploymen<br>nd Projects |                              |         | # of Inventory of Public<br>Assets Conducted | # of Wireline Testing<br>Volunteers Recruited |
|                                                           |                                                                                                                                                  | g Years      |                             |                  | 2022           | Prior to<br>2022                                               | Total            | 2022                        | Prior to 2022                                                                    | Total | 2022                                           | Prior to<br>2022 | Total | # of Project Permitting<br>Activities Supported | ntory of Public<br>Conducted | Testing |                                              |                                               |
| Broadband Consortium of the Pacific Coast                 | San Luis Obispo, Santa<br>Barbara, and Ventura                                                                                                   | 3            | \$450,000                   | \$150,000        | 0              | 0                                                              | 0                | 0                           | 7                                                                                | 7     | 27                                             | 1                | 28    | 1                                               | 3                            | 0       |                                              |                                               |
| Central Coast Broadband<br>Consortium                     | Monterey, Santa Cruz, and San Benito                                                                                                             | 3            | \$450,000                   | \$150,000        | 0              | 1                                                              | 1                | 0                           | 1                                                                                | 1     | 1                                              | 1                | 2     | 5                                               | 0                            | 0       |                                              |                                               |
| Connected Capital Area<br>Broadband Consortium            | Sacramento, Sutter, Yolo, and Yuba                                                                                                               | 3            | \$438,560                   | \$146,187        | 0              | 0                                                              | 0                | 0                           | 4                                                                                | 4     | 20                                             | 30               | 50    | 2                                               |                              |         |                                              |                                               |
| Gold County Broadband<br>Consortium                       | Sierra, Nevada, Placer,<br>and El Dorado                                                                                                         | 3            | \$423,010                   | \$141,003        | 1              | 0                                                              | 1                | 0                           | 5                                                                                | 5     | 14                                             | 15               | 29    | 3                                               | 1                            | 0       |                                              |                                               |
| Inland Empire Regional<br>Broadband Consortium            | Riverside and San<br>Bernardino                                                                                                                  | 3            | \$450,000                   | \$150,000        | 0              | 0                                                              | 0                | 0                           | 7                                                                                | 7     | 5                                              | 12               | 17    | 3                                               | 1                            | 0       |                                              |                                               |
| Los Angeles Digital<br>Equity Action League<br>Consortium | San Fernando<br>Valley/Santa Clarita,<br>Antelope Valley, San<br>Gabriel Valley, South<br>Bay/Gateway Cities, and<br>Central/West Los<br>Angeles | 2            | \$300,000                   | \$150,000        | 0              | 0                                                              | 0                | 0                           | 0                                                                                | 0     | 4                                              | 3                | 7     | 0                                               | 0                            | 0       |                                              |                                               |
| North Bay/North Coast<br>Broadband Consortium             | Marin, Mendocino, Napa, and Sonoma                                                                                                               | 3            | \$450,000                   | \$150,000        | 0              | 0                                                              | 0                | 0                           | 3                                                                                | 3     | 60                                             | 30               | 90    | 0                                               | 1                            | 0       |                                              |                                               |
| Northeastern California<br>Connect Consortium             | Butte, Lassen, Modoc,<br>Shasta, Siskiyou, Plumas,<br>and Tehama                                                                                 | 3            | \$355,387                   | \$118,462        | 0              | 0                                                              | 0                | 0                           | 10                                                                               | 10    | 8                                              | 10               | 18    | 6                                               | 0                            | 0       |                                              |                                               |

<sup>&</sup>lt;sup>41</sup> Based on performance metrics reported by Consortia grantees. San Joaquin Valley Regional Broadband Consortium did not report on the Consortia Account performance metrics data request.

#### 2022 CALIFORNIA ADVANCED SERVICES FUND ANNUAL REPORT

|                                               | CASF Line Extension and Infrastructure Applications Assisted |                                                                                                                                                                                                                                                                                                                                                                                                                                                                                                                                                                                                                                                                                                                                                                                                                                                                                                                                                                                                                                                                                                                                                                                                                                                                                                                                                                                                                                                                                                                                                                                                                                                                                                                                                                                                                                                                                                                                                                                                                                                                                                                                |           |           |   |                  |       |        |                                                                                   |       |                               |                              |                               |            |                              |                         |
|-----------------------------------------------|--------------------------------------------------------------|--------------------------------------------------------------------------------------------------------------------------------------------------------------------------------------------------------------------------------------------------------------------------------------------------------------------------------------------------------------------------------------------------------------------------------------------------------------------------------------------------------------------------------------------------------------------------------------------------------------------------------------------------------------------------------------------------------------------------------------------------------------------------------------------------------------------------------------------------------------------------------------------------------------------------------------------------------------------------------------------------------------------------------------------------------------------------------------------------------------------------------------------------------------------------------------------------------------------------------------------------------------------------------------------------------------------------------------------------------------------------------------------------------------------------------------------------------------------------------------------------------------------------------------------------------------------------------------------------------------------------------------------------------------------------------------------------------------------------------------------------------------------------------------------------------------------------------------------------------------------------------------------------------------------------------------------------------------------------------------------------------------------------------------------------------------------------------------------------------------------------------|-----------|-----------|---|------------------|-------|--------|-----------------------------------------------------------------------------------|-------|-------------------------------|------------------------------|-------------------------------|------------|------------------------------|-------------------------|
| Consortia / Project Name                      | Counties Represented                                         | Approved Grant Cost Extension Applications Assisted and Submitted to date  Approved Grant Cost Extension Applications Assisted and Submitted to date  Approved Grant Cost Extension Applications Applications Assisted and Submitted to date  # of CASF # of Potential CASF Broadband Projects  # of Potential CASF Broadband Projects  # of Potential CASF Broadband Deployment Projects  # of Potential CASF Broadband Deployment Projects  # of Potential CASF Broadband Deployment Projects  # of CASF Broadband Deployment Projects  # of CASF Broadband Deployment Projects  # of Potential CASF Broadband Deployment Projects  # of Potential CASF Broadband Projects  # of Potential CASF Bro |           |           |   | # Amount         |       | of Fun | Extension Infrastructure Applications Assisted and Submitted to Submitted to date |       | of Project I<br>Activities Su | # of Inventory<br>Assets Con | # of Wireline<br>Volunteers R |            |                              |                         |
|                                               |                                                              | g Years                                                                                                                                                                                                                                                                                                                                                                                                                                                                                                                                                                                                                                                                                                                                                                                                                                                                                                                                                                                                                                                                                                                                                                                                                                                                                                                                                                                                                                                                                                                                                                                                                                                                                                                                                                                                                                                                                                                                                                                                                                                                                                                        |           | 2022      |   | Prior to<br>2022 | Total | 2022   | Prior to<br>2022                                                                  | Total | 2022                          | Prior to<br>2022             | Total                         | Permitting | ntory of Public<br>Conducted | ne Testing<br>Recruited |
| Redwood Coast Connect<br>Broadband Consortium | Del Norte, Humboldt, and Trinity                             | 3                                                                                                                                                                                                                                                                                                                                                                                                                                                                                                                                                                                                                                                                                                                                                                                                                                                                                                                                                                                                                                                                                                                                                                                                                                                                                                                                                                                                                                                                                                                                                                                                                                                                                                                                                                                                                                                                                                                                                                                                                                                                                                                              | \$416,025 | \$138,675 | 0 | 0                | 0     | 0      | 10                                                                                | 10    | 8                             | 10                           | 18                            | 10         | 322                          | 0                       |
| Southern Border<br>Broadband Consortium       | San Diego and Imperial                                       | 3                                                                                                                                                                                                                                                                                                                                                                                                                                                                                                                                                                                                                                                                                                                                                                                                                                                                                                                                                                                                                                                                                                                                                                                                                                                                                                                                                                                                                                                                                                                                                                                                                                                                                                                                                                                                                                                                                                                                                                                                                                                                                                                              | \$450,000 | \$150,000 | 0 | 0                | 0     | 0      | 0                                                                                 | 0     | 1                             | 4                            | 5                             | 0          | 1                            | 0                       |
| Tahoe Basin Project                           | Tahoe Basin area in El<br>Dorado and Placer                  | 2                                                                                                                                                                                                                                                                                                                                                                                                                                                                                                                                                                                                                                                                                                                                                                                                                                                                                                                                                                                                                                                                                                                                                                                                                                                                                                                                                                                                                                                                                                                                                                                                                                                                                                                                                                                                                                                                                                                                                                                                                                                                                                                              | \$237,555 | \$118,778 | 0 | 0                | 0     | 0      | 2                                                                                 | 2     | 2                             | 3                            | 5                             | 0          | 4                            | 0                       |
| Upstate California<br>Connect Consortium      | Glenn, Colusa, and Lake                                      | 3                                                                                                                                                                                                                                                                                                                                                                                                                                                                                                                                                                                                                                                                                                                                                                                                                                                                                                                                                                                                                                                                                                                                                                                                                                                                                                                                                                                                                                                                                                                                                                                                                                                                                                                                                                                                                                                                                                                                                                                                                                                                                                                              | \$318,530 | \$106,177 | 0 | 0                | 0     | 0      | 4                                                                                 | 4     | 2                             | 4                            | 6                             | 2          | 0                            | 0                       |

# D. Total Consortia Grants Awarded Since Inception

As of December 31, 2022, the Consortia Account has awarded approximately \$18.7 million since the beginning of the program. 42 It includes all grants awarded in the prior cycles (2011, 2016, 2019, 2020, and 2021). In addition, the CPUC hosted regional consortia learning community summits and CASF public workshops. The Consortia Account reimbursed consortia members \$74,683 for participating in these summits and workshops as of December 31, 2022. 43

See Attachment D for a list of all grants awarded to consortia in the five cycles. The table below lists the active consortia grants as of December 31, 2022.

Table 20: List of Active Consortia Grants as of December 2022

|    | Consortium                                             | Counties                                                                               | Active Grant(s)  |
|----|--------------------------------------------------------|----------------------------------------------------------------------------------------|------------------|
| 1  | Broadband Consortium of the Pacific<br>Coast           | San Luis Obispo, Santa Barbara,<br>Ventura                                             | 2019 Cycle Grant |
| 2  | Central Coast Broadband Consortium                     | Monterey, Santa Cruz, San Benito                                                       | 2019 Cycle Grant |
| 3  | Connected Capital Area Broadband<br>Consortium         | Sacramento, Sutter, Yolo, Yuba                                                         | 2019 Cycle Grant |
| 4  | Gold Country Broadband<br>Consortium                   | Sierra, Nevada, Placer, El<br>Dorado, Eastern Alpine                                   | 2019 Cycle Grant |
| 5  | Inland Empire Regional Broadband<br>Consortium         | San Bernardino, Riverside                                                              | 2019 Cycle Grant |
| 6  | Los Angeles Digital Equity Action League<br>Consortium | Los Angeles                                                                            | 2021 Cycle Grant |
| 7  | North Bay/North Coast Broadband<br>Consortium          | Mendocino, Marin, Napa, Sonoma                                                         | 2019 Cycle Grant |
| 8  | Northeast California Connect<br>Consortium             | Butte, Lassen, Modoc, Plumas,<br>Shasta, Siskiyou, Tehama                              | 2019 Cycle Grant |
| 9  | Redwood Coast Connect Broadband<br>Consortium          | Humboldt, Del Norte, Trinity                                                           | 2019 Cycle Grant |
| 10 | San Joaquin Valley RegionalBroadband<br>Consortium     | San Joaquin, Stanislaus, Merced,<br>Madera, Fresno, Tulare, Kings,<br>and Western Kern | 2020 Cycle Grant |
| 11 | Southern Border Broadband<br>Consortium                | San Diego, Imperial                                                                    | 2020 Cycle Grant |
| 12 | Tahoe Basin Project                                    | Lake Tahoe Basin Area                                                                  | 2020 Cycle Grant |
| 13 | Upstate California Connect<br>Consortium               | Glenn, Colusa, Lake                                                                    | 2019 Cycle Grant |

<sup>&</sup>lt;sup>42</sup> The \$17.01 million includes approved Consortia awards as of December 31, 2022. The \$17.01 million does not include \$10.33 million new Consortia awards approved under Resolution T-17778 in January 2023. In addition, the \$17.01 million does not include incurred and future state operations.

<sup>&</sup>lt;sup>43</sup> No additional workshop travel reimbursement in 2022. Due to the COVID-19 pandemic, in-person travel to attend the CASF workshop is not required.

# **Broadband Adoption Account**

Eligible applicants for the Adoption Account are local governments, senior centers, schools, public libraries, nonprofit organizations (inclusive of public housing nonprofit organizations), and community-based organizations with programs to increase publicly available or after-school broadband access and digital inclusion, such as digital literacy training programs.

The Adoption Account approved 74 projects in 2022 awarding approximately \$5.9 million in total grant funding.

The Adoption Account provides funding for two types of projects:

- **Digital Inclusion**: Projects providing digital literacy training and public education to communities with limited broadband adoption including low-income communities, senior communities, and communities facing socioeconomic barriers to broadband adoption.
- Broadband Access: Projects providing free broadband access in community training
  rooms or other public space, such as local government centers, senior centers, schools,
  public libraries, non-profit organizations, and community-based organizations, as well as
  funding community outreach, such as analysis, comparison of Internet plans and call centers
  that will increase broadband access and adoption.

In Decision 22-05-029 (issued May 24, 2022), the CPUC allocated approximately \$20 million to the Adoption Account for FY 22-23 to provide grants for digital inclusion and broadband access projects. 44



Figure 7: "Many students that have taken the DLW (Digital Literacy Workshop) were hesitant to even touch a computer because they were scared, they would do something wrong or break it... they have gained the confidence and knowledge of basic computer usage and are experts with logging onto Zoom now."

--San Jose Public Library Family Learning Center Coordinator

<sup>&</sup>lt;sup>44</sup> Prior to the passage of SB 156 in 2021, the Adoption Account was authorized \$20 million by the Legislature to provide grants for digital inclusion and broadband access projects. Funding was fully committed at the end of the January 1, 2021, application cycle. There were no application cycles in July 2021 or January 2022.

### A. Adoption Grants Awarded in 2022

The Adoption Account had one application window in July 2022. The CPUC approved 74 projects via ministerial review totaling \$5,922,406 in grants.<sup>45</sup> Remaining applications from the July 2022 cycle will be considered in 2023. The following table provides a summary of the approved projects.

Table 21: Summary of Approved Projects in 2022

|          | Digital Literacy | <b>Broadband Access</b> | Call Center | Total Approved |
|----------|------------------|-------------------------|-------------|----------------|
| Projects | 69               | 4                       | 1           |                |
| Funding  | \$5,568,974      | \$302,182               | \$51,250    | \$5,922,406    |

Attachment E lists the projects approved in 2022 and projects approved since the account inception in 2018. It provides details including project name, grantee, project location, grant amount, payments made, and completion date (if applicable). The following table specifies grants by county.

Table 22: Grants by County in 2022

| County         | Grant<br>Amount |  |  |
|----------------|-----------------|--|--|
| Alameda        | \$566,754       |  |  |
| Contra Costa   | \$93,236        |  |  |
| Del Norte      | \$143,100       |  |  |
| Fresno         | \$382,020       |  |  |
| Glenn          | \$143,100       |  |  |
| Humboldt       | \$143,100       |  |  |
| Imperial       | \$143,100       |  |  |
| Lake           | \$143,100       |  |  |
| Los Angeles    | \$99,502        |  |  |
| Marin          | \$338,165       |  |  |
| San Bernardino | \$2,247,140     |  |  |
| San Diego      | \$228,760       |  |  |
| San Francisco  | \$99,653        |  |  |
| Santa Clara    | \$567,819       |  |  |
| Siskiyou       | \$143,100       |  |  |
| Stanislaus     | \$69,557        |  |  |
| Tehama         | \$143,100       |  |  |
| Trinity        | \$143,100       |  |  |
| Yolo           | \$85,000        |  |  |
| Total:         | \$5,922,406     |  |  |





<sup>&</sup>lt;sup>45</sup> 75 projects were approved through ministerial review with award letters issued on September 23, 2022. One awardee chose not to accept the award.

## B. Adoption Account Funds Allocated and Expended in 2022

The CPUC continued to reimburse for previously approved Adoption Account projects. The following table shows that the CPUC expended \$2,112,746 in funding across 22 counties in 2022.

### Table 23: Funds Expended by County in 2022

| County         | Payments    |  |  |
|----------------|-------------|--|--|
| Alameda        | \$212,628   |  |  |
| Contra Costa   | \$136,094   |  |  |
| Fresno         | \$27,136    |  |  |
| Kern           | \$23,560    |  |  |
| Los Angeles    | \$380,596   |  |  |
| Madera         | \$55,019    |  |  |
| Marin          | \$2,499     |  |  |
| Merced         | \$30,584    |  |  |
| Multiple       | \$370,101   |  |  |
| Nevada         | \$20,630    |  |  |
| Orange         | \$8,029     |  |  |
| Riverside      | \$32,416    |  |  |
| San Bernardino | \$423,400   |  |  |
| San Diego      | \$9,680     |  |  |
| San Francisco  | \$48,336    |  |  |
| San Joaquin    | \$39,521    |  |  |
| San Mateo      | \$4,251     |  |  |
| Santa Clara    | \$204,872   |  |  |
| Santa Cruz     | \$1,949     |  |  |
| Sonoma         | \$10,512    |  |  |
| Stanislaus     | \$28,168    |  |  |
| Tulare         | \$42,764    |  |  |
| Total:         | \$2,112,746 |  |  |



Figure 9: Adoption Account City of South San Francisco Digital Literacy Project

### **C. Adoption Account Benefits**

The Adoption Account benefits can be expressed as the number of people receiving training through the digital literacy projects and the number of people provided broadband access through the broadband access projects. Staff sent grantees data requests to identify the number of people who have benefited from projects.<sup>46</sup> A summary of the data collected is provided below. These numbers will continue to increase as most of the projects are still in progress.

- 1. **Digital Literacy:** 22,050 people completed eight hours or more of digital literacy training and 13,004 new broadband subscriptions from the 243 in progress or completed projects awarded as of December 31, 2022.
- **2. Broadband Access:** 110,447 people were provided broadband access and 9,173 new broadband subscriptions from the 33 in progress or completed projects awarded as of December 31, 2022.
- **3. Broadband Call Center:** 14,608 new broadband subscriptions resulted from six in progress or completed projects awarded as of December 31, 2022.

Grantees were also asked how their funded projects helped participants increase employment prospects, connect to others, access the Internet securely, access educational resources, and helped participants access health and government services. Of the 48 grantees who responded, 95.8 percent of the grantees stated that their projects helped participants access the Internet securely and 93.8 percent of the grantees stated that their projects helped participants access educational resources, and helped participants connect to others. Smaller percentages of grantees responded affirmatively to questions on if participants were assisted in helping participants access government and health services (79.2 percent and 72.9 percent, respectively). Increasing participants' employment prospects received the lowest number of affirmative responses from grantees, at 66.7 percent of grantees responding affirmatively.

37

<sup>&</sup>lt;sup>46</sup> Staff sent out requests to 66 grantees with ongoing projects approved before 2022 and received responses from 50 grantees. Staff acquired project information for 15 grantees who did not respond by referring to recently provided reports. There is no participation information from one grantee (follow-up emails were not responded to). Grantees are not obligated to report.

### D. Total Adoption Account Projects Awarded

Since inception, the CPUC has approved a total of 243 Adoption Account Digital Literacy projects, 32 Adoption Account Broadband Access projects, and 6 Call Center projects throughout California. Of the Digital Literacy projects approved, 13 are completed and 230 are in progress. Of the 32 Broadband Access projects approved, 16 are completed and 16 are in progress. Of the six Call Center projects approved, two are completed and four are in progress.

Table 24: CASF Adoption Account Grants Summary (As of 12/31/2022)

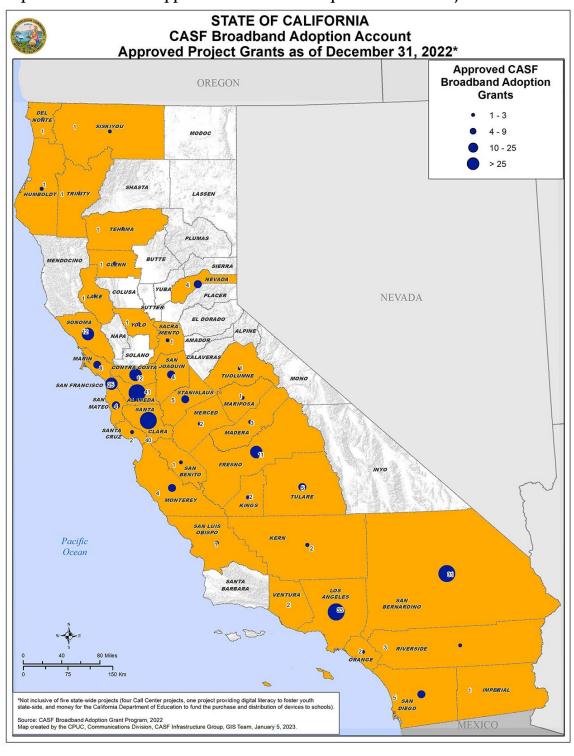
| Calendar<br>Year   | Grant Type                | Projects<br>Submitted | Funding<br>Requested | Projects<br>Awarded <sup>47</sup> | Total<br>Awarded <sup>48</sup> | Payments    |
|--------------------|---------------------------|-----------------------|----------------------|-----------------------------------|--------------------------------|-------------|
| Pre-2022           | Digital Literacy          | 263                   | \$17,199,407         | 174                               | \$7,179,519                    | \$1,134,670 |
|                    | Broadband Access          | 40                    | \$4,556,136          | 28                                | \$1,068,934                    | \$338,450   |
|                    | Call Center               | 6                     | \$5,090,889          | 5                                 | \$3,421,193                    | \$1,273,665 |
| 2022               | Digital Literacy          | 89                    | \$16,252,987         | 69                                | \$5,568,974                    | \$1,491,116 |
|                    | Broadband Access          | 5                     | \$517,264            | 4                                 | \$302,182                      | \$219,113   |
|                    | Call Center <sup>49</sup> | 6                     | \$5,201,643          | 1                                 | \$51,250                       | \$402,517   |
| Totals             | Digital Literacy          | 352                   | \$33,452,394         | 243                               | \$12,748,494                   | \$2,625,786 |
|                    | Broadband Access          | 45                    | \$5,073,400          | 32                                | \$1,371,116                    | \$557,564   |
|                    | Call Center               | 12                    | \$10,292,532         | 6                                 | \$3,472,443                    | \$1,676,181 |
|                    | Totals                    | 409                   | \$48,818,326         | 281                               | \$17,592,053                   | \$4,859,531 |
| Outside<br>Funding | CDE Funding <sup>50</sup> |                       |                      |                                   | \$5,000,000                    | \$5,000,000 |
|                    | Funding Totals:           |                       |                      |                                   | \$22,592,053                   | \$9,859,531 |

<sup>&</sup>lt;sup>47</sup> Not inclusive of projects that were rescinded.

<sup>&</sup>lt;sup>48</sup> Not inclusive of projects that were rescinded.

<sup>&</sup>lt;sup>49</sup> Five submitted projects are pending approval.

<sup>&</sup>lt;sup>50</sup> For the distribution of computing devices in schools and school districts in the response to the COVID-19 pandemic (Resolution T-17697, issued May 12, 2020).



Map 4: Location of All Approved Broadband Adoption Account Projects<sup>51</sup>

<sup>&</sup>lt;sup>51</sup> Not inclusive of Broadband Adoption projects serving multiple counties.

# **Broadband Public Housing Account**

The Broadband Public Housing Account (Public Housing Account) provides grants and loans to build broadband networks offering free broadband service for residents of low-income communities. The current Public Housing Account rules were implemented by Senate Bill (SB) 156. SB 156 revised Public Housing Account grant eligibility requirements to provide grants for broadband connectivity to low-income communities including but not limited to, publicly supported housing developments, farmworker housing, and other housing developments or mobile home parks with low-income residents, as determined by the CPUC.

Prior to SB 156, from program inception in 2015 through December 2020, the Public Housing Account provided grants for broadband connectivity and adoption in publicly supported housing communities (PSCs). During this period, eligible applicants were limited to PSCs that are wholly owned by a public housing agency or an incorporated non-profit organization (501(c)(3)s that have received public funding to subsidize housing construction or maintenance costs of housing occupied by residents whose annual income qualifies as "low" or "very low" according to federal poverty guidelines. The funds issued from 2015-2020 were allocated into two portions.

- Infrastructure Projects: \$20 million in grant funding to finance infrastructure projects connecting PSCs with Internet.
- Adoption Projects: \$5 million in grant funding to finance broadband adoption projects for residents in PSCs.

With the passage of SB 156, the CPUC issued Decision 22-05-029 on May 19, 2022, to implement the changes to the Public Housing Account and programmatic changes for publicly supported housing developments including farmworker housing and allocated \$15 million funding for Fiscal Year 2022-23. Broadband adoption projects in public housing are no longer funded through the Public Housing Account but can instead be funded through the CASF Broadband Adoption Account.

The following sections detail the Public Housing Account grants awarded and funds expended in 2022 and detail the first round of grants awarded under the new Decision rules.

### A. Public Housing Grants Awarded in 2022

The CPUC held its first application cycle for the Public Housing Account post-SB 156 in July 2022. The Public Housing Account received 19 applications. The table below highlights the 19 applications approved in 2022 under the new rules.

Table 25: Public Housing 2022 Application Cycle

|                             | In             | 2022          | Since 2008     |               |  |
|-----------------------------|----------------|---------------|----------------|---------------|--|
| CASF Public Housing Account | Total Projects | Total Awarded | Total Projects | Total Awarded |  |
|                             | 19             | \$1,398,593   | 469            | \$15,339,219  |  |

Attachment F1 and F2 list all projects approved since the Public Housing Account's inception in 2015. These attachments provide project details including project name, grantee, project location, grant amount, payments made, and completion date or projected completion date.

### B. Public Housing Account Funds Expended in 2022

The CPUC continued to reimburse for previously approved Public Housing Account projects. The table below shows that the CPUC expended approximately \$165,220 in funding across four counties in 2022. All payments made in 2022 were to previously funded projects.

Table 26: Fund Expended by County in 2022

| County        | Payments  |
|---------------|-----------|
| Alameda       | \$82,154  |
| Fresno        | \$21,600  |
| Los Angeles   | \$6,000   |
| San Francisco | \$54,865  |
| Total         | \$165,220 |

# C. Public Housing Account Benefits

#### 1. Infrastructure Projects

Under rules prior to SB 156, the 307 completed infrastructure projects (out of 322 awarded) provide free broadband connectivity to 20,443 public housing units, at an average cost of \$422 per housing unit.<sup>52</sup>



Figure 10: Students at Union Towers, a Housing Authority of the City of Los Angeles.

<sup>&</sup>lt;sup>52</sup> Grantees may charge up to \$20 per month for broadband service (Decision 20-08-005, Section 1.11, Proposed Pricing). No grantees are known to charge residents for the service.

Completed projects are expected to provide residents Internet service speeds of at least 6 Mbps downstream and 1.5 Mbps upstream.

Under the new SB 156 rules, all projects will provide free broadband connectivity and provide residents with Internet service speeds at an increased rate of 25 Mbps downstream and 3 Mbps upstream.

The Public Housing Account subsidizes project costs for inside wiring installation and equipment required for inside network (both wired and wireless) construction; maintenance or operational costs such as the ongoing cost of an ISP circuit are not subsidized.

The CPUC requires grantees to maintain the installed networks for a five-year period after project completion and to report network performance information.<sup>53</sup> Further, the CPUC requires grantees to submit quarterly post-completion network services performance reports for five years that provide the percentage of uptime,<sup>54</sup> the number of unique log-ons by individuals,<sup>55</sup> and the amount of data used.<sup>56</sup>

#### 2. Adoption Projects

The table below summarizes previously funded Public Housing Account Adoption Project participation and costs. The 115 completed adoption projects (out of 128 awarded) provided digital literacy training to 5,435 public housing residents (the total resident population for all completed project locations is 23,047). The total average cost is \$6,999 per resident trained. Grantees are required to provide project outcomes including the number of residents trained and the number of residents trained who subscribe to broadband. Of those who completed the digital literacy training, 93 percent subscribe to broadband.

Table 27: Summary of Project Participation and Costs

| Projects<br>Completed | Total<br>Awarded | Total<br>Payments | Total<br>Residents | Residents<br>Trained | Percent of<br>Total<br>Residents<br>Trained | Percent<br>Trained that<br>Subscribe to<br>Broadband | Average<br>Cost per<br>Resident<br>Trained |
|-----------------------|------------------|-------------------|--------------------|----------------------|---------------------------------------------|------------------------------------------------------|--------------------------------------------|
| 115                   | \$3,797,234      | \$3,158,708       | 23,047             | 5,454                | 24%                                         | 86%                                                  | \$579                                      |

See Attachment K for completed projects costs and participation as of December 31, 2022.

<sup>&</sup>lt;sup>53</sup> Decision 20-08-005, Section IX, 'Project Status and Reporting.', Decision 22-05-029, Section VIII, Project Status and Reporting.',

<sup>&</sup>lt;sup>54</sup> The time or percentage the network services are up and operational.

<sup>&</sup>lt;sup>55</sup> The number of individual devices that have logged-in and accessed the network in a month to use the Internet.

<sup>&</sup>lt;sup>56</sup> Data usage occurs whenever an individual stream, download, upload, use apps, or open browsers.

**STATE OF CALIFORNIA CASF Public Housing Grants** Approved Projects as of December 31, 2022 Approved CASF OREGON **Public Housing Grants** морос 9 - 25 25 - 46 46 - 64 SHASTA •1 TRINITY LASSEN TEHAMA PLUMAS BUTTE MENDOCINO • 1 SUTTER 1 NEVADA EL DORADO 13 16 SACRAMENTO AMADOR CÁLAVERAS 14 MARIN MONO SAN FRANCISCO 46 3 MARIPOSA 1 SAN MATEOT SANTA CLARA 45 MADERA FRESNO SAN BENITO INYO TULARE 🐬 MONTEREY 31 Pacific SAN LUIS OBISPO Ocean SAN BERNARDINO 40 SANTA BARBARA VENTURA LOS ANGELES 39 5 RIVERSIDE ORANGE 1 80 Miles 120 Km Source: CASF Public Housing Adoption and Infrastruture Grant Programs.

Map created by the CPUC, Communications Division, CASF Infrastructure Group, GIS Team, January 8, 2023.

Map 5: Location of All Approved Public Housing Account Projects

### D. Total Public Housing Account Projects Awarded

Since 2015, the CPUC has approved a total of 341 Public Housing Account infrastructure projects and 128 Public Housing Account adoption projects throughout California. Of the 341 infrastructure projects approved, 322 were approved in the cycles between 2015 and 2022. Of the 322 infrastructure projects approved, 307 are completed and 15 are in progress (these projects were delayed due to the COVID-19 safety restrictions). Of the 128 adoption projects approved, 115 are completed and 13 are in progress. These in progress projects were often halted and picked up again due to COVID-19 safety restrictions as common areas used for on-site instruction closed and some projects have had to shift to digital training methods.

Table 28: CASF Public Housing Grants Summary (As of 12/31/2022)

| Calendar<br>Year | Grant Type     | Projects<br>Submitted | al Funding<br>Requested | Projects<br>Awarded | Total<br>Awarded* | Payments     |
|------------------|----------------|-----------------------|-------------------------|---------------------|-------------------|--------------|
| Pre-2022         | Infrastructure | 496                   | \$15,159,273            | 322                 | \$9,269,606       | \$8,671,768  |
|                  | Adoption       | 169                   | \$6,170,389             | 128                 | \$4,671,020       | \$3,134,141  |
| 2022             | Infrastructure | 19                    | \$1,398,593             | 19                  | \$1,398,593       | \$28,200     |
|                  | Adoption       | 0                     | \$0                     | 0                   | \$4,671,020       | \$137,020    |
| Totals           | Infrastructure | 515                   | \$16,557,866            | 341                 | \$10,668,199      | \$8,699,968  |
|                  | Adoption       | 169                   | \$6,170,389             | 128                 | \$4,671,020       | \$3,271,161  |
|                  | Total:         | 684                   | \$22,728,255            | 469                 | \$15,338,219      | \$11,971,129 |

### E. 2022 Public Housing Data Request

As a part of a larger data request and an effort to gather information on the socioeconomic benefits of funded projects, we requested that past grantees respond to an inquiry related to the impact of their funded project. Grantees were asked if their residents had been impacted in any of the following ways:

- Increasing employment prospects
- Accessing educational resources
- Accessing health services
- Accessing government services
- Accessing the Internet securely
- Learning how to connect to others

Staff sent out data requests to 56 past grantees and received 16 responses, 15 of which are represented below in the table. The 16th response, from Oakland Housing Authority, did not respond to the questions for their site, but asked the question to 28 of their residents and received 28 individualized responses. The following two tables represent these responses.

Table 29: CASF Public Housing Grants Socio-Economic Benefits Summary

| Socio-Economic Benefits           | Yes | No | Unknown |
|-----------------------------------|-----|----|---------|
| Increasing employment prospects   | 62% | 7% | 31%     |
| Accessing educational resources   | 96% | 1% | 3%      |
| Accessing health services         | 76% | 1% | 24%     |
| Accessing government services     | 71% | 1% | 28%     |
| Accessing the Internet securely   | 84% | 7% | 9%      |
| Learning how to connect to others | 68% | 1% | 31%     |

Table 30: Oakland Housing Authority – Resident Responses

| Socio-Economic Benefits           | Yes | No  | Unknown |
|-----------------------------------|-----|-----|---------|
| Increasing employment prospects   | 46% | 46% | 7%      |
| Accessing educational resources   | 89% | 11% | n/a     |
| Accessing health services         | 71% | 25% | 4%      |
| Accessing government services     | 54% | 46% | n/a     |
| Accessing the Internet securely   | 86% | 11% | 4%      |
| Learning how to connect to others | 89% | 11% | n/a     |

# **Tribal Technical Assistance Grant Program**

In Decision 20-08-005, the CPUC established the Tribal Technical Assistance Grant Program<sup>57</sup> to provide grants to California Tribes to support Tribal broadband needs and increase access. The CPUC adopted guidelines that established quarterly application windows, eligibility, performance, and payment requirements for technical assistance grants. The CPUC authorized up to \$5,000,000 in CASF state operations funds for technical assistance grants up to

The Tribal Technical Assistance Grant Program approved 31 projects in 2022 awarding approximately \$3.1 million in total grant funding.

\$150,000 per fiscal year per Tribe. California Tribes, with or without federal recognition, that demonstrate Tribal leadership are eligible for technical assistance grants. In Decision 22-05-029, the CPUC allotted an additional \$2,000,000 in CASF state operations funds for the Tribal Technical Assistance Grant Program.

Eligible applicants<sup>58</sup> can request funding for the following types of technical assistance, including but not limited to:

- Feasibility Studies;
- Market Studies; and/or,
- Business Plans

### A. Tribal Technical Assistance Grants Awarded

The CPUC held its first application window starting on October 1, 2020. The CPUC awarded 31 grants to 23 Tribes totaling approximately \$3,070,800 for feasibility studies, market studies, and business plans in 2022. Since the program's inception, 61 grants have been awarded to 32 tribes for a total funding allocation of approximately \$4,949,350. The Tribes have up to 24 months to complete their projects. See Attachment L for a list of funded projects.

### B. Tribal Technical Assistance Program Benefits

These grants were designed to advance the goals of Pub. Util. Code section 281 by providing technical assistance to California Tribes to develop market studies, feasibilities studies, and/or business plans which support Tribes in their pursuit of improved communications. Each approved applicant has attested to advancing the CASF program goals and other program criteria as specified in Decision 20-08-005.

<sup>&</sup>lt;sup>57</sup> Decision 20-08-005 at pp. 15-17 and Appendix 1 established rules and eligibility criteria for the Tribal Technical Assistance Grant.

<sup>&</sup>lt;sup>58</sup> Eligible applicants are California Tribes with or without federal recognition, that demonstrates Tribal Leadership support, such as a letter from the Tribal Administrator, chair, or council. (Decision 20-08-005, Appendix 1, p. 3.)



Map 6: Tribal Technical Assistance Grantees

# **Federal Funding Account**

On July 20, 2021, Governor Gavin Newsom signed Senate Bill (SB) 156 into law. Among other things, SB 156 created the Federal Funding Account (FFA). SB 156 directs the CPUC to use state or federal moneys deposited into the FFA to expeditiously connect unserved and underserved communities via last-mile broadband infrastructure. SB 156 further states that the CPUC must allocate one billion dollars (\$1,000,000,000) to urban counties and one billion dollars (\$5,000,000) in each county and the remaining moneys based on each county's proportionate share of the households without access to broadband internet access service with at least 100 megabits per second download speeds.

In 2022, the CPUC issued Decision 22-04-055 implementing FFA rules and guidelines and setting county funding allocations pursuant to SB 156. The Decision outlined scoring criteria and directed staff to identify areas eligible for FFA funding. In late 2022, the CPUC continued to establish program framework, including development of an online grant portal, in preparation for accepting applications in 2023. In December, staff released the draft Priority Areas Public Map and data. The CPUC received feedback from stakeholders on the map regarding unserved locations, equity considerations, and underlying map data. In response to this feedback, the CPUC is working on updating underlying data to better reflect the number of unserved locations, awarding 20 points to applicants based only on disadvantaged community indicators, and removing pre-defined priority areas. Additional information regarding these updates and projected timeline can be found here <a href="https://www.cpuc.ca.gov/ffapriorityareas">https://www.cpuc.ca.gov/ffapriorityareas</a> and additional information about the FFA can be found at <a href="https://www.cpuc.ca.gov/federalfundingaccount">https://www.cpuc.ca.gov/federalfundingaccount</a>.

# Attachments A – L

| Attachment A: Wireline and Fixed Wireless Served Status by County as of December 2021                | 50  |
|------------------------------------------------------------------------------------------------------|-----|
| Attachment B: CASF Infrastructure Account Projects as of December 2022                               | 53  |
| Attachment C: Consortia Account Reported Benefits Funded by CASF                                     | 61  |
| Attachment D: Consortia Account Projects as of December 31, 2022                                     | 68  |
| Attachment E: Adoption Account Projects as of December 2022                                          | 71  |
| Attachment F: Adoption Account Digital Literacy Projects Status as of December 2022                  | 89  |
| Attachment G: Adoption Account Call Center Projects Status as of December 31, 2022                   | 103 |
| Attachment H: Adoption Account Broadband Access Projects Status as of December 2022                  | 104 |
| Attachment I: Public Housing Adoption Projects as of December 2022                                   | 107 |
| Attachment J: Public Housing Infrastructure Projects as of December 2022                             | 114 |
| Attachment K: Public Housing Adoption Completed Projects Costs and Participation as of December 2022 | 132 |
| Attachment L: Tribal Technical Assistance Grant Program Funded Projects as of December 2022          | 139 |



# CALIFORNIA Public Utilities Commission

### STATE of CALIFORNIA Fixed Consumer Broadband Deployment

Maximum Advertised Speeds As of December 31, 2021

| County       | All<br>Households<br>(CA DoF<br>1/1/2022) | Served Households (Speeds<br>are at least 25 Mbps down<br>AND 3 Mbps up) |         | Unserved Ho<br>(Speeds less tha<br>down OR 3 Mb<br>greater than 10 1<br>AND 1 Mb | nn 25 Mbps<br>ps up AND<br>Mbps down<br>ops up) | Priority Un<br>Households (S<br>than 10 Mbps o<br>Mbps u | peeds less<br>lown OR 1<br>ip) |
|--------------|-------------------------------------------|--------------------------------------------------------------------------|---------|----------------------------------------------------------------------------------|-------------------------------------------------|----------------------------------------------------------|--------------------------------|
|              |                                           | Number                                                                   | Percent | Number                                                                           | Percent                                         | Number                                                   | Percent                        |
| California   | 13,612,650                                | 12,706,784                                                               | 93.3 %  | 362,517                                                                          | 2.7 %                                           | 543,351                                                  | 4.0 %                          |
| Alameda      | 601,241                                   | 591,353                                                                  | 98.4 %  | 323                                                                              | 0.1 %                                           | 9,565                                                    | 1.6 %                          |
| Alpine       | 484                                       | 266                                                                      | 55.0 %  | 37                                                                               | 7.6 %                                           | 181                                                      | 37.4 %                         |
| Amador       | 15,851                                    | 14,733                                                                   | 92.9 %  | 627                                                                              | 4.0 %                                           | 491                                                      | 3.1 %                          |
| Butte        | 84,157                                    | 81,357                                                                   | 96.7 %  | 389                                                                              | 0.5 %                                           | 2,410                                                    | 2.9 %                          |
| Calaveras    | 18,900                                    | 17,776                                                                   | 94.1 %  | 250                                                                              | 1.3 %                                           | 875                                                      | 4.6 %                          |
| Colusa       | 7,399                                     | 6,126                                                                    | 82.8 %  | 344                                                                              | 4.6 %                                           | 929                                                      | 12.6 %                         |
| Contra Costa | 410,737                                   | 406,318                                                                  | 98.9 %  | 92                                                                               | 0.0 %                                           | 4,327                                                    | 1.1 %                          |
| Del Norte    | 9,874                                     | 7,555                                                                    | 76.5 %  | 0                                                                                | 0.0 %                                           | 2,319                                                    | 23.5 %                         |
| El Dorado    | 76,415                                    | 71,938                                                                   | 94.1 %  | 2,283                                                                            | 3.0 %                                           | 2,194                                                    | 2.9 %                          |
| Fresno       | 324,107                                   | 312,561                                                                  | 96.4 %  | 4,549                                                                            | 1.4 %                                           | 6,998                                                    | 2.2 %                          |
| Glenn        | 10,292                                    | 9,310                                                                    | 90.5 %  | 231                                                                              | 2.2 %                                           | 751                                                      | 7.3 %                          |
| Humboldt     | 56,574                                    | 54,465                                                                   | 96.3 %  | 341                                                                              | 0.6 %                                           | 1,768                                                    | 3.1 %                          |
| Imperial     | 53,250                                    | 35,327                                                                   | 66.3 %  | 10,824                                                                           | 20.3 %                                          | 7,099                                                    | 13.3 %                         |
| Inyo         | 8,088                                     | 7,489                                                                    | 92.6 %  | 30                                                                               | 0.4 %                                           | 569                                                      | 7.0 %                          |
| Kem          | 285,715                                   | 251,335                                                                  | 88.0 %  | 17,781                                                                           | 6.2 %                                           | 16,599                                                   | 5.8 %                          |
| Kings        | 44,310                                    | 42,709                                                                   | 96.4 %  | 206                                                                              | 0.5 %                                           | 1,395                                                    | 3.1 %                          |
| Lake         | 27,326                                    | 7,685                                                                    | 28.1 %  | 10,332                                                                           | 37.8 %                                          | 9,309                                                    | 34.1 %                         |
| Lassen       | 9,907                                     | 8,380                                                                    | 84.6 %  | 462                                                                              | 4.7 %                                           | 1,065                                                    | 10.7 %                         |
| Los Angeles  | 3,443,284                                 | 3,097,660                                                                | 90.0 %  | 183,489                                                                          | 5.3 %                                           | 162,135                                                  | 4.7 %                          |
| Madera       | 45,739                                    | 44,596                                                                   | 97.5 %  | 306                                                                              | 0.7 %                                           | 837                                                      | 1.8 %                          |
| Marin        | 104,312                                   | 102,969                                                                  | 98.7 %  | 55                                                                               | 0.1 %                                           | 1,288                                                    | 1.2 %                          |
| Mariposa     | 7,496                                     | 6,427                                                                    | 85.7 %  | 633                                                                              | 8.4 %                                           | 435                                                      | 5.8 %                          |
| Mendocino    | 36,166                                    | 32,487                                                                   | 89.8 %  | 430                                                                              | 1.2 %                                           | 3,250                                                    | 9.0 %                          |
| Merced       | 85,597                                    | 82,239                                                                   | 96.1 %  | 1,656                                                                            | 1.9 %                                           | 1,701                                                    | 2.0 %                          |
| Modoc        | 3,671                                     | 1,133                                                                    | 30.9 %  | 920                                                                              | 25.1 %                                          | 1,618                                                    | 44.1 %                         |
| Mono         | 5,409                                     | 4,794                                                                    | 88.6 %  | 121                                                                              | 2.2 %                                           | 494                                                      | 9.1 %                          |
| Monterey     | 132,496                                   | 123,986                                                                  | 93.6 %  | 2,916                                                                            | 2.2 %                                           | 5,595                                                    | 4.2 %                          |
| Napa         | 49,719                                    | 48,665                                                                   | 97.9 %  | 134                                                                              | 0.3 %                                           | 920                                                      | 1.9 %                          |

Sources

Broadband deployment data collected from Internet Service Providers and validated by the California Public Utilities Commission. Household data is based on the California Department of Finance, January 1, 2022 estimate.



CALIFORNIA Public Utilities Commission

### STATE of CALIFORNIA Fixed Consumer Broadband Deployment

Maximum Advertised Speeds

| maximum Auve | eruseu speeus |
|--------------|---------------|
| As of Decem  | ber 31, 2021  |
| Households   | Priority Unse |

| County          | All<br>Households<br>(CA DoF<br>1/1/2022) | Served Househo<br>are at least 25 M<br>AND 3 Mb | Mbps down<br>ops up) | (Speeds less that<br>down OR 3 Mb<br>greater than 10 I<br>AND 1 Mb | an 25 Mbps<br>ops up AND<br>Mbps down<br>bps up) |        |         |  |
|-----------------|-------------------------------------------|-------------------------------------------------|----------------------|--------------------------------------------------------------------|--------------------------------------------------|--------|---------|--|
|                 |                                           | Number                                          | Percent              | Number                                                             | Percent                                          | Number | Percent |  |
| Nevada          | 42,383                                    | 40,596                                          | 95.8 %               | 343                                                                | 0.8 %                                            | 1,444  | 3.4 %   |  |
| Orange          | 1,084,168                                 | 1,006,539                                       | 92.8 %               | 20,298                                                             | 1.9 %                                            | 57,330 | 5.3 %   |  |
| Placer          | 156,556                                   | 151,292                                         | 96.6 %               | 2,206                                                              | 1.4 %                                            | 3,058  | 2.0 %   |  |
| Plumas          | 8,594                                     | 7,678                                           | 89.3 %               | 75                                                                 | 0.9 %                                            | 841    | 9.8 %   |  |
| Riverside       | 773,390                                   | 693,888                                         | 89.7 %               | 29,966                                                             | 3.9 %                                            | 49,536 | 6.4 %   |  |
| Sacramento      | 572,417                                   | 559,285                                         | 97.7 %               | 1,888                                                              | 0.3 %                                            | 11,244 | 2.0 %   |  |
| San Benito      | 20,403                                    | 19,045                                          | 93.3 %               | 511                                                                | 2.5 %                                            | 847    | 4.2 %   |  |
| San Bernardino  | 675,032                                   | 593,388                                         | 87.9 %               | 23,772                                                             | 3.5 %                                            | 57,872 | 8.6 %   |  |
| San Diego       | 1,169,378                                 | 1,141,997                                       | 97.7 %               | 5,086                                                              | 0.4 %                                            | 22,294 | 1.9 %   |  |
| San Francisco   | 378,316                                   | 377,145                                         | 99.7 %               | 147                                                                | 0.0 %                                            | 1,025  | 0.3 %   |  |
| San Joaquin     | 247,542                                   | 244,014                                         | 98.6 %               | 1,033                                                              | 0.4 %                                            | 2,495  | 1.0 %   |  |
| San Luis Obispo | 108,846                                   | 98,304                                          | 90.3 %               | 2,977                                                              | 2.7 %                                            | 7,565  | 7.0 %   |  |
| San Mateo       | 272,355                                   | 269,287                                         | 98.9 %               | 34                                                                 | 0.0 %                                            | 3,034  | 1.1 %   |  |
| Santa Barbara   | 150,114                                   | 144,969                                         | 96.6 %               | 254                                                                | 0.2 %                                            | 4,891  | 3.3 %   |  |
| Santa Clara     | 661,634                                   | 639,256                                         | 96.6 %               | 1,920                                                              | 0.3 %                                            | 20,458 | 3.1 %   |  |
| Santa Cruz      | 96,739                                    | 94,076                                          | 97.2 %               | 214                                                                | 0.2 %                                            | 2,449  | 2.5 %   |  |
| Shasta          | 73,392                                    | 60,706                                          | 82.7 %               | 5,505                                                              | 7.5 %                                            | 7,181  | 9.8 %   |  |
| Sierra          | 1,459                                     | 929                                             | 63.7 %               | 257                                                                | 17.6 %                                           | 274    | 18.8 %  |  |
| Siskiyou        | 19,425                                    | 16,163                                          | 83.2 %               | 1,679                                                              | 8.6 %                                            | 1,583  | 8.1 %   |  |
| Solano          | 156,819                                   | 154,038                                         | 98.2 %               | 676                                                                | 0.4 %                                            | 2,105  | 1.3 %   |  |
| Sonoma          | 189,331                                   | 185,930                                         | 98.2 %               | 456                                                                | 0.2 %                                            | 2,945  | 1.6 %   |  |
| Stanislaus      | 177,670                                   | 174,209                                         | 98.1 %               | 1,232                                                              | 0.7 %                                            | 2,229  | 1.3 %   |  |
| Sutter          | 33,301                                    | 32,350                                          | 97.1 %               | 278                                                                | 0.8 %                                            | 673    | 2.0 %   |  |
| Tehama          | 25,057                                    | 20,482                                          | 81.7 %               | 2,749                                                              | 11.0 %                                           | 1,826  | 7.3 %   |  |
| Trinity         | 5,947                                     | 4,510                                           | 75.8 %               | 77                                                                 | 1.3 %                                            | 1,361  | 22.9 %  |  |
| Tulare          | 144,678                                   | 134,257                                         | 92.8 %               | 6,559                                                              | 4.5 %                                            | 3,862  | 2.7 %   |  |
| Tuolumne        | 22,761                                    | 21,649                                          | 95.1 %               | 260                                                                | 1.1 %                                            | 853    | 3.7 %   |  |
| Ventura         | 280,427                                   | 246,728                                         | 88.0 %               | 11,553                                                             | 4.1 %                                            | 22,145 | 7.9 %   |  |
| Yolo            | 78,308                                    | 76,041                                          | 97.1 %               | 435                                                                | 0.6 %                                            | 1,832  | 2.3 %   |  |
| Yuba            | 27,692                                    | 26,394                                          | 95.3 %               | 316                                                                | 1.1 %                                            | 982    | 3.5 %   |  |

Sources:
Broadband deployment data collected from Internet Service Providers and validated by the California Public Utilities Commission. Household data is based on the California Department of Finance, January 1, 2022 estimate.



# STATE of CALIFORNIA Fixed Consumer Broadband Deployment

Maximum Advertised Speeds As of December 31, 2021

| Consortium                                              | All<br>Households<br>(CA DoF<br>1/1/2022) | Served Househo<br>are at least 25 M<br>AND 3 Mb | Abps down<br>ps up) | (Speeds less that<br>down OR 3 Mb<br>greater than 10 I<br>AND 1 Mb | nn 25 Mbps<br>ps up AND<br>Mbps down<br>ops up) | Priority Unserved Households (Speeds less than 10 Mbps down OR 1 Mbps up)  Number Percent |        |
|---------------------------------------------------------|-------------------------------------------|-------------------------------------------------|---------------------|--------------------------------------------------------------------|-------------------------------------------------|-------------------------------------------------------------------------------------------|--------|
|                                                         |                                           | Number                                          | Percent             | Number                                                             | Percent                                         |                                                                                           |        |
| California                                              | 13,612,650                                | 12,706,784                                      | 93.3 %              | 362,517                                                            | 2.7 %                                           | 543,349                                                                                   | 4.0 %  |
| Bay Area (no consortium: SF, San Mateo and Santa Clara) | 1,312,305                                 | 1,285,688                                       | 98.0 %              | 2,101                                                              | 0.2 %                                           | 24,516                                                                                    | 1.9 %  |
| Pacific Coast Consortium Region                         | 539,387                                   | 490,001                                         | 90.8 %              | 14,784                                                             | 2.7 %                                           | 34,602                                                                                    | 6.4 %  |
| Central Coast Consortium Region                         | 249,638                                   | 237,107                                         | 95.0 %              | 3,641                                                              | 1.5 %                                           | 8,890                                                                                     | 3.6 %  |
| Central Sierra Consortium Region                        | 65,131                                    | 60,642                                          | 93.1 %              | 1,817                                                              | 2.8 %                                           | 2,672                                                                                     | 4.1 %  |
| Connected Capital Area Consortium Region                | 711,718                                   | 694,070                                         | 97.5 %              | 2,917                                                              | 0.4 %                                           | 14,731                                                                                    | 2.1 %  |
| East Bay Consortium Region                              | 1,168,797                                 | 1,151,709                                       | 98.5 %              | 1,091                                                              | 0.1 %                                           | 15,997                                                                                    | 1.4 %  |
| Eastern Sierra Consortium Region <sup>1</sup>           | 58,229                                    | 28,411                                          | 48.8 %              | 16,710                                                             | 28.7 %                                          | 13,108                                                                                    | 22.5 % |
| Gold Country Consortium Region                          | 277,171                                   | 264,822                                         | 95.5 %              | 5,296                                                              | 1.9 %                                           | 7,053                                                                                     | 2.5 %  |
| Inyo / Mono Consortium Region                           | 13,497                                    | 12,283                                          | 91.0 %              | 151                                                                | 1.1 %                                           | 1,063                                                                                     | 7.9 %  |
| Inland Empire Consortium Region                         | 1,448,422                                 | 1,287,276                                       | 88.9 %              | 53,738                                                             | 3.7 %                                           | 107,408                                                                                   | 7.4 %  |
| Los Angeles County Consortium Region                    | 3,443,284                                 | 3,097,660                                       | 90.0 %              | 183,489                                                            | 5.3 %                                           | 162,135                                                                                   | 4.7 %  |
| North Bay / North Coast Consortium Region               | 379,528                                   | 370,051                                         | 97.5 %              | 1,075                                                              | 0.3 %                                           | 8,402                                                                                     | 2.2 %  |
| Northeast California Consortium Region                  | 224,203                                   | 195,899                                         | 87.4 %              | 11,779                                                             | 5.3 %                                           | 16,525                                                                                    | 7.4 %  |
| Orange County (no consortium)                           | 1,084,168                                 | 1,006,539                                       | 92.8 %              | 20,298                                                             | 1.9 %                                           | 57,331                                                                                    | 5.3 %  |
| Redwood Coast Consortium Region                         | 72,395                                    | 66,530                                          | 91.9 %              | 418                                                                | 0.6 %                                           | 5,447                                                                                     | 7.5 %  |
| San Joaquin Valley Consortium Region                    | 1,297,132                                 | 1,257,651                                       | 97.0 %              | 16,395                                                             | 1.3 %                                           | 23,086                                                                                    | 1.8 %  |
| Southern Border Consortium Region                       | 1,222,628                                 | 1,177,324                                       | 96.3 %              | 15,910                                                             | 1.3 %                                           | 29,394                                                                                    | 2.4 %  |
| Upstate California Consortium Region                    | 45,017                                    | 23,121                                          | 51.4 %              | 10,907                                                             | 24.2 %                                          | 10,989                                                                                    | 24.4 % |

#### Sources:

Broadband deployment data collected from Internet Service Providers and validated by the California Public Utilities Commission. Household data is based on the California Department of Finance, January 1, 2022 estimate.

\*Under Resolution T-17550 - ESCRBC maintains a three-county region even though responsibility for broadband development in Inyo and Mono counties is currently being managed by a sub-regional consortium, the Inyo Mono Broadband Consortium.

# Attachment B: CASF Infrastructure Account Projects as of December 2022

|    | Recipient                                | Project Name                   | County            | Approval;<br>Resolution <sup>1</sup>                      | Project<br>Type <sup>2</sup> | Total<br>Awarded <sup>3</sup> | Total Payments | Potential<br>Estimated<br>Households <sup>4</sup> | Cost per<br>Household <sup>5</sup> | Households<br>Subscribed <sup>6</sup> | Completion or Expected <sup>7</sup> |
|----|------------------------------------------|--------------------------------|-------------------|-----------------------------------------------------------|------------------------------|-------------------------------|----------------|---------------------------------------------------|------------------------------------|---------------------------------------|-------------------------------------|
| 1  | Anza Electric<br>Coop.                   | Connect Anza<br>Phase I        | Riverside         | 12/17/2015;<br>T-17503                                    | Last-Mile                    | \$2,662,450                   | \$2,662,450    | 3,751                                             | \$710                              | 2401                                  | Complete<br>Dec. 2017               |
| 2  | Anza Electric<br>Coop.                   | Connect Anza<br>Phase II       | Riverside         | 5/31/2018;<br>T-17581                                     | Last-Mile                    | \$1,796,070                   | \$1,796,070    | 413                                               | \$4,349                            | 303                                   | Complete<br>Sep 2021                |
| 3  | AT&T California                          | Alta/Blue<br>Canyon            | Nevada;<br>Placer | 2/20/2009;<br>T-17195                                     | Last-Mile                    | \$56,628                      | \$56,628       | 236                                               | \$240                              | 103                                   | Complete<br>May 2011                |
| 4  | AT&T California                          | Blanchard                      | Mariposa          | 11/21/2008;<br>T-17182                                    | Last-Mile                    | \$35,816                      | \$24,963       | 123                                               | \$291                              | 125                                   | Complete<br>May 2011                |
| 5  | AT&T California                          | Clovis                         | Fresno            | 4/16/2009;<br>T-17199                                     | Last-Mile                    | \$36,393                      | \$36,393       | 125                                               | \$291                              | 148                                   | Complete<br>June 2012               |
| 6  | AT&T California                          | Comptche                       | Mendocino         | 2/20/2009;<br>T-17195                                     | Last-Mile                    | \$18,392                      | \$9,364        | 97                                                | \$190                              | 39                                    | Complete<br>May 2011                |
| 7  | AT&T California                          | Easton                         | Fresno            | 3/12/2009;<br>T-17196                                     | Last-Mile                    | \$49,869                      | \$36,354       | 9                                                 | \$5,541                            | 47                                    | Complete<br>June 2012               |
| 8  | AT&T California                          | Grenada                        | Siskiyou          | 11/21/2008;<br>T-17182                                    | Last-Mile                    | \$57,596                      | \$20,150       | 275                                               | \$209                              | 106                                   | Complete<br>May 2011                |
| 9  | AT&T California                          | Hopland                        | Mendocino         | 11/21/2008;<br>T-17182                                    | Last-Mile                    | \$61,952                      | \$22,306       | 328                                               | \$189                              | 230                                   | Complete<br>May 2011                |
| 10 | AT&T California                          | Lodi                           | San Joaquin       | 3/12/2009;<br>T-17196                                     | Last-Mile                    | \$137,416                     | \$45,541       | 35                                                | \$3,926                            | 277                                   | Complete<br>June 2012               |
| 11 | AT&T California                          | Mt. Wilson                     | Los<br>Angeles    | 11/21/2008;<br>T-17182                                    | Last-Mile                    | \$2,420                       | \$859          | 15                                                | \$161                              | 13                                    | Complete<br>May 2011                |
| 12 | AT&T California                          | Warner Springs                 | San Diego         | 2/20/2009;<br>T-17195                                     | Last-Mile                    | \$93,896                      | \$43,985       | 66                                                | \$1,423                            | 41                                    | Complete<br>May 2011                |
| 13 | Audeamus                                 | Tranquility and<br>West Fresno | Fresno            | 5/6/2010;<br>T-17265                                      | Last-Mile                    | \$1,154,496                   | \$1,154,494    | 585                                               | \$1,973                            | 205                                   | Complete<br>Oct. 2012               |
| 14 | CA Broadband<br>Coop. (Inyo<br>Networks) | ‡ Digital 395                  | Multiple          | 12/3/2009;<br>T-17232;<br>T-17408                         | Middle-<br>Mile              | \$28,355,918                  | \$26,980,442   | 28127                                             | \$1,039                            | MM                                    | Complete<br>Sep. 2015               |
| 15 | Cal.Net                                  | El Dorado North                | El Dorado         | 1/14/2016;<br>T-17497;<br>T-17591;<br>T-17603;<br>T-17622 | Last-Mile                    | \$1,238,550                   | \$1,154,907    | 1,537                                             | \$806                              | In progress                           | 2023                                |

|    | Recipient                  | Project Name                                    | County                | Approval;<br>Resolution <sup>1</sup> | Project<br>Type <sup>2</sup> | Total<br>Awarded <sup>3</sup> | Total<br>Payments | Potential<br>Estimated<br>Households <sup>4</sup> | Cost per<br>Household <sup>5</sup> | Households<br>Subscribed <sup>6</sup> | Completion or Expected <sup>7</sup> |
|----|----------------------------|-------------------------------------------------|-----------------------|--------------------------------------|------------------------------|-------------------------------|-------------------|---------------------------------------------------|------------------------------------|---------------------------------------|-------------------------------------|
| 16 | Cal.Net                    | Tuolumne and<br>Mariposa                        | Tuolumne;<br>Mariposa | 12/15/2016;<br>T-17502               | Last-Mile                    | \$3,608,224                   | \$669,387         | 7711                                              | \$468                              | In progress                           | 2023                                |
| 17 | Calaveras<br>Telephone Co. | Poker Flat                                      | Calaveras             | 7/29/2010;<br>T-17282                | Last-Mile                    | \$640,698                     | \$527,676         | 409                                               | \$1,566                            | 357                                   | Complete<br>July 2016               |
| 18 | CalNeva<br>Broadband       | Coalinga-Huron<br>Gigabit                       | Fresno                | 5/11/2017;<br>T-17563                | Last-Mile                    | \$511,170                     | \$511,170         | 5480                                              | \$93                               | 1118                                  | Complete<br>Dec. 2019               |
| 19 | Charter<br>Communications  | Brookside<br>Country Club                       | Los<br>Angeles        | 11/3/2020;<br>Min. Review            | Last-Mile                    | \$848,063                     |                   | 207                                               | \$4,097                            | In progress                           | 2023                                |
| 20 | Charter<br>Communications  | Country<br>Meadows Mobile<br>Home Park          | San<br>Bernardino     | 11/3/2020;<br>Min. Review            | Last-Mile                    | \$2,120,390                   | \$2,120,391       | 295                                               | \$7,188                            | 248                                   | Complete<br>May 2021                |
| 21 | Charter<br>Communications  | Country Squire<br>Mobile Home<br>Park           | Riverside             | 12/19/2019;<br>T-17680               | Last-Mile                    | \$267,943                     |                   | 99                                                | \$2,706                            | In progress                           | 2023                                |
| 22 | Charter<br>Communications  | Darlene Road                                    | Ventura               | 9/23/2021;<br>T-17747                | Last-Mile                    | \$705,410                     |                   | 6                                                 | \$135,604                          | In progress                           | 2023                                |
| 23 | Charter<br>Communications  | El Dorado<br>Estates                            | Ventura               | 11/3/2020;<br>Min. Review            | Last-Mile                    | \$1,445,032                   |                   | 160                                               | \$9,031                            | In progress                           | 2023                                |
| 24 | Charter<br>Communications  | Highland Orchid<br>Drive                        | San<br>Bernardino     | 12/19/2019;<br>T-17680               | Last-Mile                    | \$197,185                     | \$151,093         | 115                                               | \$1,715                            | 81                                    | Complete<br>Sep 2020                |
| 25 | Charter<br>Communications  | Kingswood<br>Estates                            | Placer                | 11/18/2021;<br>T-17748               | Last-Mile                    | \$967,536                     |                   | 34                                                | \$19,351                           | In progress                           | 2023                                |
| 26 | Charter<br>Communications  | Monterey Manor<br>Mobile Home<br>Village        | San<br>Bernardino     | 11/3/2020;<br>Min. Review            | Last-Mile                    | \$784,322                     | \$561,728         | 87                                                | \$9,015                            | In progress                           | Complete<br>Dec 2022                |
| 27 | Charter<br>Communications  | Mountain<br>Shadows Mobile<br>Home<br>Community | San<br>Bernardino     | 9/23/2021;<br>T-17747                | Last-Mile                    | \$1,878,703                   |                   | 101                                               | \$18,419                           | In progress                           | 2023                                |
| 28 | Charter<br>Communications  | Plaza Village<br>Mobile Estates                 | Orange                | 11/3/2020;<br>Min. Review            | Last-Mile                    | \$622,811                     |                   | 163                                               | \$3,821                            | In progress                           | 2023                                |
| 29 | Charter<br>Communications  | River Oaks                                      | San Benito            | 11/18/2021;<br>T-17748               | Last-Mile                    | \$745,365                     |                   | 41                                                | \$17,334                           | In progress                           | 2022                                |
| 30 | Charter<br>Communications  | Villa Montclair<br>Mobile Home<br>Park          | San<br>Bernardino     | 11/3/2020;<br>Min. Review            | Last-Mile                    | \$543,530                     | \$526,693         | 62                                                | \$8,767                            | 43                                    | Complete<br>Dec 2021                |

|    | Recipient                                  | Project Name                               | County                 | Approval;<br>Resolution <sup>1</sup> | Project<br>Type <sup>2</sup> | Total<br>Awarded <sup>3</sup> | Total<br>Payments | Potential<br>Estimated<br>Households <sup>4</sup> | Cost per<br>Household <sup>5</sup> | Households<br>Subscribed <sup>6</sup> | Completion or Expected <sup>7</sup> |
|----|--------------------------------------------|--------------------------------------------|------------------------|--------------------------------------|------------------------------|-------------------------------|-------------------|---------------------------------------------------|------------------------------------|---------------------------------------|-------------------------------------|
| 31 | Citizens Telecom. of CA (Frontier Comm.)   | ‡ Petrolia                                 | Humboldt               | 7/23/2015;<br>T-17484                | Middle-<br>Mile              | \$202,557                     | \$202,557         | 138                                               | \$1,468                            | MM                                    | Complete Feb. 2016                  |
| 32 | Citizens Telecom. of CA (Frontier Comm.)   | Birds Landing                              | Solano                 | 3/12/2009;<br>T-17196                | Last-Mile                    | \$100,444                     | \$99,130          | 69                                                | \$1,456                            | 10 59                                 | Complete<br>Mar. 2010               |
| 33 | Citizens Telecom. of CA (Frontier Comm.)   | Shingletown                                | Shasta                 | 9/29/2016;<br>T-17522                | Last-Mile                    | \$545,690                     | \$454,825         | 1,017                                             | \$537                              | 888                                   | Complete<br>May 2017                |
| 34 | Citizens Telecom. of CA (Frontier Comm.)   | Livingston                                 | Merced                 | 3/12/2009; T-<br>17196               | Last-Mile                    | \$62,000                      | \$39,555          | 234                                               | \$265                              | 36 60                                 | Complete,<br>Nov. 2009              |
| 35 | Cruzio Media                               | Equal Access<br>Santa Cruz                 | Santa Cruz             | 12/5/2019;<br>T-17674                | Last-Mile                    | \$2,445,153                   |                   | 263                                               | \$9,297                            | In progress                           | 2022                                |
| 36 | CVIN and<br>CENIC                          | ‡ Central Valley<br>Independent<br>Network | Multiple               | 10/14/2010;<br>T-17295               | Middle-<br>Mile              | \$6,659,967                   | \$6,312,983       | 206764                                            | \$32                               | MM                                    | Complete<br>May 2014                |
| 37 | Digital Path                               | Placer/Sutter<br>Counties                  | Sutter,<br>Placer      | 1/14/2021;<br>T-17720                | Last-Mile                    | \$415,438                     | \$207,719         | 279                                               | \$1,489                            | In progress                           | 2022                                |
| 38 | Foresthill<br>Telephone Co.                | Big Dipper                                 | Placer                 | 10/3/2013;<br>T-17409                | Last-Mile                    | \$117,000                     | \$117,000         | 84                                                | \$1,393                            | 21                                    | Complete<br>July 2016               |
| 39 | Frontier                                   | Smith River                                | Del Norte              | 2/11/2021;<br>T-17715                | Last-Mile                    | \$1,428,479                   |                   | 55                                                | \$25,972                           | In progress                           | 2023                                |
| 40 | Frontier                                   | Desert Shores                              | Imperial               | 7/12/2018;<br>T-17614                | Last-Mile                    | \$1,262,567                   | \$1,181,489       | 596                                               | \$2,118                            | 113                                   | Complete<br>Mar 2022                |
| 41 | Frontier<br>California<br>(Frontier Comm.) | Crescent City                              | Del Norte              | 9/23/2021;<br>T-17747                | Last-Mile                    | \$497,427                     |                   | 18                                                | \$27,635                           | In progress                           | 2023                                |
| 42 | Frontier<br>California<br>(Frontier Comm.) | Cuyama/Maricop<br>a/Santa<br>Maria/Orcutt  | Kern, Santa<br>Barbara | 12/16/2021;<br>T-17554               | Hybrid                       | \$12,426,909                  |                   | 103                                               | \$120,650                          | In progress                           | 2023                                |
| 43 | Frontier<br>California<br>(Frontier Comm.) | Garberville/Alde rpoint                    | Humboldt               | 12/16/2021;<br>T-17749               | Hybrid                       | \$3,719,164                   |                   | 48                                                | \$77,483                           | In progress                           | 2023                                |

<sup>-</sup>

<sup>&</sup>lt;sup>59</sup> Based on data from 2021.

<sup>60</sup> Based on data from 2021.

|    | Recipient                                        | Project Name                                                              | County                  | Approval;<br>Resolution <sup>1</sup> | Project<br>Type <sup>2</sup> | Total<br>Awarded <sup>3</sup> | Total<br>Payments | Potential<br>Estimated<br>Households <sup>4</sup> | Cost per<br>Household <sup>5</sup> | Households<br>Subscribed <sup>6</sup> | Completion or Expected <sup>7</sup> |
|----|--------------------------------------------------|---------------------------------------------------------------------------|-------------------------|--------------------------------------|------------------------------|-------------------------------|-------------------|---------------------------------------------------|------------------------------------|---------------------------------------|-------------------------------------|
| 44 | Frontier<br>California<br>(Frontier Comm.)       | Knights Landing/Robbin s/ Grimes                                          | Colusa,<br>Sutter, Yolo | 12/16/2021;<br>T-17754               | Hybrid                       | \$5,112,222                   |                   | 36                                                | \$142,006                          | In progress                           | 2023                                |
| 45 | Frontier California (Frontier Comm.)             | Mad River                                                                 | Humboldt,<br>Trinity    | 12/16/2021;<br>T-17749               | Hybrid                       | \$8,023,898                   |                   | 105                                               | \$76,418                           | In progress                           | 2023                                |
| 46 | Frontier California (Frontier Comm.)             | Northeast Project<br>Phase I                                              | Lassen;<br>Modoc        | 12/19/2019;<br>T-17671               | Hybrid                       | \$10,912,973                  | \$435,955         | 222                                               | \$33,170                           | In progress                           | 2023                                |
| 47 | Frontier<br>California<br>(Frontier Comm.)       | Piercy/Leggett/L<br>aytonville                                            | Mendocino               | 12/16/2021;<br>T-17749               | Hybrid                       | \$7,042,365                   |                   | 361                                               | \$19,508                           | In progress                           | 2023                                |
| 48 | Frontier<br>California<br>(Frontier Comm.)       | Taft Cluster                                                              | Kern                    | 12/19/2019;<br>T-17668               | Last-Mile                    | \$399,702                     | \$399,702         | 41                                                | \$9,749                            | 39                                    | Complete<br>Mar 2022                |
| 49 | Frontier California (Frontier Comm.)             | Weimar                                                                    | Placer                  | 9/12/2019;<br>T-17660                | Last-Mile                    | \$692,889                     | \$636,102         | 148                                               | \$4,682                            | 17                                    | Complete<br>Jun 2022                |
| 50 | Frontier<br>California<br>(Frontier Comm.)       | Lytle Creek                                                               | San<br>Bernardino       | 7/12/2018;<br>T-17613                | Hybrid                       | \$1,458,886                   | \$1,298,088       | 339                                               | \$4,303                            | 243                                   | Complete<br>Mar 2022                |
| 51 | Frontier<br>California<br>(Frontier Comm.)       | Prattville                                                                | Plumas                  | 11/21/2008;<br>T-17182               | Last-Mile                    | \$41,192                      | \$9,923           | 171                                               | \$241                              | 41 61                                 | Complete<br>June 2016               |
| 52 | Frontier Comm. of the Southwest (Frontier Comm.) | Alpine<br>Underserved                                                     | Alpine                  | 11/10/2011;<br>T-17348               | Last-Mile                    | \$95,919                      | \$-               | 381                                               | \$252                              | 442 62                                | Complete<br>May 2012                |
| 53 | Frontier Comm. of the Southwest (Frontier Comm.) | San Bernardino<br>County Project<br>(Havasu Palms<br>and Black<br>Meadow) | San<br>Bernardino       | 6/9/2011;<br>T-17322                 | Last-Mile                    | \$168,171                     | \$-               | 3,732                                             | \$45                               | 153 <sup>63</sup>                     | Complete<br>Nov. 2012               |
| 54 | Frontier Comm.<br>West Coast<br>(Frontier Comm.) | Del Norte<br>Underserved                                                  | Del Norte               | 9/22/2011;<br>T-17341                | Last-Mile                    | \$68,168                      | \$-               | 313                                               | \$218                              | 55 64                                 | Complete<br>March 2012 <sup>i</sup> |

\_

<sup>&</sup>lt;sup>61</sup> Based on data from 2021.

<sup>&</sup>lt;sup>62</sup> Based on data from 2021.

<sup>&</sup>lt;sup>63</sup> Based on data from 2021.

<sup>&</sup>lt;sup>64</sup> Based on data from 2021.

|    | Recipient                                 | Project Name                                   | County               | Approval;<br>Resolution <sup>1</sup>           | Project<br>Type <sup>2</sup> | Total<br>Awarded <sup>3</sup> | Total<br>Payments | Potential<br>Estimated<br>Households <sup>4</sup> | Cost per<br>Household <sup>5</sup> | Households<br>Subscribed <sup>6</sup> | Completion or Expected <sup>7</sup> |
|----|-------------------------------------------|------------------------------------------------|----------------------|------------------------------------------------|------------------------------|-------------------------------|-------------------|---------------------------------------------------|------------------------------------|---------------------------------------|-------------------------------------|
| 55 | Happy Valley<br>Tel. Co. (TDS<br>Telecom) | Olinda                                         | Shasta               | 10/3/2013;<br>T-17411;<br>T-17517              | Last-Mile                    | \$2,233,542                   | \$976,384         | 1,908                                             | \$1,204                            | 527                                   | 2023                                |
| 56 | Hunter                                    | Hoopa Valley<br>Broadband<br>Initiative        | Humboldt             | 1/14/2021:<br>T-17717                          | Hybrid                       | \$8,223,340                   | \$6,989,839       | 1198                                              | \$6,864                            | In progress                           | 2023                                |
| 57 | Inyo Networks                             | Bolinas                                        | Marin                | 5/10/2018;<br>T-17608                          | Last-Mile                    | \$1,868,881                   |                   | 571                                               | \$3,273                            | In progress                           | 2023                                |
| 58 | Inyo Networks                             | Nicasio                                        | Marin                | 7/14/2016;<br>T-17523                          | Last-Mile                    | \$1,491,078                   | \$1,491,078       | 216                                               | \$6,903                            | 195                                   | Complete<br>Aug. 2019               |
| 59 | IP Networks                               | † Hwy 36<br>Humboldt-<br>Trinity Counties      | Humboldt;<br>Trinity | 11/20/2009;<br>T-17227;<br>T-17352             | Middle-<br>Mile              | \$5,753,240                   | \$5,753,240       | 527                                               | \$10,917                           | MM                                    | Complete<br>May 2012                |
| 60 | Karuk Tribe                               | Klamath River<br>Rural Broadband<br>Initiative | Humboldt             | 10/17/2013;<br>T-17418;<br>T-17690;<br>T-17772 | Hybrid                       | \$17,422,572                  | \$3,366,273       | 616                                               | \$28,283                           | In progress                           | 2023                                |
| 61 | LCB<br>Communications                     | Light Saber                                    | Santa Clara          | 6/15/2017;<br>T-17545                          | Hybrid                       | \$1,076,062                   | \$1,076,062       | 150                                               | \$7,174                            | 230                                   | Complete<br>Feb 2022                |
| 62 | MCC Telephony                             | ‡ Kernville<br>Interconnect                    | Kern                 | 9/10/2009;<br>T-17221                          | Middle-<br>Mile              | \$285,992                     |                   | 9179                                              | \$31                               | MM                                    | 2023                                |
| 63 | Nevada County<br>Fiber                    | Buckeye &<br>Banner Mountain<br>South          | Nevada               | 12/16/2021;<br>T-17752                         | Last-Mile                    | \$621,280                     | \$99,837          | 28                                                | \$22,189                           | In progress                           | 2023                                |
| 64 | Pinnacles<br>Telephone Co.                | Pinnacles<br>Monument                          | San Benito           | 10/31/2013;<br>T-17420                         | Last-Mile                    | \$195,299                     | \$180,277         | 47                                                | \$4,155                            | 39                                    | Complete Dec. 2014                  |
| 65 | Plumas-Sierra<br>Telecom.                 | Lake Davis                                     | Plumas               | 12/5/2019;<br>T-17675;<br>T-17762              | Hybrid                       | \$2,777,071                   | \$1,034,958       | 125                                               | \$8,951                            | In progress                           | 2023                                |
| 66 | Plumas-Sierra<br>Telecom.                 | Long Valley-<br>Spring Garden                  | Plumas               | 12/16/2021;<br>T-17750                         | Hybrid                       | \$5,016,256                   |                   | 19                                                | \$264,013                          | In progress                           | 2023                                |
| 67 | Plumas-Sierra<br>Telecom.                 | Mohawk Valley                                  | Plumas               | 12/16/2021;<br>T-17750                         | Hybrid                       | \$1,941,754                   |                   | 7                                                 | \$277,393                          | In progress                           | 2023                                |
| 68 | Plumas-Sierra<br>Telecom.                 | Plumas Eureka-<br>Johnsville                   | Plumas               | 12/5/2019;<br>T-17678                          | Hybrid                       | \$1,270,872                   | \$592,664         | 51                                                | \$24,919                           | 28                                    | Complete<br>Jul. 2022               |
| 69 | Plumas-Sierra<br>Telecom.                 | Sierra Valley                                  | Plumas,<br>Sierra    | 12/16/2021;<br>T-17752                         | Hybrid                       | \$4,887,905                   |                   | 140                                               | \$34,914                           | In progress                           | 2023                                |

|    | Recipient                  | Project Name                              | County            | Approval;<br>Resolution <sup>1</sup>            | Project<br>Type <sup>2</sup> | Total<br>Awarded <sup>3</sup> | Total<br>Payments | Potential<br>Estimated<br>Households <sup>4</sup> | Cost per<br>Household <sup>5</sup> | Households<br>Subscribed <sup>6</sup> | Completion or Expected <sup>7</sup> |
|----|----------------------------|-------------------------------------------|-------------------|-------------------------------------------------|------------------------------|-------------------------------|-------------------|---------------------------------------------------|------------------------------------|---------------------------------------|-------------------------------------|
| 70 | Plumas-Sierra<br>Telecom.  | Southern Lassen                           | Lassen            | 12/16/2021;<br>T-17750                          | Hybrid                       | \$11,108,189                  |                   | 138                                               | \$80,494                           | In progress                           | 2023                                |
| 71 | Plumas-Sierra<br>Telecom.  | Scott Road                                | Lassen;<br>Sierra | 12/17/2020;<br>T-17712                          | Hybrid                       | \$3,707,475                   |                   | 61                                                | \$60,778                           | In progress                           | 2023                                |
| 72 | Plumas-Sierra<br>Telecom.  | Elysian Valley-<br>Johnstonville          | Lassen            | 12/5/2019;<br>T-17677                           | Hybrid                       | \$3,574,494                   | \$2,184,584       | 82                                                | \$43,591                           | 8                                     | Complete<br>Jul. 2022               |
| 73 | Plumas-Sierra<br>Telecom.  | Keddie                                    | Plumas            | 12/5/2019;<br>T-17672                           | Hybrid                       | \$1,512,163                   | \$939,116         | 36                                                | \$42,005                           | 19                                    | Complete<br>Apr 2022                |
| 74 | Plumas-Sierra<br>Telecom.  | Mohawk Vista                              | Plumas            | 12/5/2019;<br>T-17673                           | Hybrid                       | \$2,183,427                   | \$1,462,377       | 120                                               | \$18,195                           | 112                                   | Complete<br>Mar. 2022               |
| 75 | Plumas-Sierra<br>Telecom.  | † Plumas-Sierra<br>Telecom Middle<br>Mile | Multiple          | 2/25/2010;<br>T-17230                           | Middle-<br>Mile              | \$1,721,280                   | \$1,721,280       | 960                                               | \$1,793                            | 4553                                  | Complete<br>March 2014              |
| 76 | Ponderosa<br>Telephone Co. | Auberry                                   | Fresno            | 11/20/2009;<br>T-17236;<br>T-17274              | Last-Mile                    | \$1,154,780                   | \$614,118         | 1043                                              | \$1,107                            | 408                                   | Complete Sep. 2015                  |
| 77 | Ponderosa<br>Telephone Co. | Beasore-Central<br>Camp                   | Madera            | 12/19/2013;<br>T-17424                          | Last-Mile                    | \$1,755,042                   |                   | 32                                                | \$54,845                           | 54                                    | 2023                                |
| 78 | Ponderosa<br>Telephone Co. | Big Creek                                 | Fresno            | 10/31/2013;<br>T-17423                          | Last-Mile                    | \$898,574                     | \$692,952         | 79                                                | \$11,374                           | 373                                   | Complete<br>Aug. 2017               |
| 79 | Ponderosa<br>Telephone Co. | Cressman                                  | Fresno            | 4/10/2014;<br>T-17428;<br>T-17551               | Last-Mile                    | \$1,027,380                   | \$911,972         | 70                                                | \$14,677                           | 26                                    | Complete<br>May 2018                |
| 80 | Race Telecom.              | Gigafy Arbuckle                           | Colusa            | 12/16/2021;<br>T-17751                          | Hybrid                       | \$4,565,100                   |                   | 480                                               | \$9,511                            | In progress                           | 2023                                |
| 81 | Race Telecom.              | Gigafy Backus<br>#2                       | Kern              | 12/16/2021;<br>T-17751                          | Last-Mile                    | \$6,151,870                   |                   | 266                                               | \$23,127                           | In progress                           | 2023                                |
| 82 | Race Telecom.              | Gigafy Nevada<br>City                     | Nevada            | 12/16/2021;<br>T-17751                          | Last-Mile                    | \$7,565,012                   |                   | 499                                               | \$15,160                           | In progress                           | 2023                                |
| 83 | Race Telecom.              | Gigafy Williams                           | Colusa            | 12/17/20;<br>T-17716                            | Hybrid                       | \$7,603,656                   |                   | 588                                               | \$12,931                           | In progress                           | 2023                                |
| 84 | Race Telecom.              | Bright Fiber<br>Broadband                 | Nevada            | 12/3/2015;<br>T-17495; T-<br>17565; T-<br>17633 | Last-Mile                    | \$16,156,323                  | \$16,152,531      | 1941                                              | \$8,288                            | 1529                                  | Complete<br>Sep 2022                |
| 85 | Race Telecom.              | Gigafy Phelan                             | San<br>Bernardino | 7/13/2017;<br>T-17525;<br>T-17658               | Last-Mile                    | \$36,690,800                  | \$36,690,800      | 7,606                                             | \$4,824                            | 5847                                  | Complete<br>Sep 2022                |

|     | Recipient                           | Project Name                                     | County                               | Approval;<br>Resolution <sup>1</sup> | Project<br>Type <sup>2</sup> | Total<br>Awarded <sup>3</sup> | Total<br>Payments | Potential<br>Estimated<br>Households <sup>4</sup> | Cost per<br>Household <sup>5</sup> | Households<br>Subscribed <sup>6</sup> | Completion or Expected <sup>7</sup> |
|-----|-------------------------------------|--------------------------------------------------|--------------------------------------|--------------------------------------|------------------------------|-------------------------------|-------------------|---------------------------------------------------|------------------------------------|---------------------------------------|-------------------------------------|
| 86  | Race Telecom.                       | Gigafy Backus                                    | Kern                                 | 8/13/2015;<br>T-17480                | Last-Mile                    | \$2,239,991                   | \$1,887,103       | 253                                               | \$8,854                            | 161                                   | Complete<br>Feb 2017                |
| 87  | Race Telecom.                       | Boron                                            | Kern                                 | 10/31/2013;<br>T-17416               | Last-Mile                    | \$3,426,357                   | \$2,880,819       | 892                                               | \$3,841                            | 450                                   | Complete<br>March 2015              |
| 88  | Race Telecom.                       | Mojave Air and<br>Space Port<br>Project          | Kern                                 | 6/24/2010; T-<br>17279               | Last-Mile                    | \$506,199                     | \$494,419         |                                                   |                                    | 33                                    | Complete<br>Nov 2012                |
| 89  | Race Telecom.                       | Five Mining<br>Communities                       | Kern; San<br>Bernardino              | 1/14/2016;<br>T-17488                | Last-Mile                    | \$2,037,721                   | \$2,037,721       | 202                                               | \$6,397                            | 122                                   | Complete<br>Sep. 2017               |
| 90  | Race Telecom.                       | High Desert                                      | Kern                                 | 10/17/2013;<br>T-17415               | Last-Mile                    | \$12,583,343                  | \$10,600,963      | 4371                                              | \$2,879                            | 4024                                  | Complete<br>Sep. 2017               |
| 91  | Race Telecom.                       | Mono County<br>Underserved                       | Mono                                 | 6/26/2014;<br>T-17433                | Last-Mile                    | \$4,650,593                   | \$3,913,818       | 727                                               | \$6,397                            | 910                                   | Complete<br>Sep. 2017               |
| 92  | Race Telecom.                       | Gigafy Mono                                      | Mono                                 | 1/28/2016;<br>T-17477                | Last-Mile                    | \$6,580,007                   | \$5,564,690       | 399                                               | \$16,491                           | 166                                   | Complete<br>Sep. 2018               |
| 93  | Race Telecom.                       | Gigafy North 395                                 | Mono                                 | 12/1/2016;<br>T-17541                | Last-Mile                    | \$3,124,490                   | \$3,124,490       | 444                                               | \$7,037                            | 146                                   | Complete<br>Sep. 2018               |
| 94  | Race Telecom.                       | Gigafy<br>Occidental                             | Sonoma                               | 8/18/2016;<br>T-17524                | Last-Mile                    | \$7,687,016                   | \$7,687,016       | 458                                               | \$16,784                           | 442                                   | Complete<br>Sep. 2018               |
| 95  | Siskiyou<br>Telephone Co.           | Happy Camp to<br>Somes Bar Fiber<br>Connectivity | Siskiyou                             | 12/15/2016;<br>T-17539;<br>T-17623   | Hybrid                       | \$3,645,085                   | \$3,645,085       | 37                                                | \$98,516                           | 5                                     | Complete April 2021                 |
| 96  | Sunesys (Crown<br>Castle / Level 3) | ‡ Connected<br>Central Coast                     | Multiple                             | 4/10/2014;<br>T-17429                | Middle-<br>Mile              | \$10,640,000                  | \$5,596,943       | 11124                                             | \$956                              | MM                                    | Complete<br>May 2018                |
| 97  | Surfnet<br>Communications           | Paradise Road                                    | Monterey                             | 4/10/2014;<br>T-17430                | Last-Mile                    | \$177,954                     | \$177,954         | 278                                               | \$640                              | 27                                    | Complete<br>Mar 2021                |
| 98  | TDS Telecom                         | Winterhaven<br>Underserved                       | Imperial                             | 10/4/2013;<br>T-17410;<br>T-17521    | Last-Mile                    | \$2,063,967                   | \$1,287,286       | 961                                               | \$2,148                            | 204                                   | 2023                                |
| 99  | Ultimate Internet<br>Access         | Helendale                                        | San<br>Bernardino                    | 5/7/2015;<br>T-17478;<br>T-17557     | Last-Mile                    | \$1,814,045                   | \$1,812,759       | 2,279                                             | \$796                              | 2792                                  | Complete<br>Mar. 2017               |
| 100 | Ultimate Internet<br>Access         | Wrightwood                                       | San<br>Bernardino;<br>Los<br>Angeles | 5/7/2015;<br>T-17475                 | Last-Mile                    | \$1,937,380                   | \$1,667,981       | 1857                                              | \$1,043                            | 2935                                  | Complete<br>Mar. 2018               |

|     | Recipient                          | Project Name                               | County    | Approval;<br>Resolution <sup>1</sup> | Project<br>Type <sup>2</sup> | Total<br>Awarded <sup>3</sup> | Total<br>Payments | Potential<br>Estimated<br>Households <sup>4</sup> | Cost per<br>Household <sup>5</sup> | Households<br>Subscribed <sup>6</sup> | Completion or Expected <sup>7</sup> |
|-----|------------------------------------|--------------------------------------------|-----------|--------------------------------------|------------------------------|-------------------------------|-------------------|---------------------------------------------------|------------------------------------|---------------------------------------|-------------------------------------|
| 101 | Willits Online                     | Boonville                                  | Mendocino | 10/31/2013;<br>T-17422               | Last-Mile                    | \$122,931                     | \$122,652         | 605                                               | \$203                              | 3 65                                  | Complete<br>May 2016                |
| 102 | Willits Online                     | Covelo &<br>Laytonville                    | Mendocino | 3/12/2009;<br>T-17183                | Last-Mile                    | \$108,000                     | \$102,025         | 800                                               | \$135                              | 149 66                                | Complete<br>Jan. 2011               |
| 103 | Anza Electric<br>Cooperative, Inc. | Connect Anza<br>Phase III<br>(RDOF Kicker) | Riverside | 12/7/2022;<br>Min Review             | Last-Mile                    | \$205,125                     |                   | 959                                               | \$214                              | In progress                           | 2023                                |
| 104 | Cruzio Media                       | San Jerardo (Line<br>Extension)            | Monterey  | 9/13/2021<br>T-17745                 | Last-Mile                    | \$292,548                     | \$292,548         | 53                                                | \$5,519                            | 64                                    | Complete<br>Sep. 2022               |
| 105 | Audeamus dba<br>Sebastian          | Arias (Line<br>Extension)                  | Fresno    | 2/5/2020<br>Min Review               | Last-Mile                    | \$5,320                       | \$5,320           | 1                                                 | \$53,20                            | 1                                     | Complete<br>Dec. 2020               |
|     | Total:                             |                                            |           |                                      |                              | \$341,832,205                 | \$186,042,137     | 321,692                                           |                                    | 34,525                                |                                     |

- † Primarily a middle mile project approved prior to CASF rule changes pursuant to AB 1665.
- \* Based on the project completion report (no data received).
- 1 Some projects are approved through the Ministerial Review process and are denoted with "Min. Review"
- 2 Projects are categorized as last-mile, middle-mile (MM), or hybrid. Hybrid projects are last-mile projects that include middle-mile infrastructure.
- 3 Award amounts reflect changes (e.g., supplemental funding awarded) made after original project approval.
- 4 Household estimates are from CPUC resolutions approving projects.
- 5 Cost per household for each project is calculated by dividing the total award by the estimated potential households.
- 6 Subscription data for Last Mile and Hybrid projects gathered via data requests issued to award recipients. Middle Mile and projects not completed are indicated as such.
- 7 Completion dates reflect when the CPUC received the completion report. Actual project construction may have completed prior to the completion report.

<sup>65</sup> Based on data from 2021.

<sup>&</sup>lt;sup>66</sup> Based on data from 2021.

### Attachment C: Consortia Account Reported Benefits Funded by CASF

Outcomes in Deployment

#### 1. Broadband Consortium of the Pacific Coast

- Hosted 10 Broadband Consortium Advisory meetings with tri-county stakeholders from local governments, private industry, internet service providers, and consumers.
- Hosted webinars on Programmatic EIR, and Funding Landscape for Broadband Deployment. Sent weekly email newsletters providing updated information.
- Continued to support the following projects in an advisory role: Ventura County Middle Mile Network planning groups, Santa Barbara County North County Fiber Ring Project, and San Luis Obispo County North County Strategic Plan.
- Identified preferred last mile pilots that align with locally identified communities of need: Ventura County: Saticoy; Santa Barbara County: Guadalupe, Casmalia, Los Alamos, and Cuyama
- Supported potential application planning and vetting for Digital West/Astound and Cox Communication, Comcast.
- Supported project permitting activities. Hosted a webinar for municipalities on Permitting Best Practices.
- Engaged local government officials and communities to better understand and explain regional broadband needs and solutions. Attended monthly economic development roundtable meetings with local government officials and business leaders.
- Conducted an inventory of public assets (e.g., rights-of-ways, publicly owned towers, public utility
  poles, equipment housing, publicly owned property) and aggregate demand, including speed tests
  and the identification and updates of priority areas.

#### 2. Central Coast Broadband Consortium

- Provided support to internet service providers (ISPs) and local agencies. Worked with supervisors in all counties to focus on priority projects; conducted meetings regularly with San Benito County task force and Rotary partners to gain traction on potential broadband projects.
- Met with local governments, regional agencies, and ISPs to discuss potential CASF infrastructure
  projects for 16 priority areas tentatively identified: San Juan Bautista, Buena Vista, San Jerardo,
  Pajaro Valley, Bonny Doon, Davenport, East Garrison, Seaside, Greenfield Commons, Mills Ranch
  King City, Camphora, San Benito-San Juan Canyon, San Benito-Aromas, Strawberry Road in N.
  Monterey County, and Miles Lane-Watsonville.
- Completed market analysis with the latest data available from CPUC. Provided priority areas to all ISPs in the region.
- Assisted with GIS support for one middle-mile project: Cruzio middle-mile project.
- Convened CCBC official meetings, and met with six cities, three counties, and five ISPs regarding
  federal and state funding opportunities. Assessed highest-need areas with local governments.

  Explored options through foundations and public sources to supplement CASF funding.
- Established a partnership with Golden State Connect Authority to create a municipal broadband network for all residents.
- Assisted with the completion of the San Jerardo line extension farm working co-op project.

#### 3. Connected Capital Area Broadband Consortium

- Convened meetings with elected officials, county administrators, city managers, CIOs, planners, public works directors, economic development, and other senior leadership representing four counties and cities within the region to share updated deployment and adoption data and status updates on State funding and program efforts and identify priority unserved and unserved areas.
- Assisted the California Department of Technology and California Governor's Office of Business and Economic Development (GO-Biz) with input and guidance for its permitting survey for local jurisdictions.
- Prepared issues papers on regional broadband issues, gaps, challenges, and priorities for the region's
  Prosperity Strategy and Capital to Capital program to share with the legislative delegation and federal
  agencies including the National Telecommunications and Information Administration (NTIA) and
  Federal Communications Commission (FCC), in coordination with CPUC.
- Conducted consultations with four counties and nine of the jurisdictions to review broadband speed
  maps, adoption data, and potential planning and infrastructure resources and validate high-priority
  areas and potential infrastructure projects.
- Consulted with the Sacramento Area Council of Governments (SACOG), as well as the League of California Cities Sacramento Valley Division, on priority infrastructure projects.
- Met with the Corporation for Education Network Initiatives in California (CENIC) to discuss inventory of assets and collaboration on middle and last-mile deployment.
- Consulted with SACOG, ISPs, and local public utilities, including Sacramento Metropolitan Utility District (SMUD), on potential assets for infrastructure deployment.
- Met with thirteen ISPs on an ongoing basis (i.e., AT&T, Frontier Communications, Comcast,
  Omsoft, T-Mobile, Entry Point, Digital Path, Race Communications, KwikBit, Succeed Net, Spiral
  Fiber, Crown Castle, and Google Fiber) to provide information on underserved communities,
  review maps and deployment data, share information on CASF application requirements to get
  ready for the next funding cycle, and obtained information on their assets and potential project
  plans, while facilitating consultation and connections with local jurisdictions.
- Continued working with a local government coalition (i.e., the City of Isleton, counties of Sacramento and Yolo, and the Delta Protection Commission) and several providers to identify project funding for this high-need underserved Delta community and other communities in the Delta.
- Met with the City of Sacramento and Crown Castle on its permitting processes on a periodic basis.
- Assisted Sacramento Metropolitan Utility District (SMUD) on permit processing challenges with ISPs on pole attachment applications, especially for 5-G deployment.
- Disseminated to local jurisdictions through consultation meetings on the "Getting Connected: A Broadband Deployment and Adoption Resource Guide for Local and Regional Government Leaders," prepared by Valley Vision. Prepared case studies on innovative models including new partnerships being developed by various jurisdictions in the region and across the state.
- Collaborated on a statewide webinar hosted by the League of California Cities, including CPUC and NTIA, on permitting strategies, policy ordinances, and best practices for local governments, as well as updates on state and federal broadband planning and resources.
- Distributed broadband availability maps for four counties, including served and unserved areas at standards of 6/1 Mbps, 25/3 Mbps, 100/20 Mbps, and 1Gbps/500 Mbps. Maps and data were provided to local jurisdictions, ISPs, CBOs, and institutional partners, in consultation with each to identify broadband gaps and priorities and identify assets (i.e., towers, antennas, rights of way).

Proactively promoted CalSPEED tests through e-newsletters, social media, webinars, and meetings
with broadband stakeholders. Conducted ongoing distribution of digital flyers with CalSPEED
information and stressed the importance of speed testing.

### 4. Gold Country Broadband Consortium

- Released blogs, social media blasts, E-news, and updated website info to educate the public, ISPs, government agencies, and other stakeholders about broadband deployment opportunities, including funding, grants, and legislation updates.
- Met with 17 active ISPs across the region to identify various infrastructure projects, and provided support, feedback, and cost-effective strategies for deployment.
- Worked with all counties to further develop priority areas and criteria to determine projects that are best suited for future CASF versus non-CASF funded projects, including county-funded and municipal-owned developments.
- Initiated research and development of the Placer County Strategic Broadband Plan. Updated the Nevada County Strategic Plan to include accomplishments and reset goals and objectives for the 2023 Plan.
- Supported emerging ISPs, reviewed business plans, and provided contacts and resources for pending CASF grant infrastructure projects. Provided ongoing outreach, support, resources, networking, application assistance, and legislative updates.
- Supported ISPs in identifying priority areas, understanding revised CASF guidelines, and upcoming alternative funding opportunities.
- Participated in a monthly county and regional broadband working group to support continued broadband expansion efforts and prioritize county-wide broadband policies.
- Supported CPUC in updating California Broadband Interactive Map through promoted speed tests, and conducting surveys and community outreach, including phone interviews.
- Promoted wireline volunteer testing opportunities through consortium blogs, E-News, and the GCBC website. Partnered with multiple counties to develop and launch speed tests and internet service surveys with interactive live GIS maps including ISPs, speeds, and customer satisfaction.

#### 5. Inland Empire Regional Broadband Consortium

- Updated the Inland Empire Broadband Plan identifying the following priority unserved areas in need of broadband deployment in the Inland Empire region.
- Updated the Inland Empire Preferred Scenario for unserved households report, which provides a gap analysis to reach the State's 98% broadband deployment goal in Riverside and San Bernardino Counties.
- Assisted the California Middle Mile Network/GoldenStateNet in the inclusion of the Coachella Valley Association of Government (CVAG) broadband project, as well as the two locations (one each) in San Bernardino and Riverside counties, in the first phase of the California Middle Mile Network deployment project.
- Inventoried Inland Empire County Fairgrounds as they are used for emergency evacuation services during wildfires and other disaster events in the region, and could help aggregate broadband demand, especially in unserved areas.
- Assisted 13 ISPs with potential CASF Infrastructure Grant applications.
- Assisted one ISP with one potential CASF Line Extension Grant application.
- Provided information to Caltrans about broadband permitting improvements for broadband deployment in their right-of-way.

- Provided information to the Southern California Association of Governments (SCAG) to help jurisdictions improve broadband permitting processes.
- Participated in the SoCal Transformation Digital Divide Group which helped unify stakeholders, ISPs, cities, all 7 counties in the Southern California region, including Riverside and San Bernardino Counties, regional governments, SCAG, the San Diego Association of Governments (SANDAG), and Regional Broadband Consortia around improved broadband deployment and access including broadband permit streamlining, dig-once policies, CASF Infrastructure grants, and other broadband grant opportunities.

#### 6. Los Angeles Digital Equity Action League Consortium

- Convened Consortium Stewardship Group, comprised of sub-regional representatives across Los
  Angeles County, and met five times to identify emerging infrastructure deployment opportunities
  including the Los Angeles County Community Wireless Network, Mobile Home Park (MHP) Utility
  Conversion Program opportunities, relevant CPUC and CASF updates, GoldenStateNet middlemile network developments, and solutions to existing permitting challenges.
- Conducted a series of presentations with regional stakeholders that provided an overview of the
  digital divide in Los Angeles County, including GIS maps that detailed the available speeds, levels of
  broadband access, the number of service providers per census block, and available fiber to the
  home.
- Hosted 12 infrastructure task force meetings on a monthly basis that were attended by various
  regional stakeholders including local governments, internet service providers, education providers,
  community-based organizations, and other regional stakeholders to discuss broadband infrastructure
  developments in Los Angeles County and explore potential opportunities for collaboration between
  public and private partners.
- Coordinated a bi-weekly LA DEAL Action Team meeting with GoldenStateNet to provide relevant regional updates to inform the State's proposed middle-mile route in Los Angeles County. These meetings provided the opportunity to update the third-party administrator on proposed last-mile projects, and strategic corridors for infrastructure deployment, and to provide introductions on behalf of the GSN team to relevant LA DEAL partners.
- Hosted the inaugural LA DEAL Summit to elevate the innovative efforts of local leaders to leverage
  municipal assets, build new relationships and collaborative opportunities across local and state
  agencies, and support and inform the state's Digital Equity Plan.

#### 7. North Bay North Coast Broadband Consortium

- Conducted strategic plan & needs assessment and action plan & governance analysis to identify potential CASF infrastructure projects and engaged local government officials and communities to better understand and explain regional broadband needs and solutions.
- Assisted with project Development with public/private partnerships for potential CASF infrastructure projects.
- Collaborated with CPUC and engaged with Local Governments.
- Worked on improvement in regional asset inventory & assistance in wireline testing, as needed.

#### 8. Northeastern California Connect Consortium and Upstate California Connect Consortium

- Sent broadband updates to 3,173 contacts to share information about the consortium's role in facilitating broadband expansion and collaboration across the North State.
- Distributed the California Local Broadband Permitting Survey information in a quarterly newsletter.

- Held quarterly ISP Roundtables to engage ISPs across the 10-county region of NECC and UCCC.
   ISPs in attendance included AT&T, Comcast, Lake County Broadband Solutions, and Plumas Sierra Telecom.
- Coordinated with regional tribes for broadband expansion. Continued engagement across the U.S.
  Economic Development Administration (EDA) grant service area and through participation as a
  member of the Rural Counties Representatives of California (RCRC) Broadband Steering
  Committee, California Stewardship network partner, Broadband for All initiative, Group Lead for
  Ensuring Broadband for All, California Broadband Council, and Middle Mile Advisory committee.
- Met/held conference calls with supervisors and staff of counties of Butte, Lassen, Modoc, Shasta, Siskiyou, Plumas, Tehama, Glenn, Colusa, and Lake, to discuss broadband efforts including CASF infrastructure grant projects, implementing policies to support broadband deployment, identify new areas for possible deployment, and broadband service/speed validation.
- Provided supporting economic and demographic data for local ISP CASF funding applications.
- Updated assessment of regional deployment based on CPUC broadband data. Created various maps, including county-served status maps using the 25 Mbps download/3 Mbps upload standard, county CASF and United States Department of Agriculture (USDA) eligibility maps, and ArcGIS online map for comparison of unserved areas versus the Broadband 4 All draft network proposal.
- Continued assessment based on current and future deployments. Introduced ISPs to new areas
  where they have not worked previously. Assisted ISPs with previously submitted applications:
  updated data, letters of support, and other requests for resubmittal for further consideration for
  CASF. Monitored CASF funds, budget-related items, and resubmittal process information and
  provided information to ISPs and regional partners.
- Continued outreach about the CASF application process and rules, maps of eligible areas, along with other relevant data/information that assisted ISPs to carry out business assessments for potential project applications.
- Continued inventory of public assets.
- Continued CalSPEED outreach by developing social media campaign to promote the CalSPEED app and Home Study. Facilitated volunteer sign-ups.

#### 9. Redwood Coast Connect Broadband Consortium

- Assisted Vero Communication with permitting and stakeholder engagement that helped lead to the CPUC adoption of Resolution T-17766, adopting the Environmental Assessment and Initial Study Mitigated Negative Declaration in compliance with the California Environmental Quality Act and approves the issuance of a notice to proceed for the Digital 299 Broadband Project.
- Conducted a series of meetings with stakeholders and industry leaders online. In total, conducted 30 stakeholder advisory meetings.
- Helped Assemblymember Jim Wood host a meeting between Secretary Amy Tong, California Government Operations Agency, and staff from the Middle-Mile Broadband Initiative with leadership from our five regional Tribes.
- Coordinated meetings with Industry partners, local government, and Tribal leadership.
- Held virtual presentations to municipalities and service clubs on CASF opportunities and implementation of policies to ease permitting.

#### 10. San Joaquin Valley Regional Broadband Consortium

• Conducted ongoing communication with ISPs, local governments, county offices of education, the Rural County Representatives of California, California Partnership for the San Joaquin Valley, San

- Joaquin Valley Rural Development Center, Fresno Coalition for Digital Inclusion, Coalition for Digital Health Equity, Fresno State SmartFarm University, San Joaquin Valley Housing Collaborative, and other nonprofits to discuss funding opportunities, as well as areas of need.
- Worked with seven preferred providers, including AT&T, Frontier, Comcast, Sebastian, Unwired, Cal.net, and Vast, on the Technical Advisory Committee for the consortium. Signed a Cooperative Agreement with the providers to identify unserved and underserved San Joaquin Valley communities. The agreement includes how to best utilize current technology to future-proof service in rural communities, suggested funding source(s), estimated cost per mile for deployment for each of the selected areas, identify anchor institutions, the number of underserved and unserved residents, and be willing to partner with the consortium and community-based partners to provide these essential services.
- Identified a future proof broadband plan that includes collaborative regional planning amongst municipalities, including joint development of middle-mile municipal networks and sharing of data to identify priority areas within communities.
- Conducted meetings with ISPs, local governments, the California Emerging Technology Fund (CETF), and Governor's office. Provided mapping data and guidance to relevant entities in the region. Analyzed funding streams for local agencies as well as ISPs.
- Continued participation in the Digital Equity Coalition weekly meetings led by CETF, comprised of regional broadband Consortia, community-based organizations, and Digital Equity Champions (i.e., California School Boards Association and EveryoneOn).
- Collaborated with agencies and ISPs. Participated in the planning of the California Economic Summit 2022 and convened a group of technical experts from across the San Joaquin Valley to develop plans regarding regional middle-mile routes. Continued to be a Broadband lead on CA Forward and CETF broadband workgroups.
- Conducted speed tests and provided mapping of data for unserved and underserved two urban and 16 rural communities.

#### 11. Southern Border Broadband Consortium

- Worked with TeamSOS, a small ISP, to discuss possible sites for deployment in San Diego and Imperial Counties. Met with TeamSOS to discuss the needs of the Borrego Springs community and the opportunity to serve the area by extending from Anza-Borrego State Park facilities, as well as the possibility of extending further to the community of Salton City on the western side of the Salton Sea, an isolated and underserved community with unique broadband needs, especially for seniors and K-12 students. Facilitated meetings and conversations between TeamSOS and local agencies with public assets. Public assets included a tower owned by Imperial Irrigation District.
- Participated in planning stages of the southern border region Community Economic Resilience Fund (CERF) proposal (i.e., covering San Diego and Imperial Counties) in planning meetings and community forums throughout the year to ensure that broadband infrastructure needs were included in the overall proposal for the region. Broadband was identified as a priority in the final approved proposal.
- Hosted a broadband breakout session at the Imperial Valley Economic and Energy Summit. The
  session was presented by AT&T and attended by regional businesses, local government, and
  members of the community. The group discussed the needs of Lithium Valley and the East Port of
  Entry area east of Calexico, two areas identified in SBBC's Preferred Scenario for 98 percent
  deployment in the region.
- Met with Caltrans, San Diego Association of Governments (SANDAG), Imperial County Transportation, and Southern California Association of Governments (SCAG) about the ongoing

- statewide middle-mile project. Provided a list of priority routes and advised Caltrans on the short and long-term needs in the region and gave greater context to the priority routes included in the list.
- Actively participated in regular meetings with SANDAG regarding deployment and permitting
  practices as well as National Core regarding deployment in the southern California region. Made
  presentations to city council members, city managers, and planning and public works departments in
  Imperial County and met with counties of Imperial and San Diego planning, public works, and
  economic development leaders to discuss best permitting practices. Also met periodically with
  SANDAG and SCAG to coordinate overall efforts to close the digital divide in the region and
  ensure collaboration without duplicate efforts now and in the future.

### 12. Tahoe Basin Project

- Continued to convene the Tahoe Regional Broadband committee with representatives from local
  jurisdictions and relevant planning agencies to discuss regional opportunities for fiber expansion,
  funding opportunities, and opportunities for collaboration.
- Continued to track speed tests in the Tahoe Basin region and collaborated with neighboring counties to identify gaps in service and eligible project areas.
- Updated maps of existing fiber overlapped with speed test data on an ongoing basis and worked with neighboring jurisdictions to identify areas of opportunity. Also helped advertise for speed test campaigns issued by jurisdictions during planning processes.
- Met with ISPs to discuss priority build-out areas and unserved/under-served communities in the Lake Tahoe region and prepared to assist with funding applications in the coming year with the release of CASF funds.

# Attachment D: Consortia Account Projects as of December 31, 2022

# Grants Approved in 2011, 2016, and 2019 Cycles<sup>67</sup>

|    | Consortium                                                 | 1st Approved<br>Grants<br>(2011-2013) | Resolution,<br>Approval;<br>(Completion<br>Date) | 2nd<br>Approved<br>Grants (2016) | Resolution,<br>Approval;<br>(Completion<br>Date) | 3rd Approved<br>Grants (2019) | Resolution,<br>Approval;<br>(Completion<br>Date/Expected) |
|----|------------------------------------------------------------|---------------------------------------|--------------------------------------------------|----------------------------------|--------------------------------------------------|-------------------------------|-----------------------------------------------------------|
| 1  | California's One Million<br>New Internet User<br>Coalition | \$450,000                             | <u>T-17355,</u><br>2/16/2012;<br>(Feb 2014)      | -                                | -                                                | -                             | -                                                         |
| 2  | Broadband Consortium<br>of the Pacific Coast               | \$300,000                             | T-17445,<br>6/12/2014;<br>(June 2016)            | \$251,500                        | T-17550,<br>1/19/2017<br>(May 2019)              | \$450,000                     | T-17669,<br>10/24/2019<br>(Oct 2022)                      |
| 3  | Central Coast Broadband<br>Consortium                      | \$450,000                             | T-17349,<br>12/2/2011;<br>(Dec 2013)             | \$274,500                        | T-17529,<br>8/18/2016<br>(Sep 2021)              | \$450,000                     | T-17669,<br>10/24/2019<br>(Oct 2022)                      |
| 4  | Central Sierra Connect<br>Consortium                       | \$450,000                             | T-17355,<br>2/16/2012;<br>(Feb 2014)             | \$249,000                        | T-17544,<br>12/1/2016<br>(Dec 2020)              | -                             | -                                                         |
| 5  | Connected Capital Area<br>Broadband<br>Consortium          | \$448,301                             | <u>T-17355,</u> 2/16/2012; (Feb 2014)            | \$298,750                        | T-17538,<br>11/10/2016<br>(Dec 2018)             | \$438,560                     | T-17669,<br>10/24/2019<br>(Jan 2023)                      |
| 6  | East Bay Broadband<br>Consortium                           | \$450,000                             | T-17349,<br>12/2/2011;<br>(Dec 2013)             | \$292,680                        | T-17529,<br>8/18/2016<br>(Sep 2019)              | -                             | -                                                         |
| 7  | Eastern Sierra Connect<br>Consortium                       | \$450,000                             | <u>T-17355,</u> 2/16/2012; (Feb 2014)            | \$126,700                        | T-17550,<br>1/19/2017<br>(Feb 2019)              | -                             | -                                                         |
| 8  | Gold Country<br>Broadband<br>Consortium                    | \$450,000                             | T-17355,<br>2/16/2012;<br>(Feb 2014)             | \$300,000                        | T-17538,<br>11/10/2016<br>(May 2019)             | \$423,010                     | T-17669,<br>10/24/2019<br>(Oct 2022)                      |
| 9  | Inland Empire<br>Broadband<br>Consortium                   | \$450,000                             | <u>T-17355,</u> 2/16/2012; (Feb 2014)            | \$300,000                        | T-17538,<br>11/10/2016<br>(Dec 2018)             | \$450,000                     | T-17669,<br>10/24/2019<br>(Oct 2022)                      |
| 10 | Inyo-Mono Broadband<br>Consortium                          | -                                     | -                                                | \$105,216                        | T-17537,<br>10/27/2016<br>(Jun 2019)             | -                             | -                                                         |
| 11 | Los Angeles County<br>Regional Broadband<br>Consortium     | \$2,310,000                           | T-17349,<br>12/2/2011;<br>(Dec 2013)             | \$600,000                        | <u>T-17544,</u> 12/1/2016 (Jun 2018)             | -                             | -                                                         |
| 12 | North Bay/North Coast<br>Broadband<br>Consortium           | \$250,000                             | T-17445,<br>6/12/2014<br>(June 2016)             | \$260,000                        | <u>T-17544,</u><br>12/1/2016<br>(Jan 2019)       | \$450,000                     | T-17669,<br>10/24/2019<br>(Dec 2022)                      |
| 13 | Northeast California<br>Connects Consortium                | \$449,991                             | <u>T-17349,</u><br>12/2/2011<br>(Dec 2013)       | \$296,518                        | <u>T-17550,</u><br>1/19/2017<br>(Jun 2020)       | \$355,387                     | T-17669,<br>10/24/2019<br>(Oct 2022)                      |
| 14 | Redwood Coast Connect<br>Consortium                        | \$450,000                             | T-17349,<br>12/2/2011<br>(Dec 2013)              | \$208,000                        | T-17537,<br>10/27/2016<br>(Nov 2019)             | \$416,025                     | T-17669,<br>10/24/2019<br>(Oct 2022)                      |

\_\_

<sup>&</sup>lt;sup>67</sup> 2011 cycle Consortia grants are complete. The status of 2016 and 2019 cycle Consortia grants are show on the following pages.

|    | Consortium                                             | 1st Approved<br>Grants<br>(2011-2013) | Resolution,<br>Approval;<br>(Completion<br>Date) | 2nd<br>Approved<br>Grants (2016) | Resolution,<br>Approval;<br>(Completion<br>Date) | 3rd Approved<br>Grants (2019) | Resolution,<br>Approval;<br>(Completion<br>Date/Expected) |
|----|--------------------------------------------------------|---------------------------------------|--------------------------------------------------|----------------------------------|--------------------------------------------------|-------------------------------|-----------------------------------------------------------|
| 15 | San Diego Imperial<br>Regional Broadband<br>Consortium | \$450,000                             | T-17355,<br>2/16/2012<br>(Feb 2014)              | -                                | -                                                | -                             | -                                                         |
| 16 | San Joaquin Valley<br>Regional Broadband<br>Consortium | \$450,000                             | T-17349,<br>12/2/2011<br>(Dec 2013)              | \$180,000                        | T-17537,<br>10/27/2016<br>(Nov<br>2019)          | -                             | -                                                         |
| 17 | Southern Border<br>Broadband Consortium                | -                                     | -                                                | \$450,000                        | T-17561,<br>4/6/2017<br>(May 2020)               | -                             | -                                                         |
| 18 | Tahoe Basin Projects                                   | \$167,000                             | T-17440,<br>5/15/2014<br>(May 2016)              | \$200,000                        | T-17529,<br>8/18/2016<br>(Jan 2019)              | -                             | -                                                         |
| 19 | Upstate California<br>Connect Consortium               | \$448,184                             | T-17349,<br>12/2/2011<br>(Dec 2013)              | \$274,620                        | T-17550,<br>1/19/2017<br>(Jun 2020)              | \$318,530                     | T-17669,<br>10/24/2019<br>(Dec 2022)                      |
|    | Total:                                                 | \$8,873,476                           |                                                  | \$4,667,484                      |                                                  | \$3,751,512                   |                                                           |

### Status of 2019 Cycle Grants as of December 2022

|   | Consortium                                        | Project Name                                                    | Counties                                                              | Start Date | End Date   | Approved<br>Budget | Remaining<br>Budget |
|---|---------------------------------------------------|-----------------------------------------------------------------|-----------------------------------------------------------------------|------------|------------|--------------------|---------------------|
| 1 | Broadband<br>Consortium of the<br>Pacific Coast   | Developing the 4th<br>Utility                                   | San Luis Obispo,<br>Santa Barbara, Ventura<br>Counties                | 11/1/2019  | 10/31/2022 | \$450,000          | \$78,112            |
| 2 | Central Coast<br>Broadband<br>Consortium          | Connected Central<br>Coast Phase III                            | Monterey, Santa Cruz,<br>San Benito Counties                          | 11/1/2019  | 10/31/2022 | \$450,000          | \$381,850           |
| 3 | Connected Capital<br>Area Broadband<br>Consortium | Capital Area<br>Broadband<br>Consortium 2019-<br>2022           | Sacramento, Sutter, Yolo,<br>Yuba Counties                            | 11/1/2019  | 1/31/2023  | \$438,560          | \$12,857            |
| 4 | Gold Country<br>Broadband<br>Consortium           | Gold Country<br>Broadband<br>Consortium Project                 | Sierra, Nevada, Placer, El<br>Dorado, Alpine Counties                 | 11/1/2019  | 10/31/2022 | \$423,010          | \$233,777           |
| 5 | Inland Empire<br>Regional Broadband<br>Consortium | Inland Empire<br>Broadband<br>Implementation                    | San Bernardino, Riverside<br>Counties                                 | 11/1/2019  | 10/31/2022 | \$450,000          | \$25,777            |
| 6 | North Bay/North<br>Coast Broadband<br>Consortium  | Project 100/20 by 2025                                          | Mendocino, Marin, Napa,<br>Sonoma Counties                            | 11/1/2020  | 10/31/2022 | \$450,000          | \$201,791           |
| 7 | Northeast California<br>Connect Consortium        | Reducing the Digital<br>Divide in<br>Northeastern<br>California | Butte, Lassen, Modoc,<br>Plumas, Shasta, Siskiyou,<br>Tehama Counties | 7/1/2020   | 12/31/2022 | \$355,387          | \$221,691           |
| 8 | Redwood Coast<br>Connect Broadband<br>Consortium  | Redwood Coast<br>Connect Deployment<br>Support                  | Humboldt, Del Norte,<br>Trinity Counties                              | 11/1/2019  | 10/31/2022 | \$416,025          | \$277,632           |
| 9 | Upstate California<br>Connect Consortium          | Reducing the Digital<br>Divide in Upstate<br>California         | Glenn, Colusa, Lake<br>Counties                                       | 7/1/2020   | 12/31/2022 | \$318,530          | \$200,560           |
|   | Total:                                            |                                                                 |                                                                       |            |            | \$3,751,512        | \$1,634,047         |

# Awards Approved under CPUC Resolutions T-17708, T-17726, and T-17738

|   | Consortium                                                | Project<br>Name                                                | Geographic<br>Area                                                                        | Start<br>Date | End<br>Date | Approved<br>Budget | Remaining<br>Budget |
|---|-----------------------------------------------------------|----------------------------------------------------------------|-------------------------------------------------------------------------------------------|---------------|-------------|--------------------|---------------------|
| 1 | San Joaquin Valley<br>Regional Broadband<br>Consortium    | San Joaquin Valley<br>Regional Broadband<br>Consortium Project | San Joaquin, Stanislaus,<br>Merced, Madera,<br>Fresno, Tulare, Kings,<br>and Western Kern | 11/1/2020     | 12/31/2022  | \$450,000          | \$450,000           |
| 2 | Southern Border<br>Broadband<br>Consortium                | Southern Border<br>Broadband<br>Consortium Project             | San Diego and<br>Imperial                                                                 | 11/1/2020     | 12/31/2022  | \$450,000          | \$450,000           |
| 3 | Tahoe Basin Project                                       | Connected Tahoe<br>Project                                     | Lake Tahoe Basin<br>Area                                                                  | 4/15/2021     | 12/31/2022  | \$237,555          | \$197.413           |
| 4 | Los Angeles Digital<br>Equity Action<br>League Consortium | Advancing Equitable<br>Broadband<br>Deployment Project         | Los Angeles                                                                               | 9/1/2021      | 12/31/2022  | \$300,000          | \$223,895           |
|   | Total:                                                    |                                                                |                                                                                           |               |             | \$1,437,555        | \$1,321,308         |

# Attachment E: Adoption Account Projects as of December 2022

|    | Recipient                                         | Project                                                        | Location                                                                   | Grant Amount | Payments in 2022 | Total Paid  | Award Date | Completion Date or Expected |
|----|---------------------------------------------------|----------------------------------------------------------------|----------------------------------------------------------------------------|--------------|------------------|-------------|------------|-----------------------------|
| 1  | Black Men Speak &<br>Men of Color                 | Digital Health Program                                         | Oakland                                                                    | \$59,960     |                  | _           | 9/23/2022  | 4/4/2025                    |
| 2  | Boys & Girls Club<br>of San Marcos                | Computer Lab Reinvestment                                      | San Marcos                                                                 | \$38,717.50  | \$9,680          | \$9,680     | 6/3/2021   | 12/3/2023                   |
| 3  | Burbank Housing<br>Management Corporation         | Senior Connection Initiative - Bell<br>Manor Sr. Apartments.   | Windsor                                                                    | \$14,866.50  | \$453            | \$453       | 6/3/2021   | 12/3/2023                   |
| 4  | Burbank Housing<br>Management Corporation         | Senior Connection Initiative -<br>Cabernet Sr. Apartments      | Sonoma                                                                     | \$3,663.50   | \$453            | \$453       | 6/3/2021   | 12/3/2023                   |
| 5  | Burbank Housing<br>Management Corporation         | Senior Connection Initiative -<br>Charles Street Village       | Cotati                                                                     | \$9,154.50   | \$453            | \$453       | 6/3/2021   | 12/3/2023                   |
| 6  | Burbank Housing<br>Management Corporation         | Senior Connection Initiative - Fitch Mt. Sr. Apartments.       | Healdsburg                                                                 | \$12,265.50  | \$453            | \$453       | 6/3/2021   | 12/3/2023                   |
| 7  | Burbank Housing<br>Management Corporation         | Senior Connection Initiative -<br>Oak Ridge Sr. Apartments     | Sonoma                                                                     | \$6,415.38   | \$453            | \$453       | 6/3/2021   | 12/3/2023                   |
| 8  | Burbank Housing<br>Management Corporation         | Senior Connection Initiative - Park<br>Land Sr. Apartments     | Healdsburg                                                                 | \$5,040.50   | \$453            | \$453       | 6/3/2021   | 12/3/2023                   |
| 9  | Burbank Housing<br>Management Corporation         | Senior Connection Initiative -<br>Sonoma Creek Sr. Apartments  | Sonoma                                                                     | \$6,415.38   | \$453            | \$453       | 6/3/2021   | 12/3/2023                   |
| 10 | Burbank Housing<br>Management Corporation         | Senior Connection Initiative -<br>Village Green Sr. Apartments | Sonoma                                                                     | \$6,904.13   | \$453            | \$453       | 6/3/2021   | 12/3/2023                   |
| 11 | Burbank Housing<br>Management Corporation         | Senior Connection Initiative -<br>Vinecrest Sr. Apartments.    | Windsor                                                                    | \$10,965     | \$453            | \$453       | 6/3/2021   | 12/3/2023                   |
| 12 | California Department of Education                | Mitigation efforts against COVID-<br>19                        | Multiple                                                                   | \$5,000,000  |                  | \$5,000,000 | 5/7/2020   |                             |
| 13 | California State University,<br>Fresno Foundation | Fresno State Call Center:<br>Central California Region         | 15 counties see list below                                                 | \$487,500    | \$211,894        | \$487,159   | 9/12/2019  | 3/12/2023                   |
| 14 | California State University,<br>Fresno Foundation | Fresno State Parent University -<br>Del Norte County           | Del Norte County                                                           | \$143,100    |                  | -           | 9/23/2022  | 4/21/2025                   |
| 15 | California State University,<br>Fresno Foundation | Fresno State Parent University -<br>Fresno County              | Biola, Del Rey, Firebaugh,<br>Mendota, Parlier, San Joaquin,<br>and Sanger | \$71,516     | \$27,136         | \$27,438    | 12/31/2018 | 6/30/2022                   |

|    | Recipient                                         | Project                                             | Location                                                                                                   | Grant Amount | Payments in 2022 | Total Paid | Award Date | Completion Date or Expected |
|----|---------------------------------------------------|-----------------------------------------------------|------------------------------------------------------------------------------------------------------------|--------------|------------------|------------|------------|-----------------------------|
| 16 | California State University,<br>Fresno Foundation | Fresno State Parent University -<br>Fresno County   | Caruthers, Huron, Kerman,<br>Riverdale, Raisin City, Laton                                                 | \$54,480     |                  |            | 6/5/2020   | 12/5/2023                   |
| 17 | California State University,<br>Fresno Foundation | Fresno State Parent University -<br>Glenn County    | Glenn County                                                                                               | \$143,100    |                  | -          | 9/23/2022  | 4/21/2025                   |
| 18 | California State University,<br>Fresno Foundation | Fresno State Parent University -<br>Humboldt County | Humboldt County                                                                                            | \$143,100    |                  | -          | 9/23/2022  | 4/21/2025                   |
| 19 | California State University,<br>Fresno Foundation | Fresno State Parent University -<br>Imperial County | Imperial County                                                                                            | \$143,100    |                  | -          | 9/23/2022  | 4/21/2025                   |
| 20 | California State University,<br>Fresno Foundation | Fresno State Parent University -<br>Kern County     | Arvin, California City, Lamont,<br>Lost Hills, McFarland,<br>Rosamond, Shafter, and Taft                   | \$71,516     | \$23,560         | \$23,790   | 12/31/2018 | 6/30/2022                   |
| 21 | California State University,<br>Fresno Foundation | Fresno State Parent University -<br>Kern County     | Golden Hills, Greenacres,<br>Tehachapi, Taft, Mojave,<br>McFarland                                         | \$54,480     |                  |            | 6/5/2020   | 12/5/2023                   |
| 22 | California State University,<br>Fresno Foundation | Fresno State Parent University -<br>Kings County    | Armona, Avenal, Corcoran,<br>Grangeville, Home Garden,<br>Kettleman City, Lemoore, and<br>Stratford        | \$71,516     |                  | \$20,988   | 12/31/2018 | 6/30/2022                   |
| 23 | California State University,<br>Fresno Foundation | Fresno State Parent University -<br>Kings County    | Armona, Avenal, Corcoran,<br>Grangeville, Home Garden,<br>Kettleman City, Lemoore, and<br>Stratford        | \$54,480     |                  |            | 6/5/2020   | 12/5/2023                   |
| 24 | California State University,<br>Fresno Foundation | Fresno State Parent University -<br>Lake County     | Lake County                                                                                                | \$143,100    |                  | -          | 9/23/2022  | 4/21/2025                   |
| 25 | California State University,<br>Fresno Foundation | Fresno State Parent University -<br>Madera County   | Ahwahnee, Chowchilla,<br>Coarsegold, Fairmead, Madera<br>Acres, Madera Ranchos,<br>Oakhurst, and Parksdale | \$71,516     | \$41,135         | \$41,463   | 12/31/2018 | 6/30/2023                   |
| 26 | California State University,<br>Fresno Foundation | Fresno State Parent University -<br>Madera County   | Bass Lake, Nipinnawasee, Park<br>Wood, Rollings Hill, Yosemite<br>Lakes, Madera County                     | \$54,480     |                  |            | 6/5/2020   | 12/5/2023                   |

|    | Recipient                                         | Project                                                    | Location                                                                                                   | Grant Amount | Payments in 2022 | Total Paid | Award Date | Completion Date or Expected |
|----|---------------------------------------------------|------------------------------------------------------------|------------------------------------------------------------------------------------------------------------|--------------|------------------|------------|------------|-----------------------------|
| 27 | California State University,<br>Fresno Foundation | Fresno State Parent University -<br>Mariposa County        | Sonora, Cedar Ridge,<br>Columbia, East Sonora,<br>Groveland, Jamestown                                     | \$54,480     |                  |            | 6/5/2020   | 12/5/2023                   |
| 28 | California State University,<br>Fresno Foundation | Fresno State Parent University -<br>Merced County          | Ballico, Delhi, Dos Palos,<br>Gustine, Livingston, Planada,<br>South Dos Palos, and Winton                 | \$71,516     | \$30,584         | \$30,850   | 12/31/2018 | 6/30/2023                   |
| 29 | California State University,<br>Fresno Foundation | Fresno State Parent University -<br>Merced County          | Atwater, Livingston, Los<br>Banos, Le Grand, Snelling,<br>Santa Nella                                      | \$54,480     |                  |            | 6/5/2020   | 12/5/2023                   |
| 30 | California State University,<br>Fresno Foundation | Fresno State Parent University -<br>Monterey County        | Castroville, Gonzales, Soledad,<br>Greenfield, King City, Las<br>Lomas                                     | \$54,480     |                  |            | 6/5/2020   | 12/5/2023                   |
| 31 | California State University,<br>Fresno Foundation | Fresno State Parent University –<br>San Benito County      | San Juan Bautista, Hollister,<br>Aromas, Richmark, Tres Pinos,<br>San Benito County                        | \$54,480     |                  |            | 6/5/2020   | 12/5/2023                   |
| 32 | California State University,<br>Fresno Foundation | Fresno State Parent University -<br>San Joaquin County     | August, Country Club, Escalon,<br>French Camp, Garden Acres,<br>Kennedy, Lincoln Village, and<br>Lockeford | \$71,516     | \$27,899         | \$28,194   | 12/31/2018 | 6/30/2023                   |
| 33 | California State University,<br>Fresno Foundation | Fresno State Parent University -<br>San Joaquin County     | Lathrop, Lodi, Manteca,<br>Stockton, Collierville, Dostown                                                 | \$54,480     |                  |            | 6/5/2020   | 12/5/2023                   |
| 34 | California State University,<br>Fresno Foundation | Fresno State Parent University -<br>San Luis Obispo County | Arroyo Grande, Nipomo, San<br>Miguel, Templeton, Shandon,<br>Pismo Beach                                   | \$54,480     |                  |            | 6/5/2020   | 12/5/2023                   |
| 35 | California State University,<br>Fresno Foundation | Fresno State Parent University -<br>Siskiyou County        | Siskiyou County                                                                                            | \$143,100    |                  | -          | 9/23/2022  | 4/21/2025                   |
| 36 | California State University,<br>Fresno Foundation | Fresno State Parent University -<br>Stanislaus County      | Bret Harte, Bystrom, Hughson,<br>Keyes, Newman, Shackelford,<br>Waterford, and West Modesto                | \$71,516     | \$28,168         | \$28,461   | 12/31/2018 | 6/30/2023                   |
| 37 | California State University,<br>Fresno Foundation | Fresno State Parent University -<br>Stanislaus County      | Ceres, Oakdale, Patterson,<br>Riverbank, Turlock, Grayson                                                  | \$54,480     |                  |            | 6/5/2020   | 12/5/2023                   |
| 38 | California State University,<br>Fresno Foundation | Fresno State Parent University -<br>Tehama County          | Tehama County                                                                                              | \$143,100    |                  | -          | 9/23/2022  | 4/21/2025                   |

|    | Recipient                                         | Project                                                                                    | Location                                                                           | Grant Amount | Payments in 2022 | Total Paid | Award Date | Completion<br>Date or<br>Expected |
|----|---------------------------------------------------|--------------------------------------------------------------------------------------------|------------------------------------------------------------------------------------|--------------|------------------|------------|------------|-----------------------------------|
| 39 | California State University,<br>Fresno Foundation | Fresno State Parent University -<br>Trinity County                                         | Trinity County                                                                     | \$143,100    |                  | -          | 9/23/2022  | 4/21/2025                         |
| 40 | California State University,<br>Fresno Foundation | Fresno State Parent University -<br>Tulare County                                          | Earlimart, Exeter, Farmersville,<br>Goshen, Orosi, Pixley, Terra<br>Bella, Tiption | \$71,516     | \$20,351         | \$20,617   | 12/31/2018 | 6/30/2022                         |
| 41 | California State University,<br>Fresno Foundation | Fresno State Parent University -<br>Tulare County                                          | Dinuba, Lindsay, Tulare,<br>Visalia, Woodlake, Cutler                              | \$54,480     |                  |            | 6/5/2020   | 12/5/2023                         |
| 42 | California State University,<br>Fresno Foundation | Fresno State Parent University -<br>Tuolomne County                                        | Bear Valley, Bootjack, Catheys<br>Valley, El Portal, Midpines,<br>Mono Vista       | \$54,480     |                  |            | 6/5/2020   | 12/5/2023                         |
| 43 | Canal Alliance                                    | Canal Alliance Adult Education<br>English as a Second Language<br>Digital Literacy Program | San Rafael                                                                         | \$147,160    |                  | -          | 9/23/2022  | 3/27/2025                         |
| 44 | Catholic Charities of Los<br>Angeles, Inc.        | Digital Education Center                                                                   | Canoga Park                                                                        | \$83,247.50  | \$44,928         | \$81,383   | 12/31/2018 | 6/30/2022                         |
| 45 | Center for Elders'<br>Independence                | Digital Equity for Seniors-Berkeley                                                        | Berkeley                                                                           | \$35,817     |                  | \$14,928   | 7/12/2019  | 1/12/2023                         |
| 46 | Center for Elders'<br>Independence                | Digital Equity for Seniors-Concord                                                         | Concord                                                                            | \$31,731     |                  | \$7,933    | 7/12/2019  | 1/12/2023                         |
| 47 | Center for Elders'<br>Independence                | Digital Equity for Seniors-<br>Guardian                                                    | El Sobrante                                                                        | \$26,964     |                  | \$6,741    | 7/12/2019  | 1/12/2023                         |
| 48 | Center for Elders'<br>Independence                | Digital Equity for Seniors-<br>Josie Barrow                                                | Oakland                                                                            | \$28,326     |                  | \$14,264   | 7/12/2019  | 1/12/2023                         |
| 49 | Center for Elders'<br>Independence                | Digital Equity for Seniors-<br>San Leandro                                                 | San Leandro                                                                        | \$31,731     |                  | \$14,920   | 7/12/2019  | 1/12/2023                         |
| 50 | Center for Elders'<br>Independence                | Digital Equity for Seniors-<br>San Pablo                                                   | Oakland                                                                            | \$35,137     |                  | \$17,168   | 7/12/2019  | 1/12/2023                         |
| 51 | Christian Church Homes (CCH)                      | Beth Eden Housing                                                                          | Oakland                                                                            | \$16,034     | \$2,224          | \$2,224    | 12/31/2019 | 12/31/2023                        |
| 52 | Christian Church Homes (CCH)                      | Garfield Park Village                                                                      | Santa Cruz                                                                         | \$26,086     | \$1,949          | \$7,428    | 7/12/2019  | 12/31/2023                        |
| 53 | Christian Church Homes (CCH)                      | JL Richard & Irene Cooper Terrace                                                          | Oakland                                                                            | \$28,383     | \$4,003          | \$4,003    | 12/31/2019 | 12/31/2023                        |
| 54 | Christian Church Homes (CCH)                      | Percy Abrams & Sister Thea<br>Bowman Manor                                                 | Emeryville                                                                         | \$25,971     | \$4,003          | \$4,003    | 12/31/2019 | 12/31/2023                        |

|    | Recipient                                    | Project                                                       | Location            | Grant Amount | Payments in 2022 | Total Paid      | Award Date | Completion Date or Expected |
|----|----------------------------------------------|---------------------------------------------------------------|---------------------|--------------|------------------|-----------------|------------|-----------------------------|
| 55 | Christian Church Homes (CCH)                 | Plaza De Las Flores                                           | Sunnyvale           | \$32,100     | \$2,371          | <b>\$7,85</b> 0 | 7/12/2019  | 12/31/2023                  |
| 56 | Christian Church Homes (CCH)                 | Providence Senior Housing                                     | San Francisco       | \$17,297     | \$2,582          | \$4,969         | 7/12/2019  | 12/31/2023                  |
| 57 | Christian Church Homes (CCH)                 | Roy C Nichols Housing                                         | Oakland             | \$4,650      | \$1,739          | \$2,704         | 7/12/2019  | 12/31/2023                  |
| 58 | Christian Church Homes (CCH)                 | Saint Mary's Garden                                           | Oakland             | \$29,603     | \$4,742          | \$10,221        | 7/12/2019  | 12/31/2023                  |
| 59 | Christian Church Homes (CCH)                 | Southlake                                                     | Oakland             | \$34,824     | \$4,952          | \$10,431        | 7/12/2019  | 12/31/2023                  |
| 60 | City of Cerritos                             | Cerritos Library Broadband Access<br>Improvement              | Cerritos            | \$9,563      | \$956            | \$9,563         | 12/31/2019 | 6/30/2023                   |
| 61 | City Of Oakland Human<br>Services Department | East Oakland Seniors Digital<br>Inclusion                     | Oakland             | \$20,372.50  | \$9,230          | \$9,230         | 7/12/2019  | 1/12/2023                   |
| 62 | City Of Oakland Human<br>Services Department | West Oakland Seniors Digital<br>Inclusion                     | Oakland             | \$20,372.50  | \$4,079          | \$4,079         | 7/12/2019  | 12/21/2023                  |
| 63 | City of Palmdale                             | In Library Laptop Check Out                                   | Palmdale            | \$17,800     | \$4,450          | <b>\$4,45</b> 0 | 7/12/2019  | 1/12/2023                   |
| 64 | City of Salinas, Salinas<br>Public Library   | El Gabilan Library Connects!                                  | Salinas             | \$50,783     |                  | \$12,696        | 7/12/2019  | 1/12/2023                   |
| 65 | City of San Leandro                          | San Leandro Main Library Digital<br>Inclusion Program         | San Leandro         | \$27,165.47  | \$6,384          | \$6,384         | 6/3/2021   | 3/31/2024                   |
| 66 | City of San Leandro                          | San Leandro Manor Branch Library<br>Digital Inclusion Program | San Leandro         | \$22,550.50  | \$2,041          | \$2,041         | 6/3/2021   | 3/31/2024                   |
| 67 | City of South San<br>Francisco               | South San Francisco Digital<br>Literacy Project               | South San Francisco | \$41,895     |                  | \$8,740         | 5/11/2020  | 11/11/2023                  |
| 68 | City of Sunnyvale                            | Latino Digital Literacy-<br>Bishop Elementary School          | Sunnyvale           | \$58,033     |                  | \$19,800        | 12/31/2018 | 6/30/2022                   |
| 69 | City of Sunnyvale                            | Latino Digital Literacy-<br>Columbia Middle School            | Sunnyvale           | \$58,033     |                  | \$19,637        | 12/31/2018 | 6/30/2022                   |
| 70 | City of Sunnyvale                            | Latino Digital Literacy-Ellis<br>Elementary School            | Sunnyvale           | \$40,657     |                  | \$14,776        | 12/31/2018 | 6/30/2022                   |
| 71 | City of Sunnyvale                            | Latino Digital Literacy-<br>Lakewood Elementary School        | Sunnyvale           | \$40,657     |                  | \$12,164        | 12/31/2018 | 6/30/2022                   |

|    | Recipient                                                                                 | Project                                                               | Location      | Grant Amount | Payments in 2022 | Total Paid | Award Date | Completion Date or Expected |
|----|-------------------------------------------------------------------------------------------|-----------------------------------------------------------------------|---------------|--------------|------------------|------------|------------|-----------------------------|
| 72 | City of Sunnyvale                                                                         | Latino Digital Literacy-<br>San Miguel Elementary School              | Sunnyvale     | \$58,033     |                  | \$20,450   | 12/31/2018 | 6/30/2022                   |
| 73 | City of Sunnyvale                                                                         | Latino Digital Literacy-<br>Vargas Elementary School                  | Sunnyvale     | \$58,033     |                  | \$19,475   | 12/31/2018 | 6/30/2022                   |
| 74 | Coachella Valley<br>Housing Coaltion                                                      | Computer Literacy & Technology<br>Training - Pueblo Nuevo             | Indio         | \$7,059      |                  |            | 12/31/2019 | 6/30/2023                   |
| 75 | Coachella Valley<br>Housing Coaltion                                                      | Computer Literacy & Technology<br>Training - Vila Hermosa             | Coachella     | \$10,629     |                  |            | 12/31/2019 | 6/30/2023                   |
| 76 | Community Bridges                                                                         | Bridging the Digital Divide                                           | Watsonville   | \$32,174.13  |                  | \$27,941   | 7/12/2019  | 12/4/2020                   |
| 77 | Compass Family Services                                                                   | Compass Family Digital Inclusion                                      | San Francisco | \$27,909     |                  |            | 6/5/2020   | 12/5/2023                   |
| 78 | Contra Costa County<br>Library-El Sobrante<br>Library                                     | El Sobrante Library Reconstruction                                    | El Sobrante   | \$27,587.50  | \$20,782         | \$20,782   | 12/31/2018 | 6/30/2022                   |
| 79 | County of Sonoma -<br>Human Services<br>Department - West<br>County Community<br>Services | Bridging the Digital Gap Among<br>Older Adults - Guerneville          | Guerneville   | \$25,027.41  | \$4,701          | \$4,701    | 6/3/2021   | 12/3/2023                   |
| 80 | COUNTY OF YOLO                                                                            | Yolo County Affordable<br>Connectivity Program Enrollment<br>Outreach | Yolo County   | \$85,000     |                  | -          | 9/23/2022  | 4/13/2025                   |
| 81 | Curry Senior Center                                                                       | Connected At Home                                                     | San Francisco | \$29,935.25  | \$8,145          | \$25,251   | 7/12/2019  | 1/12/2023                   |
| 82 | Delivering Innovation in<br>Supportive Housing<br>(DISH), a Project of Tides              | DISH Supportive Housing Digital<br>Literacy Program-Camelot           | San Francisco | \$17,228     | \$8,597          | \$8,597    | 9/11/2020  | 3/11/2024                   |
| 83 | Delivering Innovation in<br>Supportive Housing<br>(DISH), a Project of Tides              | DISH Supportive Housing Digital<br>Literacy Program-Star              | San Francisco | \$17,228     |                  | -          | 6/5/2020   | 12/5/2023                   |
| 84 | EAH Inc.                                                                                  | 100 Kings Circle-Cloverdale                                           | Cloverdale    | \$24,505     | \$866            | \$866      | 6/3/2021   | 12/3/2023                   |
| 85 | EAH Inc.                                                                                  | 100 Ned's Way-Tiburon                                                 | Tiburon       | \$18,850     | \$384            | \$384      | 10/21/2021 | 4/21/2024                   |
| 86 | EAH Inc.                                                                                  | 1000 El Camino Real (Gateway<br>Santa Clara)                          | Santa Clara   | \$27,095     |                  | -          | 9/23/2022  | 4/7/2025                    |
| 87 | EAH Inc.                                                                                  | 1101 Carver Road (Archway<br>Commons I)                               | Modesto       | \$23,197     |                  | -          | 9/23/2022  | 4/7/2025                    |

|     | Recipient | Project                                         | Location          | Grant Amount | Payments in 2022 | Total Paid | Award Date | Completion Date or Expected |
|-----|-----------|-------------------------------------------------|-------------------|--------------|------------------|------------|------------|-----------------------------|
| 88  | EAH Inc.  | 1275 South Winery Avenue<br>(Summer Park)       | Fresno            | \$38,487     |                  | -          | 9/23/2022  | 4/7/2025                    |
| 89  | EAH Inc.  | 1535 W. San Carlos Street-San Jose              | San Jose          | \$24,505     | \$866            | \$866      | 6/3/2021   | 12/3/2023                   |
| 90  | EAH Inc.  | 16170 Monterey Road-Morgan Hill                 | Morgan Hill       | \$14,626     | \$3,657          | \$3,657    | 8/6/2021   | 2/6/2024                    |
| 91  | EAH Inc.  | 164 N San Pedro Road-San Rafael                 | San Rafael        | \$22,620     | \$866            | \$866      | 6/3/2021   | 12/3/2023                   |
| 92  | EAH Inc.  | 1777 Newbury Drive-San Jose                     | San Jose          | \$24,505     | \$866            | \$866      | 6/3/2021   | 12/3/2023                   |
| 93  | EAH Inc.  | 235 E. Dunne Avenue-Morgan Hill                 | Morgan Hill       | \$14,703     | \$866            | \$866      | 6/3/2021   | 12/3/2023                   |
| 94  | EAH Inc.  | 2738 Kollmar Avenue (Taylor<br>Oaks)            | San Jose          | \$30,740     |                  | -          | 9/23/2022  | 4/7/2025                    |
| 95  | EAH Inc.  | 355 Race Street-San Jose                        | San Jose          | \$24,505     | \$866            | \$866      | 6/3/2021   | 12/3/2023                   |
| 96  | EAH Inc.  | 37 Miwok Way-Mill Valley                        | Mill Valley       | \$18,850     | \$384            | \$384      | 10/21/2021 | 4/21/2024                   |
| 97  | EAH Inc.  | 4838 East Laurel Ave. (Arbor<br>Court)          | Fresno            | \$15,480     |                  | -          | 9/23/2022  | 4/7/2025                    |
| 98  | EAH Inc.  | 500 W. Linwood Ave Phase I<br>(Avena Bella I)   | Turlock           | \$23,180     |                  | -          | 9/23/2022  | 4/7/2025                    |
| 99  | EAH Inc.  | 500 W. Linwood Ave Phase II<br>(Avena Bella II) | Turlock           | \$23,180     |                  | -          | 9/23/2022  | 4/7/2025                    |
| 100 | EAH Inc.  | 5004 Hartnett Ave. (Crescent Park)              | Richmond          | \$38,560     |                  | -          | 9/23/2022  | 4/7/2025                    |
| 101 | EAH Inc.  | 5450 DeMarcus Blvd. (Camellia Place)            | Dublin            | \$38,587     |                  | -          | 9/23/2022  | 4/7/2025                    |
| 102 | EAH Inc.  | 600 A Street P.O. Box 1055-Pt.<br>Reyes Station | Pt. Reyes Station | \$9,048      | \$866            | \$866      | 6/3/2021   | 12/3/2023                   |
| 103 | EAH Inc.  | 605 Willow Road-Menlo Park                      | Menlo Park        | \$22,243     | \$384            | \$384      | 10/21/2021 | 4/21/2024                   |
| 104 | EAH Inc.  | 638 21st Street -Oakland                        | Oakland           | \$18,773     | \$3,824          | \$3,824    | 8/6/2021   | 2/6/2024                    |
| 105 | EAH Inc.  | 875 N. 10th Street (Cornerstone at Japantown)   | San Jose          | \$30,740     |                  | -          | 9/23/2022  | 4/7/2025                    |
| 106 | EAH Inc.  | 990 College AveSt. Helena                       | St. Helena        | \$24,505     | \$866            | \$866      | 6/3/2021   | 12/3/2023                   |
| 107 | EAH Inc.  | Eastern Park Apartments Digital<br>Literacy     | San Francisco     | \$19,856     |                  | -          | 6/3/2021   | 12/3/2023                   |

|     | Recipient          | Project                                     | Location            | Grant Amount | Payments in 2022 | Total Paid | Award Date | Completion Date or Expected |
|-----|--------------------|---------------------------------------------|---------------------|--------------|------------------|------------|------------|-----------------------------|
| 108 | EAH Inc.           | Estrella Vista                              | Emeryville          | \$24,505     |                  | \$4,861    | 9/11/2020  | 3/11/2024                   |
| 109 | EAH Inc.           | Fellowship Plaza                            | Saratoga            | \$24,505     |                  | \$2,723    | 9/11/2020  | 3/11/2024                   |
| 110 | EAH Inc.           | Mackey Terrace                              | Novato              | \$18,850     |                  | \$2,127    | 9/11/2020  | 3/11/2024                   |
| 111 | EAH Inc.           | Markham Plaza I                             | San Jose            | \$24,505     |                  | \$2,723    | 9/11/2020  | 3/11/2024                   |
| 112 | EAH Inc.           | Markham Plaza II                            | San Jose            | \$24,505     |                  | \$2,723    | 9/11/2020  | 3/11/2024                   |
| 113 | EAH Inc.           | Town Park Towers Digital Literacy           | San Jose            | \$19,856     |                  | -          | 6/3/2021   | 12/3/2023                   |
| 114 | EAH Inc.           | Western Park Apartments Digital<br>Literacy | San Francisco       | \$19,856     |                  | -          | 6/3/2021   | 12/3/2023                   |
| 115 | Eden Housing, Inc. | Alta Mira Family                            | Hayward             | \$27,619     | \$5,186          | \$10,705   | 7/12/2019  | 1/12/2023                   |
| 116 | Eden Housing, Inc. | Ashland Village                             | San Leandro         | \$31,419     | \$8,437          | \$13,919   | 7/12/2019  | 1/12/2023                   |
| 117 | Eden Housing, Inc. | Cambrian Center                             | San Jose            | \$34,143     | \$8,967          | \$16,246   | 7/12/2019  | 1/12/2023                   |
| 118 | Eden Housing, Inc. | Central                                     | Contra Costa County | \$54,675.95  |                  | \$-        | 9/23/2022  | 4/4/2025                    |
| 119 | Eden Housing, Inc. | East Bluff                                  | Pinole              | \$30,965     | \$8,959          | \$15,938   | 7/12/2019  | 1/12/2023                   |
| 120 | Eden Housing, Inc. | Eden Issei Terrace                          | Hayward             | \$25,022.50  | \$9,320          | \$14,574   | 7/12/2019  | 1/12/2023                   |
| 121 | Eden Housing, Inc. | Eden Lodge                                  | San Leandro         | \$32,554     | \$6,530          | \$12,046   | 7/12/2019  | 1/12/2023                   |
| 122 | Eden Housing, Inc. | Eden Palms                                  | San Jose            | \$48,217     | \$8,390          | \$13,910   | 7/12/2019  | 1/12/2023                   |
| 123 | Eden Housing, Inc. | Estabrook Place                             | San Leandro         | \$17,932.50  | \$6,384          | \$10,867   | 7/12/2019  | 1/12/2023                   |
| 124 | Eden Housing, Inc. | Ford Road Plaza                             | San Jose            | \$29,376     | \$4,680          | \$10,199   | 7/12/2019  | 1/12/2023                   |
| 125 | Eden Housing, Inc. | Fremont                                     | Alameda County      | \$43,158.25  |                  | -          | 9/23/2022  | 4/4/2025                    |
| 126 | Eden Housing, Inc. | Hayward                                     | Alameda County      | \$65,392.25  |                  | -          | 9/23/2022  | 4/4/2025                    |
| 127 | Eden Housing, Inc. | North Bay                                   | Marin County        | \$60,402.75  |                  | -          | 9/23/2022  | 4/4/2025                    |
| 128 | Eden Housing, Inc. | Rivertown Place                             | Antioch             | \$25,731.50  | \$7,827          | \$13,931   | 7/12/2019  | 1/12/2023                   |
| 129 | Eden Housing, Inc. | San Diego                                   | San Diego           | \$78,759.90  |                  | -          | 9/23/2022  | 4/4/2025                    |
| 130 | Eden Housing, Inc. | San Jose                                    | San Jose            | \$75,152.25  |                  | -          | 9/23/2022  | 4/4/2025                    |

|     | Recipient                                                   | Project                                                                              | Location      | Grant Amount | Payments in 2022 | Total Paid      | Award Date | Completion Date or Expected |
|-----|-------------------------------------------------------------|--------------------------------------------------------------------------------------|---------------|--------------|------------------|-----------------|------------|-----------------------------|
| 131 | Eden Housing, Inc.                                          | Tri-Valley                                                                           | Tri-Valley    | \$64,706.75  |                  | -               | 9/23/2022  | 4/4/2025                    |
| 132 | Eden Housing, Inc.                                          | Virginia Lane                                                                        | Concord       | \$30,057     | \$8,679          | \$15,503        | 7/12/2019  | 1/12/2023                   |
| 133 | Empowering Success Now                                      | Bilingual Digital Literacy                                                           | Fontana       | \$78,397     | \$58,798         | \$78,397        | 12/31/2018 | 6/30/2022                   |
| 134 | EngAGE, Inc. (formerly<br>More than Shelter for<br>Seniors) | EngAGE in Digital Literacy -<br>Cotton's Point Senior Apartments                     | San Clemente  | \$11,608     |                  |                 | 6/5/2020   | 12/5/2023                   |
| 135 | EngAGE, Inc. (formerly<br>More than Shelter for<br>Seniors) | EngAGE in Digital Literacy -<br>Olivera Senior Apartments                            | Pomona        | \$12,372     |                  |                 | 6/5/2020   | 12/5/2023                   |
| 136 | EngAGE, Inc. (formerly<br>More than Shelter for<br>Seniors) | EngAGE in Technology                                                                 | Los Angeles   | \$15,272     |                  |                 | 9/11/2020  | 3/11/2024                   |
| 137 | EngAGE, Inc. (formerly<br>More than Shelter for<br>Seniors) | EngAGE in Technology (Long<br>Beach Senior Arts Colony)                              | Long Beach    | \$14,889     |                  |                 | 9/11/2020  | 3/11/2024                   |
| 138 | Episcopal Community<br>Services of San Francisco            | 1180 4th Street: Digital Literacy in Supportive Housing                              | San Francisco | \$14,180     |                  | <b>\$1,57</b> 0 | 7/12/2019  | 7/31/2023                   |
| 139 | Episcopal Community<br>Services of San Francisco            | Auburn and Minna-Lee: Digital<br>Literacy in Supportive Housing                      | San Francisco | \$10,635     |                  | \$2,659         | 7/12/2019  | 7/31/2023                   |
| 140 | Episcopal Community<br>Services of San Francisco            | The Alder: Digital Literacy in<br>Supportive Housing                                 | San Francisco | \$15,952.50  |                  | \$3,264         | 7/12/2019  | 7/31/2023                   |
| 141 | Episcopal Community<br>Services of San Francisco            | The Crosby: Digital Literacy in Supportive Housing                                   | San Francisco | \$17,725     |                  | \$1,200         | 7/12/2019  | 7/31/2023                   |
| 142 | Episcopal Community<br>Services of San Francisco            | The Elm: Digital Literacy in Supportive Housing                                      | San Francisco | \$10,635     |                  | \$1,312         | 7/12/2019  | 7/31/2023                   |
| 143 | Episcopal Community<br>Services of San Francisco            | The Henry: Digital Literacy in Supportive Housing                                    | San Francisco | \$14,180     |                  | \$2,127         | 7/12/2019  | 7/31/2023                   |
| 144 | Episcopal Community<br>Services of San Francisco            | The Mentone: Digital Literacy in Supportive Housing                                  | San Francisco | \$14,180     |                  | \$1,562         | 7/12/2019  | 7/31/2023                   |
| 145 | Episcopal Community<br>Services of San Francisco            | The Rose and Hillsdale: Digital<br>Literacy in Supportive Housing                    | San Francisco | \$7,090      |                  | \$1,773         | 7/12/2019  | 7/31/2023                   |
| 146 | Every Neighborhood<br>Partnership                           | Fresno Coalition for Digital<br>Inclusion: Every Neighborhood<br>Partnership Project | Fresno        | \$34,053.13  |                  | -               | 9/23/2022  | 3/30/2025                   |

|     | Recipient                                                         | Project                                                                        | Location                                                                                                                                                                                                                                       | Grant Amount | Payments in 2022 | Total Paid | Award Date | Completion Date or Expected |
|-----|-------------------------------------------------------------------|--------------------------------------------------------------------------------|------------------------------------------------------------------------------------------------------------------------------------------------------------------------------------------------------------------------------------------------|--------------|------------------|------------|------------|-----------------------------|
| 147 | EveryoneOn                                                        | Opportunity Connect                                                            | Los Angeles                                                                                                                                                                                                                                    | \$32,154     |                  | -          | 6/3/2021   | 12/3/2023                   |
| 148 | EveryoneOn                                                        | Opportunity Connect                                                            | San Buenventura                                                                                                                                                                                                                                | \$28,936     |                  |            | 6/5/2020   | 12/5/2023                   |
| 149 | EveryoneOn                                                        | Opportunity Connect                                                            | Los Angeles                                                                                                                                                                                                                                    | \$33,615     |                  |            | 9/11/2020  | 3/11/2024                   |
| 150 | EveryoneOn                                                        | Opportunity Connect                                                            | San Jose                                                                                                                                                                                                                                       | \$33,615     |                  |            | 9/11/2020  | 3/11/2024                   |
| 151 | EveryoneOn                                                        | Opportunity Connection                                                         | Stockton                                                                                                                                                                                                                                       | \$32,888     |                  |            | 12/31/2019 | 6/30/2023                   |
| 152 | Exeter Unified School<br>District                                 | Community Learning Center                                                      | Exeter                                                                                                                                                                                                                                         | \$46,759     |                  |            | 6/5/2020   | 12/5/2023                   |
| 153 | Felton Institute dba<br>Family Service Agency of<br>San Francisco | Expanding Digital Literacy for the Aging                                       | San Francisco                                                                                                                                                                                                                                  | \$71,763.78  | \$2,460          | \$2,460    | 6/3/2021   | 12/3/2023                   |
| 154 | Felton Institute dba<br>Family Service Agency of<br>San Francisco | Expanding Digital Literacy for the Aging                                       | San Francisco                                                                                                                                                                                                                                  | \$99,653     |                  | -          | 9/23/2022  | 4/5/2025                    |
| 155 | Felton Institute dba<br>Family Service Agency of<br>San Francisco | The Tech Squad: Connecting Our<br>Disconnected Seniors                         | San Francisco                                                                                                                                                                                                                                  | \$99,715     |                  | \$24,786   | 10/19/2020 | 4/19/2024                   |
| 156 | First Community Housing                                           | Access for All - Campbell                                                      | Campbell                                                                                                                                                                                                                                       | \$25,233     | \$6,231          | \$6,231    | 12/31/2019 | 6/30/2023                   |
| 157 | First Community Housing                                           | Access for All - Morgan Hill                                                   | Morgan Hill                                                                                                                                                                                                                                    | \$27,503     | \$4,751          | \$4,751    | 12/31/2019 | 6/30/2023                   |
| 158 | First Community Housing                                           | Access for All - Mountain View                                                 | Mountain View                                                                                                                                                                                                                                  | \$9,019      | \$4,239          | \$4,239    | 12/31/2019 | 6/30/2023                   |
| 159 | First Community Housing                                           | Access for All - Redwood City                                                  | Redwood City                                                                                                                                                                                                                                   | \$17,969     | \$4,251          | \$4,251    | 12/31/2019 | 6/30/2023                   |
| 160 | First Community Housing                                           | Access for All - San Jose 1                                                    | San Jose                                                                                                                                                                                                                                       | \$10,835     | \$3,408          | \$3,408    | 12/31/2019 | 6/30/2023                   |
| 161 | First Community Housing                                           | Access for All - San Jose 2                                                    | San Jose                                                                                                                                                                                                                                       | \$35,448     | \$5,714          | \$5,714    | 12/31/2019 | 6/30/2023                   |
| 162 | Go Public Schools Fresno                                          | Fresno Coalition for Digital<br>Inclusion: Go Public Schools<br>Fresno Project | Fresno, Clovis, Coalinga,<br>Huron, Laton, Cantua Creek,<br>Caruthers, Del Rey, Firebaugh,<br>Five Points, Fowler, Kerman,<br>Mendota, Orange Cove, Parlier,<br>Raisin City, Reedley, Riverdale,<br>Sanger, San Joaquin, Selma,<br>Tranquility | \$150,000    |                  | -          | 9/23/2022  | 4/24/2025                   |
| 163 | Goodwill of Silicon Valley                                        | Digital Inclusion Program                                                      | San Jose                                                                                                                                                                                                                                       | \$88,400     | \$44,200         | \$66,300   | 9/11/2020  | 3/11/2024                   |

|     | Recipient                         | Project                         | Location                                   | Grant Amount | Payments in 2022 | Total Paid | Award Date | Completion Date or Expected |
|-----|-----------------------------------|---------------------------------|--------------------------------------------|--------------|------------------|------------|------------|-----------------------------|
| 164 | Great Harvest Community<br>Center | Adelanto Elementary District    | Adelanto                                   | \$75,300     | \$11,903         | \$11,903   | 9/23/2022  | 4/3/2025                    |
| 165 | Great Harvest Community<br>Center | Alta Loma District              | Alta Loma                                  | \$74,350     | \$11,903         | \$11,903   | 9/23/2022  | 4/3/2025                    |
| 166 | Great Harvest Community<br>Center | Apple Valley Unified District   | Apple Valley                               | \$75,450     | \$11,903         | \$11,903   | 9/23/2022  | 4/3/2025                    |
| 167 | Great Harvest Community<br>Center | Barstow Unified District        | Barstow                                    | \$76,440     | \$11,903         | \$11,903   | 9/23/2022  | 4/3/2025                    |
| 168 | Great Harvest Community<br>Center | Bear Valley Unified District    | Big Bear Lake                              | \$75,450     | \$11,903         | \$11,903   | 9/23/2022  | 4/3/2025                    |
| 169 | Great Harvest Community<br>Center | Central School District         | Rancho Cucamonga, San<br>Bernardino County | \$73,600     | \$11,903         | \$11,903   | 9/23/2022  | 4/3/2025                    |
| 170 | Great Harvest Community<br>Center | Chaffey Joint Union High School | Ontario                                    | \$74,600     | \$11,903         | \$11,903   | 9/23/2022  | 4/3/2025                    |
| 171 | Great Harvest Community<br>Center | Chino Valley Unified District   | Chino                                      | \$74,700     | \$11,903         | \$11,903   | 9/23/2022  | 4/3/2025                    |
| 172 | Great Harvest Community<br>Center | Colton Joint Unified District   | Colton                                     | \$73,400     | \$11,903         | \$11,903   | 9/23/2022  | 4/3/2025                    |
| 173 | Great Harvest Community<br>Center | Cucamonga District              | Rancho Cucamonga                           | \$74,400     | \$11,903         | \$11,903   | 9/23/2022  | 4/3/2025                    |
| 174 | Great Harvest Community<br>Center | Etiwanda District               | Etiwanda                                   | \$74,050     | \$11,903         | \$11,903   | 9/23/2022  | 4/3/2025                    |
| 175 | Great Harvest Community<br>Center | Fontana Unified District        | Fontana                                    | \$73,800     | \$11,903         | \$11,903   | 9/23/2022  | 4/3/2025                    |
| 176 | Great Harvest Community<br>Center | Helendale District              | Helendale                                  | \$75,300     | \$11,903         | \$11,903   | 9/23/2022  | 4/3/2025                    |
| 177 | Great Harvest Community<br>Center | Hesperia Unified District       | Hesperia                                   | \$74,900     | \$11,903         | \$11,903   | 9/23/2022  | 4/3/2025                    |
| 178 | Great Harvest Community<br>Center | Lucerne Valley Un District      | Lucerne Valley                             | \$75,400     | \$11,903         | \$11,903   | 9/23/2022  | 4/3/2025                    |
| 179 | Great Harvest Community<br>Center | Morongo Unified District        | Twentynine Palms                           | \$77,200     | \$11,903         | \$11,903   | 9/23/2022  | 4/3/2025                    |
| 180 | Great Harvest Community<br>Center | Mountain View District          | Ontario                                    | \$74,400     | \$11,903         | \$11,903   | 9/23/2022  | 4/3/2025                    |

|     | Recipient                         | Project                          | Location             | Grant Amount | Payments in 2022 | Total Paid | Award Date | Completion Date or Expected |
|-----|-----------------------------------|----------------------------------|----------------------|--------------|------------------|------------|------------|-----------------------------|
| 181 | Great Harvest Community<br>Center | Ontario-Montclair District       | Ontario-Montclair    | \$74,350     | \$11,903         | \$11,903   | 9/23/2022  | 4/3/2025                    |
| 182 | Great Harvest Community<br>Center | Oro Grande District              | Oro Grande           | \$75,000     | \$11,903         | \$11,903   | 9/23/2022  | 4/3/2025                    |
| 183 | Great Harvest Community<br>Center | Redlands Unified District        | Redlands             | \$74,050     | \$11,903         | \$11,903   | 9/23/2022  | 4/3/2025                    |
| 184 | Great Harvest Community<br>Center | Rialto Unified District          | Rialto               | \$73,100     | \$11,903         | \$11,903   | 9/23/2022  | 4/3/2025                    |
| 185 | Great Harvest Community<br>Center | Rim of World Un District         | North San Bernardino | \$74,550     | \$11,903         | \$11,903   | 9/23/2022  | 4/3/2025                    |
| 186 | Great Harvest Community<br>Center | San Bernardino City Un District  | San Bernardino       | \$73,200     | \$11,903         | \$11,903   | 9/23/2022  | 4/3/2025                    |
| 187 | Great Harvest Community<br>Center | SBVC Valley College CalWORKs     | San Bernardino       | \$81,700     | \$19,403         | \$19,403   | 9/23/2022  | 4/3/2025                    |
| 188 | Great Harvest Community<br>Center | Silver Valley Unified District   | Yermo                | \$76,100     | \$11,903         | \$11,903   | 9/23/2022  | 4/3/2025                    |
| 189 | Great Harvest Community<br>Center | Snowline Joint Unified District  | Phelan               | \$74,000     | \$11,903         | \$11,903   | 9/23/2022  | 4/3/2025                    |
| 190 | Great Harvest Community<br>Center | Upland Unified District          | Upland               | \$74,000     | \$11,903         | \$11,903   | 9/23/2022  | 4/3/2025                    |
| 191 | Great Harvest Community<br>Center | Victor Elementary District       | Victorville          | \$75,000     | \$11,903         | \$11,903   | 9/23/2022  | 4/3/2025                    |
| 192 | Great Harvest Community<br>Center | Victor Valley Joint Un District  | Victorville          | \$74,900     | \$11,903         | \$11,903   | 9/23/2022  | 4/3/2025                    |
| 193 | Great Harvest Community<br>Center | Yucaipa-Calimesa Joint District  | Yucaipa              | \$74,450     | \$11,903         | \$11,903   | 9/23/2022  | 4/3/2025                    |
| 194 | Hamilton Families                 | Family Digital Literacy          | Antioch              | \$24,823     | \$8,208          | \$11,056   | 9/11/2020  | 3/11/2024                   |
| 195 | Hamilton Families                 | Family Digital Literacy          | San Francisco        | \$24,310     | \$4,911          | \$6,967    | 9/11/2020  | 3/11/2024                   |
| 196 | Hamilton Families                 | Family Digital Literacy          | San Francisco        | \$24,310     | \$5,363          | \$6,936    | 9/11/2020  | 3/11/2024                   |
| 197 | Hartnell College                  | Digital Literacy in Castroville  | Castroville          | \$60,402.45  |                  | \$8,004    | 12/31/2018 | 6/30/2022                   |
| 198 | Hartnell College                  | Digital Literacy in King City    | King City            | \$59,126.80  |                  | \$4,039    | 12/31/2018 | 6/30/2023                   |
| 199 | HomeRise (Community               | Hotel Essex: Digital Literacy in | San Francisco        | \$14,180     | \$2,491          | \$2,491    | 7/3/2020   | 6/24/2024                   |

|     | Recipient                                                   | Project                                                                              | Location                                                       | Grant Amount | Payments in 2022 | Total Paid | Award Date | Completion Date or Expected |
|-----|-------------------------------------------------------------|--------------------------------------------------------------------------------------|----------------------------------------------------------------|--------------|------------------|------------|------------|-----------------------------|
|     | Housing Partnership)                                        | Supportive Housing                                                                   |                                                                |              |                  |            |            |                             |
| 200 | HomeRise (Community<br>Housing Partnership)                 | The Senator Hotel: Digital Literacy in Supportive Housing                            | San Francisco                                                  | \$14,180     | \$1,989          | \$1,989    | 6/5/2020   | 6/24/2024                   |
| 201 | Human Good: Piedmont<br>Gardens                             | Piedmont Gardens Digital Literacy                                                    | Oakland                                                        | \$13,643     |                  | \$3,362    | 7/9/2020   | 1/9/2024                    |
| 202 | human-I-T                                                   | human-I-T Connect                                                                    |                                                                | \$750,525    |                  | \$750,525  | 9/17/2019  | 12/31/2020                  |
| 203 | human-I-T                                                   | human-I-T Connect                                                                    | We service rural and urban cities throughout the entire state. | \$708,560.25 |                  | -          | 6/3/2021   | 12/3/2023                   |
| 204 | human-I-T                                                   | human-I-T Connect (130 Pine Ave)                                                     | Long Beach                                                     | \$68,138     | \$10,660         | \$27,695   | 9/27/2019  | 1/12/2023                   |
| 205 | human-I-T                                                   | human-I-T Connect (200 Spring<br>St.)                                                | Los Angeles                                                    | \$68,138     | \$10,660         | \$27,695   | 9/27/2019  | 1/12/2023                   |
| 206 | human-I-T                                                   | human-I-T Connect (4525 Sheila St.)                                                  | Commerce                                                       | \$68,138     | \$10,660         | \$27,695   | 9/27/2019  | 1/12/2023                   |
| 207 | iFoster, Inc.                                               | Digital Literacy for Foster Youth                                                    |                                                                | \$539,247    |                  | \$134,812  | 2/27/2020  | 8/27/2023                   |
| 208 | Inglewood Public Library -<br>Children's Services           | Inglewood Public Library Digital<br>Literacy Project                                 | Inglewood                                                      | \$19,412     |                  | \$19,412   | 12/31/2018 | 6/1/2021                    |
| 209 | International Children<br>Assistance Network                | California Get Connected<br>Collaborative - ICAN                                     | San Jose                                                       | \$1,680      |                  | -          | 9/23/2022  | 3/30/2025                   |
| 210 | International Children<br>Assistance Network                | California Get Connected<br>Collaborative - ICAN (1)                                 | San Jose                                                       | \$87,898.82  |                  | -          | 9/23/2022  | 3/30/2025                   |
| 211 | Library Foundation of Los<br>Angeles                        | Cybernauts at LAPL                                                                   | Los Angeles                                                    | \$97,750     | \$45,823         | \$45,823   | 7/12/2019  | 1/12/2023                   |
| 212 | Lutheran Social Services<br>(LSS) of Northern<br>California | Mosaica Family Apts: Improving<br>Lives Through Digital Literacy and<br>Access       | San Francisco                                                  | \$23,992     | \$5,998          | \$5,998    | 9/11/2020  | 3/11/2024                   |
| 213 | Lutheran Social Services<br>(LSS) of Northern<br>California | Transition Age Youth Digital<br>Literacy and Job Readiness<br>Training in Sacramento | Sacramento                                                     | \$11,230     |                  |            | 9/11/2020  | 3/11/2024                   |
| 214 | Monument Impact                                             | Conectate y Avanza (Connect and Advance)                                             | Concord                                                        | \$84,297     |                  | \$82,967   | 12/31/2018 | 12/15/2019                  |
| 215 | Monument Impact                                             | Conectate y Avanza (Connect and Advance)                                             | Concord                                                        | \$74,803     | \$70,135         | \$70,135   | 6/5/2020   | 9/30/2021                   |

|     | Recipient                                                    | Project                                                      | Location                                                                                                                       | Grant Amount | Payments in 2022 | Total Paid | Award Date | Completion Date or Expected |
|-----|--------------------------------------------------------------|--------------------------------------------------------------|--------------------------------------------------------------------------------------------------------------------------------|--------------|------------------|------------|------------|-----------------------------|
| 216 | Nevada County<br>Community Library                           | Public Access Upgrade - Penn<br>Valley Library               | Nevada City, Grass Valley,<br>Truckee, Penn Valley                                                                             | \$23,151.94  | \$9,523          | \$22,654   | 12/31/2018 | 6/30/2022                   |
| 217 | Nevada County<br>Community Library                           | Public Access Upgrade - Truckee<br>Library                   | Nevada City, Grass Valley,<br>Truckee, Penn Valley                                                                             | \$19,402.62  | \$3,792          | \$18,667   | 12/31/2018 | 6/30/2022                   |
| 218 | Nevada County<br>Community Library                           | Public Access Upgrade, Grass<br>Valley Library               | Nevada City, Grass Valley,<br>Truckee, Penn Valley                                                                             | \$23,151.94  | \$3,400          | \$20,589   | 12/31/2018 | 6/30/2022                   |
| 219 | Nevada County<br>Community Library                           | Public Access Upgrade, Madelyn<br>Helling Library            | Nevada City, Grass Valley,<br>Truckee, Penn Valley                                                                             | \$20,074.70  | \$3,915          | \$19,552   | 12/31/2018 | 6/30/2022                   |
| 220 | Newstart Housing<br>Corporation                              | Internet for all in Housing Project                          | Bell, Huntington Park, Bell<br>Gardens, Cudahy, Maywood,<br>South Gate, Downey, Pico<br>Rivera, Whittier, Santa Fe<br>Springs, | \$99,502     |                  | -          | 9/23/2022  | 4/3/2025                    |
| 221 | Oakland Adult and Career<br>Education (OACE)                 | Mobile Classroom - Oakland Adult and Career Education (OACE) | Oakland                                                                                                                        | \$8,883      |                  | \$6,662    | 12/31/2018 | 6/30/2022                   |
| 222 | Oakland Unified School<br>District                           | Get Connected Oakland- OUSD<br>District 1 High Schools       | Oakland                                                                                                                        | \$8,737.20   |                  | \$5,833    | 7/12/2019  | 12/31/2020                  |
| 223 | Oakland Unified School<br>District                           | Get Connected Oakland- OUSD<br>District 2 High Schools       | Oakland                                                                                                                        | \$9,853.62   |                  | \$7,953    | 7/12/2019  | 12/31/2020                  |
| 224 | Oakland Unified School<br>District                           | Get Connected Oakland- OUSD<br>District 3 High Schools       | Oakland                                                                                                                        | \$3,171.28   |                  | \$2,377    | 7/12/2019  | 12/31/2020                  |
| 225 | Oakland Unified School<br>District                           | Get Connected Oakland- OUSD<br>District 5 High Schools       | Oakland                                                                                                                        | \$47,655     |                  | \$36,738   | 12/31/2018 | 6/30/2020                   |
| 226 | Oakland Unified School<br>District                           | Get Connected Oakland- OUSD<br>District 6 High Schools       | Oakland                                                                                                                        | \$47,655     |                  | \$36,238   | 12/31/2018 | 6/30/2020                   |
| 227 | Oakland Unified School<br>District                           | Get Connected Oakland- OUSD<br>District 7 High Schools       | Oakland                                                                                                                        | \$47,647     |                  | \$34,930   | 12/31/2018 | 6/30/2020                   |
| 228 | Opportunity Junction                                         | Technology Center                                            | Antioch                                                                                                                        | \$39,243.30  | \$11,505         | \$39,243   | 12/31/2018 | 4/18/2022                   |
| 229 | Parent Institute for<br>Quality Education (PIQE)             | Fresno Coalition for Digital<br>Inclusion: PIQE Project      | Fresno and surrounding rural communities                                                                                       | \$144,000    |                  | -          | 9/23/2022  | 3/26/2025                   |
| 230 | Parent, Family<br>Engagement and<br>Community Services, Inc. | Community Digital Literacy                                   | Downey, CA                                                                                                                     | \$82,890     | \$11,800         | \$11,800   | 12/31/2019 | 6/30/2023                   |

|     | Recipient                                                    | Project                                                   | Location       | Grant Amount | Payments in 2022 | Total Paid | Award Date | Completion Date or Expected |
|-----|--------------------------------------------------------------|-----------------------------------------------------------|----------------|--------------|------------------|------------|------------|-----------------------------|
| 231 | Parent, Family<br>Engagement and<br>Community Services, Inc. | El Monte, CA Community Digital<br>Literacy                | El Monte       | \$52,028     | \$7,530          | \$7,530    | 12/31/2019 | 6/30/2023                   |
| 232 | Parent, Family<br>Engagement and<br>Community Services, Inc. | Fullerton, CA Community Digital<br>Literacy               | Fullerton      | \$52,028     | \$8,029          | \$8,029    | 12/31/2019 | 6/30/2023                   |
| 233 | Parent, Family<br>Engagement and<br>Community Services, Inc. | Montebello, CA Community<br>Digital Literacy              | Montebello     | \$52,028     | \$12,644         | \$12,644   | 12/31/2019 | 6/30/2023                   |
| 234 | Parent, Family<br>Engagement and<br>Community Services, Inc. | Wilmington, CA Community<br>Digital Literacy              | Wilmington, CA | \$52,028     | \$9,795          | \$9,795    | 12/31/2019 | 6/30/2023                   |
| 235 | Prosperity Lab                                               | Digital Equity Lab                                        | San Jose       | \$80,112.50  |                  | -          | 9/23/2022  | 4/20/2025                   |
| 236 | Reading and Beyond                                           | RaB Broadband Access<br>(Mosqueda)                        | Fresno         | \$40,472     |                  | \$2,475    | 12/31/2018 | 8/31/2022                   |
| 237 | Reading and Beyond                                           | RaB Broadband Access 1.0 (N<br>Location)                  | Fresno         | \$40,472     |                  | \$3,261    | 12/31/2018 | 8/31/2022                   |
| 238 | Reading and Beyond                                           | RaB Digital Literacy 1.0<br>(Mosqueda)                    | Fresno         | \$73,639     |                  | \$4,782    | 12/31/2018 | 8/31/2022                   |
| 239 | Reading and Beyond                                           | RaB Digital Literacy 1.0 (N<br>Location)                  | Fresno         | \$73,639     |                  | \$6,027    | 12/31/2018 | 8/31/2022                   |
| 240 | Redwood City Library<br>Foundation                           | DLP/Redwood City Main Library                             | Redwood City   | \$79,488     |                  | \$34,410   | 7/12/2019  | 12/31/2022                  |
| 241 | Redwood City Library<br>Foundation                           | Redwood City Main Library                                 | Redwood City   | \$22,747     |                  | \$7,891    | 7/12/2019  | 12/31/2022                  |
| 242 | San Diego Association of<br>Governments (SANDAG)             | SANDAG Get Connected<br>Program                           | San Diego      | \$150,000    |                  | -          | 9/23/2022  | 4/4/2025                    |
| 243 | San Diego Futures<br>Foundation                              | SDFF Digital Literacy Program                             | San Diego      | \$98,991.70  |                  | \$10,105   | 7/12/2019  | 1/12/2023                   |
| 244 | Satellite Affordable<br>Housing Associates                   | Satellite St. Andrew's Manor, LLC, and 3268 San Pablo, LP | Oakland        | \$50,000     |                  | -          | 9/23/2022  | 3/26/2025                   |
| 245 | ScholarMatch                                                 | Project Connect                                           | San Francisco  | \$94,962.50  |                  | \$94,962   | 12/31/2018 | 6/30/2020                   |
| 246 | Self-Help Enterprises (SHE)                                  | Almond Court                                              | Wasco          | \$22,324.50  | \$11,622         | \$11,622   | 7/12/2019  | 1/12/2023                   |

|     | Recipient                                      | Project                                                       | Location      | Grant Amount | Payments in 2022 | Total Paid | Award Date | Completion Date or Expected |
|-----|------------------------------------------------|---------------------------------------------------------------|---------------|--------------|------------------|------------|------------|-----------------------------|
| 247 | Self-Help Enterprises (SHE)                    | Goshen Village                                                | Goshen        | \$32,250.50  | \$12,299         | \$12,299   | 7/12/2019  | 1/12/2023                   |
| 248 | Self-Help Enterprises (SHE)                    | Parksdale Village 2                                           | Madera        | \$26,578.50  | \$13,884         | \$13,884   | 7/12/2019  | 1/12/2023                   |
| 249 | Self-Help Enterprises (SHE)                    | Sand Creek                                                    | Orosi         | \$30,832.50  | \$10,114         | \$10,114   | 7/12/2019  | 1/12/2023                   |
| 250 | Sigma Beta Xi, Inc.                            | Digital Divide Outreach                                       | Moreno Valley | \$59,883     | \$32,416         | \$47,387   | 12/31/2019 | 6/30/2023                   |
| 251 | Sikh Gurdwara San Jose                         | Gurdwara Digital Inclusion                                    | San Jose      | \$25,843     |                  |            | 6/5/2020   | 12/5/2023                   |
| 252 | SoLa I CAN Foundation                          | SURGE: Technology &<br>Entrepreneurship Development<br>Center | Los Angeles   | \$82,750     | \$17,330         | \$17,330   | 9/11/2020  | 3/11/2024                   |
| 253 | SoLa I CAN Foundation                          | SURGE: Technology &<br>Entrepreneurship Development<br>Center | Los Angeles   | \$87,081     | \$21,250         | \$21,250   | 9/11/2020  | 3/11/2024                   |
| 254 | Southeast Community<br>Development Corporation | Barrio Action Tech Center -<br>Broadband Access               | Los Angeles   | \$41,650     |                  |            | 6/5/2020   | 12/5/2023                   |
| 255 | Southeast Community<br>Development Corporation | Barrio Action Tech Center - Digital<br>Literacy               | Los Angeles   | \$72,640     |                  |            | 6/5/2020   | 12/5/2023                   |
| 256 | Southeast Community<br>Development Corporation | Bell Gardens Tech Center-<br>Broadband Access                 | Bell Gardens  | \$41,650     |                  |            | 6/5/2020   | 12/5/2023                   |
| 257 | Southeast Community<br>Development Corporation | Bell Gardens Tech Center-Digital<br>Literacy                  | Bell Gardens  | \$72,640     |                  |            | 6/5/2020   | 12/5/2023                   |
| 258 | Southeast Community<br>Development Corporation | Bell Tech Center-Broadband                                    | Bell          | \$12,685     | \$1,903          | \$12,685   | 12/31/2018 | 6/30/2022                   |
| 259 | Southeast Community<br>Development Corporation | Bell Tech Center-Digital Literacy                             | Bell          | \$83,465.50  | \$40,254         | \$83,466   | 12/31/2018 | 6/30/2022                   |
| 260 | Southeast Community<br>Development Corporation | Cudahy Tech Center - Broadband<br>Access                      | Cudahy        | \$41,650     |                  |            | 6/5/2020   | 12/5/2023                   |
| 261 | Southeast Community Development Corporation    | Cudahy Tech Center - Digital<br>Literacy                      | Cudahy        | \$72,640     |                  |            | 6/5/2020   | 12/5/2023                   |
| 262 | Southeast Community Development Corporation    | Whittier Tech Center-Broadband<br>Access                      | Whittier      | \$12,685     | \$1,903          | \$12,685   | 12/31/2018 | 6/30/2022                   |
| 263 | Southeast Community<br>Development Corporation | Whittier Tech Center-Digital<br>Literacy                      | Whittier      | \$83,465.50  | \$37,277         | \$77,708   | 12/31/2018 | 6/30/2022                   |

|     | Recipient                                                                 | Project                                                       | Location      | Grant Amount | Payments in 2022 | Total Paid | Award Date | Completion Date or Expected |
|-----|---------------------------------------------------------------------------|---------------------------------------------------------------|---------------|--------------|------------------|------------|------------|-----------------------------|
| 264 | Step Up and Do<br>Something, Inc!                                         | San Jose ON                                                   | San Jose      | \$99,000     |                  | -          | 9/23/2022  | 3/30/2025                   |
| 265 | Tabernacle Community Development Corporation                              | Westside Courts Digital Bridge                                | San Francisco | \$18,850     | \$5,801          | \$8,566    | 7/12/2019  | 1/12/2023                   |
| 266 | Tech Exchange (fiscally<br>sponsored by Oakland<br>Public Education Fund) | Tech Exchange: Call Center<br>Broadband Signups               | Oakland       | \$51,250     |                  | -          | 9/23/2022  | 4/13/2025                   |
| 267 | Tech Exchange (fiscally<br>sponsored by Oakland<br>Public Education Fund) | Tech Exchange: Oakland<br>Broadband Access at the Tech Hub    | Oakland       | \$116,000    |                  | -          | 9/23/2022  | 4/13/2025                   |
| 268 | Tech Exchange (fiscally<br>sponsored by Oakland<br>Public Education Fund) | Tech Exchange: Oakland Digital<br>Literacy                    | Oakland       | \$77,700     |                  | -          | 9/23/2022  | 4/13/2025                   |
| 269 | Tech Exchange (fiscally<br>sponsored by Oakland<br>Public Education Fund) | Tech Exchange: San Jose Digital<br>Literacy                   | San Jose      | \$135,400    |                  | -          | 9/23/2022  | 4/13/2025                   |
| 270 | Tech Exchange (fiscally<br>sponsored by Oakland<br>Public Education Fund) | Tech Hub                                                      | Oakland       | \$97,750     | \$95,658         | \$97,750   | 12/31/2018 | 9/30/2021                   |
| 271 | The San Jose Public<br>Library Foundation                                 | Access San Jose                                               | San Jose      | \$46,320     | \$34,740         | \$46,320   | 9/11/2020  | 4/1/2022                    |
| 272 | The San Jose Public<br>Library Foundation                                 | Access San Jose                                               | San Jose      | \$68,803     | \$39,030         | \$56,231   | 9/11/2020  | 3/11/2024                   |
| 273 | UNDA Digital Movement                                                     | Digital Literacy Toolkits No. 1,2,3                           | Los Angeles   | \$77,292.20  | -                | \$34,304   | 7/12/2019  | *                           |
| 274 | United Ways of California                                                 | Connecting Californians to<br>Affordable, High-Speed Internet | Various       | \$1,414,725  | \$158,207        | \$391,111  | 9/12/2019  | 3/12/2023                   |
| 275 | Ventura Unified School<br>District (VUSD)                                 | Internet Empowerment                                          | Ventura       | \$42,063     |                  |            | 6/5/2020   | 12/5/2023                   |
| 276 | Vermont Slauson Local<br>Development Corporation                          | VSEDC Digital Project                                         | Los Angeles   | \$56,798     | \$18,323         | \$18,323   | 6/5/2020   | 12/5/2023                   |
| 277 | Vietnamese American<br>Community Center of the<br>East Bay (VACCEB)       | Vietnamese Community Digital<br>Equity                        | Oakland       | \$109,081    | \$33,891         | \$93,600   | 3/19/2019  | 12/1/2021                   |
| 278 | Vietnamese Voluntary<br>Foundation                                        | VIVO Computer Training for<br>Broadband Access                | San Jose      | \$64,793     | \$30,648         | \$30,648   | 9/11/2020  | 3/11/2024                   |

|     | Recipient                                                                   | Project                                                              | Location       | Grant Amount    | Payments in 2022 | Total Paid  | Award Date | Completion Date or Expected |
|-----|-----------------------------------------------------------------------------|----------------------------------------------------------------------|----------------|-----------------|------------------|-------------|------------|-----------------------------|
| 279 | Vivalon                                                                     | Vivalon Talking Tech                                                 | San Rafael, CA | \$130,602.70    |                  | -           | 9/23/2022  | 3/27/2025                   |
| 280 | Wintriss Technical Schools<br>Inc. dba The League of<br>Amazing Programmers | Gen-Connect Digital Literacy<br>Project                              | San Diego      | \$53,584        |                  |             | 9/11/2020  | 3/11/2024                   |
| 281 | WISE & Healthy Aging                                                        | WISE Connections                                                     | Santa Monica   | \$99,451.70     | \$18,967         | \$18,967    | 6/3/2021   | 4/30/2024                   |
| 282 | Women's Audio Mission                                                       | Girls on the Mic: Digital Literacy<br>&Technology Training for Girls | Oakland        | \$77,550        |                  | \$77,550    | 12/31/2018 | 3/1/2021                    |
| 283 | YMCA of Greater Long<br>Beach ò Community<br>Development                    | Youth Institute - Tech Tutor                                         | Long Beach     | \$62,335        | \$53,483         | \$53,483    | 7/12/2019  | 1/12/2023                   |
|     | *Grant Rescinded                                                            |                                                                      | Total:         | \$22,669,344.88 | \$2,112,746      | \$9,893,835 |            |                             |

# Attachment F: Adoption Account Digital Literacy Projects Status as of December 2022

Note: All Digital Literacy projects listed are those approved since inception in 2018 up to December 30, 2022. Grantees were requested to report to the CPUC the expected benefits of each project up to and including CY 2022.

|    | Recipient                                         | Project                                                        | Assumed<br>Project Start<br>Date* | Status  | Number of<br>New<br>Broadband<br>Subscriptions | Number of<br>People Who<br>Have<br>Completed<br>Training | Number of<br>Projected<br>Subscriptions<br>per Project | Number of<br>Projected<br>Participants per<br>Project |
|----|---------------------------------------------------|----------------------------------------------------------------|-----------------------------------|---------|------------------------------------------------|----------------------------------------------------------|--------------------------------------------------------|-------------------------------------------------------|
| 1  | Black Men Speak & Men of<br>Color                 | Digital Health Program                                         | 10/4/2022                         | Ongoing |                                                |                                                          | 25                                                     | 100                                                   |
| 2  | Burbank Housing<br>Management Corporation         | Senior Connection Initiative - Bell Manor Sr. Apartments.      | 6/3/2021                          | Ongoing |                                                | 23                                                       | 15                                                     | 50                                                    |
| 3  | Burbank Housing<br>Management Corporation         | Senior Connection Initiative - Cabernet<br>Sr. Apartments      | 6/3/2021                          | Ongoing |                                                |                                                          | 2                                                      | 10                                                    |
| 4  | Burbank Housing<br>Management Corporation         | Senior Connection Initiative - Charles<br>Street Village       | 6/3/2021                          | Ongoing |                                                | 19                                                       | 8                                                      | 30                                                    |
| 5  | Burbank Housing<br>Management Corporation         | Senior Connection Initiative - Fitch Mt. Sr. Apartments.       | 6/3/2021                          | Ongoing |                                                | 22                                                       | 5                                                      | 40                                                    |
| 6  | Burbank Housing<br>Management Corporation         | Senior Connection Initiative - Oak Ridge<br>Sr. Apartments     | 6/3/2021                          | Ongoing |                                                | 11                                                       | 5                                                      | 20                                                    |
| 7  | Burbank Housing<br>Management Corporation         | Senior Connection Initiative - Park Land<br>Sr. Apartments     | 6/3/2021                          | Ongoing |                                                | 6                                                        | 3                                                      | 15                                                    |
| 8  | Burbank Housing<br>Management Corporation         | Senior Connection Initiative - Sonoma<br>Creek Sr. Apartments  | 6/3/2021                          | Ongoing |                                                | 6                                                        | 5                                                      | 20                                                    |
| 9  | Burbank Housing<br>Management Corporation         | Senior Connection Initiative - Village<br>Green Sr. Apartments | 6/3/2021                          | Ongoing |                                                | 12                                                       | 5                                                      | 20                                                    |
| 10 | Burbank Housing<br>Management Corporation         | Senior Connection Initiative - Vinecrest Sr. Apartments.       | 6/3/2021                          | Ongoing |                                                | 28                                                       | 10                                                     | 35                                                    |
| 11 | California State University,<br>Fresno Foundation | Fresno State Parent University - Del<br>Norte County           | 10/21/2022                        | Ongoing |                                                |                                                          | 30                                                     | 300                                                   |
| 12 | California State University,<br>Fresno Foundation | Fresno State Parent University – Fresno<br>County              | 12/31/2018                        | Ongoing | 45                                             | 51                                                       | 40                                                     | 160                                                   |
| 13 | California State University,<br>Fresno Foundation | Fresno State Parent University - Fresno<br>County              | 6/5/2020                          | Ongoing | 46                                             | 165                                                      | 30                                                     | 240                                                   |
| 14 | California State University,<br>Fresno Foundation | Fresno State Parent University - Glenn<br>County               | 10/21/2022                        | Ongoing |                                                |                                                          | 30                                                     | 300                                                   |

|    | Recipient                                         | Project                                                | Assumed<br>Project Start<br>Date* | Status  | Number of<br>New<br>Broadband<br>Subscriptions | Number of<br>People Who<br>Have<br>Completed<br>Training | Number of<br>Projected<br>Subscriptions<br>per Project | Number of<br>Projected<br>Participants per<br>Project |
|----|---------------------------------------------------|--------------------------------------------------------|-----------------------------------|---------|------------------------------------------------|----------------------------------------------------------|--------------------------------------------------------|-------------------------------------------------------|
| 15 | California State University,<br>Fresno Foundation | Fresno State Parent University -<br>Humboldt County    | 10/21/2022                        | Ongoing |                                                |                                                          | 30                                                     | 300                                                   |
| 16 | California State University,<br>Fresno Foundation | Fresno State Parent University - Imperial County       | 10/21/2022                        | Ongoing |                                                |                                                          | 30                                                     | 300                                                   |
| 17 | California State University,<br>Fresno Foundation | Fresno State Parent University – Kern<br>County        | 12/31/2018                        | Ongoing | 4                                              | 210                                                      | 40                                                     | 160                                                   |
| 18 | California State University,<br>Fresno Foundation | Fresno State Parent University - Kern<br>County        | 6/5/2020                          | Ongoing | 7                                              | 230                                                      | 30                                                     | 240                                                   |
| 19 | California State University,<br>Fresno Foundation | Fresno State Parent University – Kings<br>County       | 12/31/2018                        | Ongoing | 17                                             | 188                                                      | 40                                                     | 160                                                   |
| 20 | California State University,<br>Fresno Foundation | Fresno State Parent University - Kings<br>County       | 6/5/2020                          | Ongoing | 5                                              | 71                                                       | 30                                                     | 240                                                   |
| 21 | California State University,<br>Fresno Foundation | Fresno State Parent University - Lake<br>County        | 10/21/2022                        | Ongoing |                                                |                                                          | 30                                                     | 300                                                   |
| 22 | California State University,<br>Fresno Foundation | Fresno State Parent University – Madera<br>County      | 12/31/2018                        | Ongoing | 20                                             | 26                                                       | 40                                                     | 160                                                   |
| 23 | California State University,<br>Fresno Foundation | Fresno State Parent University - Madera<br>County      | 6/5/2020                          | Ongoing | 6                                              |                                                          | 30                                                     | 240                                                   |
| 24 | California State University,<br>Fresno Foundation | Fresno State Parent University –<br>Mariposa County    | 6/5/2020                          | Ongoing | 1                                              |                                                          | 30                                                     | 240                                                   |
| 25 | California State University,<br>Fresno Foundation | Fresno State Parent University – Merced<br>County      | 12/31/2018                        | Ongoing | 8                                              | 26                                                       | 40                                                     | 160                                                   |
| 26 | California State University,<br>Fresno Foundation | Fresno State Parent University - Merced<br>County      | 6/5/2020                          | Ongoing | 26                                             |                                                          | 30                                                     | 240                                                   |
| 27 | California State University,<br>Fresno Foundation | Fresno State Parent University -<br>Monterey County    | 6/5/2020                          | Ongoing | 5                                              | 15                                                       | 30                                                     | 240                                                   |
| 28 | California State University,<br>Fresno Foundation | Fresno State Parent University – San<br>Benito County  | 6/5/2020                          | Ongoing | 1                                              | 3                                                        | 30                                                     | 240                                                   |
| 29 | California State University,<br>Fresno Foundation | Fresno State Parent University – San<br>Joaquin County | 12/31/2018                        | Ongoing | 9                                              | 77                                                       | 40                                                     | 160                                                   |
| 30 | California State University,<br>Fresno Foundation | Fresno State Parent University - San<br>Joaquin County | 6/5/2020                          | Ongoing | 5                                              |                                                          | 30                                                     | 240                                                   |

|    | Recipient                                         | Project                                                                                    | Assumed<br>Project Start<br>Date* | Status    | Number of<br>New<br>Broadband<br>Subscriptions | Number of<br>People Who<br>Have<br>Completed<br>Training | Number of<br>Projected<br>Subscriptions<br>per Project | Number of<br>Projected<br>Participants per<br>Project |
|----|---------------------------------------------------|--------------------------------------------------------------------------------------------|-----------------------------------|-----------|------------------------------------------------|----------------------------------------------------------|--------------------------------------------------------|-------------------------------------------------------|
| 31 | California State University,<br>Fresno Foundation | Fresno State Parent University – San Luis<br>Obispo County                                 | 6/5/2020                          | Ongoing   | 2                                              |                                                          | 30                                                     | 240                                                   |
| 32 | California State University,<br>Fresno Foundation | Fresno State Parent University - Siskiyou<br>County                                        | 10/21/2022                        | Ongoing   |                                                |                                                          | 30                                                     | 300                                                   |
| 33 | California State University,<br>Fresno Foundation | Fresno State Parent University –<br>Stanislaus County                                      | 12/31/2018                        | Ongoing   | 3                                              | 53                                                       | 40                                                     | 160                                                   |
| 34 | California State University,<br>Fresno Foundation | Fresno State Parent University -<br>Stanislaus County                                      | 6/5/2020                          | Ongoing   | 4                                              |                                                          | 30                                                     | 240                                                   |
| 35 | California State University,<br>Fresno Foundation | Fresno State Parent University - Tehama<br>County                                          | 10/21/2022                        | Ongoing   |                                                |                                                          | 30                                                     | 300                                                   |
| 36 | California State University,<br>Fresno Foundation | Fresno State Parent University - Trinity<br>County                                         | 10/21/2022                        | Ongoing   |                                                |                                                          | 30                                                     | 300                                                   |
| 37 | California State University,<br>Fresno Foundation | Fresno State Parent University – Tulare<br>County                                          | 12/31/2018                        | Ongoing   | 14                                             | 13                                                       | 40                                                     | 160                                                   |
| 38 | California State University,<br>Fresno Foundation | Fresno State Parent University - Tulare<br>County                                          | 6/5/2020                          | Ongoing   | 29                                             | 128                                                      | 30                                                     | 240                                                   |
| 39 | California State University,<br>Fresno Foundation | Fresno State Parent University -<br>Tuolumne County                                        | 6/5/2020                          | Ongoing   | 2                                              |                                                          | 30                                                     | 240                                                   |
| 40 | Canal Alliance                                    | Canal Alliance Adult Education English<br>as a Second Language Digital Literacy<br>Program | 9/27/2022                         | Ongoing   |                                                |                                                          |                                                        | 225                                                   |
| 41 | Catholic Charities of Los<br>Angeles, Inc.        | Digital Education Center                                                                   | 12/31/2018                        | Completed | 0                                              | 311                                                      | 250                                                    | 250                                                   |
| 42 | Center for Elders'<br>Independence                | Digital Equity for Seniors-Berkeley                                                        | 7/12/2019                         | Ongoing   | 16                                             | 48                                                       |                                                        | 96                                                    |
| 43 | Center for Elders'<br>Independence                | Digital Equity for Seniors-Concord                                                         | 7/12/2019                         | Ongoing   | 1                                              | 47                                                       |                                                        | 78                                                    |
| 44 | Center for Elders'<br>Independence                | Digital Equity for Seniors-Guardian                                                        | 7/12/2019                         | Ongoing   | 6                                              | 18                                                       |                                                        | 57                                                    |
| 45 | Center for Elders'<br>Independence                | Digital Equity for Seniors-Josie Barrow                                                    | 7/12/2019                         | Ongoing   | 11                                             | 38                                                       |                                                        | 63                                                    |
| 46 | Center for Elders'<br>Independence                | Digital Equity for Seniors-San Leandro                                                     | 7/12/2019                         | Ongoing   | 12                                             | 38                                                       |                                                        | 78                                                    |

|    | Recipient                                    | Project                                                       | Assumed<br>Project Start<br>Date* | Status  | Number of<br>New<br>Broadband<br>Subscriptions | Number of<br>People Who<br>Have<br>Completed<br>Training | Number of<br>Projected<br>Subscriptions<br>per Project | Number of<br>Projected<br>Participants per<br>Project |
|----|----------------------------------------------|---------------------------------------------------------------|-----------------------------------|---------|------------------------------------------------|----------------------------------------------------------|--------------------------------------------------------|-------------------------------------------------------|
| 47 | Center for Elders'<br>Independence           | Digital Equity for Seniors-San Pablo                          | 7/12/2019                         | Ongoing | 25                                             | 70                                                       |                                                        | 93                                                    |
| 48 | Christian Church Homes                       | Beth Eden Housing                                             | 12/31/2019                        | Ongoing |                                                | 26                                                       |                                                        | 33                                                    |
| 49 | Christian Church Homes                       | Garfield Park Village                                         | 7/12/2019                         | Ongoing |                                                | 6                                                        | 38                                                     | 58                                                    |
| 50 | Christian Church Homes                       | JL Richard & Irene Cooper Terrace                             | 12/31/2019                        | Ongoing |                                                | 51                                                       |                                                        | 59                                                    |
| 51 | Christian Church Homes                       | Percy Abrams & Sister Thea Bowman<br>Manor                    | 12/31/2019                        | Ongoing |                                                | 12                                                       |                                                        | 53                                                    |
| 52 | Christian Church Homes                       | Plaza De Las Flores                                           | 7/12/2019                         | Ongoing |                                                | 8                                                        | 53                                                     | 80                                                    |
| 53 | Christian Church Homes                       | Providence Senior Housing                                     | 7/12/2019                         | Ongoing |                                                | 23                                                       | 27                                                     | 41                                                    |
| 54 | Christian Church Homes                       | Roy C Nichols Housing                                         | 7/12/2019                         | Ongoing |                                                | 5                                                        | 6                                                      | 10                                                    |
| 55 | Christian Church Homes                       | Saint Mary's Garden                                           | 7/12/2019                         | Ongoing |                                                | 20                                                       | 46                                                     | 69                                                    |
| 56 | Christian Church Homes                       | Southlake                                                     | 7/12/2019                         | Ongoing |                                                | 17                                                       | 60                                                     | 92                                                    |
| 57 | City Of Oakland Human<br>Services Department | East Oakland Seniors Digital Inclusion                        | 7/12/2019                         | Ongoing |                                                | 19                                                       |                                                        | 56                                                    |
| 58 | City Of Oakland Human<br>Services Department | West Oakland Seniors Digital Inclusion                        | 7/12/2019                         | Ongoing |                                                |                                                          |                                                        | 56                                                    |
| 59 | City of San Leandro                          | San Leandro Main Library Digital<br>Inclusion Program         | 6/3/2021                          | Ongoing | 4                                              | 61                                                       | 100                                                    | 83                                                    |
| 60 | City of San Leandro                          | San Leandro Manor Branch Library<br>Digital Inclusion Program | 6/3/2021                          | Ongoing |                                                | 23                                                       | 50                                                     | 56                                                    |
| 61 | City of South San Francisco                  | South San Francisco Digital Literacy<br>Project               | 5/11/2020                         | Ongoing |                                                | 92                                                       |                                                        | 135                                                   |
| 62 | City of Sunnyvale                            | Latino Digital Literacy-Bishop<br>Elementary School           | 12/31/2018                        | Ongoing | 36                                             | 78                                                       | 50                                                     | 125                                                   |
| 63 | City of Sunnyvale                            | Latino Digital Literacy-Columbia Middle<br>School             | 12/31/2018                        | Ongoing | 20                                             | 83                                                       | 50                                                     | 125                                                   |
| 64 | City of Sunnyvale                            | Latino Digital Literacy-Ellis Elementary<br>School            | 12/31/2018                        | Ongoing | 15                                             | 64                                                       | 50                                                     | 75                                                    |
| 65 | City of Sunnyvale                            | Latino Digital Literacy-Lakewood<br>Elementary School         | 12/31/2018                        | Ongoing | 18                                             | 54                                                       | 50                                                     | 75                                                    |
| 66 | City of Sunnyvale                            | Latino Digital Literacy-San Miguel<br>Elementary School       | 12/31/2018                        | Ongoing | 22                                             | 76                                                       | 50                                                     | 125                                                   |

|    | Recipient                                                                           | Project                                                      | Assumed<br>Project Start<br>Date* | Status    | Number of<br>New<br>Broadband<br>Subscriptions | Number of<br>People Who<br>Have<br>Completed<br>Training | Number of<br>Projected<br>Subscriptions<br>per Project | Number of<br>Projected<br>Participants per<br>Project |
|----|-------------------------------------------------------------------------------------|--------------------------------------------------------------|-----------------------------------|-----------|------------------------------------------------|----------------------------------------------------------|--------------------------------------------------------|-------------------------------------------------------|
| 67 | City of Sunnyvale                                                                   | Latino Digital Literacy-Vargas<br>Elementary School          | 12/31/2018                        | Ongoing   | 28                                             | 82                                                       | 50                                                     | 125                                                   |
| 68 | Coachella Valley Housing<br>Coalition                                               | Computer Literacy & Technology<br>Training - Pueblo Nuevo    | 12/31/2019                        | Ongoing   |                                                | 6                                                        |                                                        | 30                                                    |
| 69 | Coachella Valley Housing<br>Coalition                                               | Computer Literacy & Technology<br>Training - Vila Hermosa    | 12/31/2019                        | Ongoing   |                                                | 7                                                        |                                                        | 40                                                    |
| 70 | Community Bridges                                                                   | Bridging the Digital Divide                                  | 7/12/2019                         | Completed |                                                | 80                                                       | 40                                                     | 80                                                    |
| 71 | Compass Family Services                                                             | Compass Family Digital Inclusion                             | 6/5/2020                          | Ongoing   | 38                                             | 65                                                       |                                                        | 70                                                    |
| 72 | County of Sonoma - Human<br>Services Department - West<br>County Community Services | Bridging the Digital Gap Among Older<br>Adults - Guerneville | 6/3/2021                          | Ongoing   |                                                | 34                                                       |                                                        | 67                                                    |
| 73 | Curry Senior Center                                                                 | Connected At Home                                            | 7/12/2019                         | Completed | 54                                             | 95                                                       | 66                                                     | 72                                                    |
| 74 | Delivering Innovation in<br>Supportive Housing (DISH),<br>a Project of Tides        | DISH Supportive Housing Digital<br>Literacy Program-Camelot  | 9/11/2020                         | Ongoing   | 2                                              | 25                                                       |                                                        | 45                                                    |
| 75 | Delivering Innovation in<br>Supportive Housing (DISH),<br>a Project of Tides        | DISH Supportive Housing Digital<br>Literacy Program-Star     | 6/5/2020                          | Ongoing   | 5                                              | 20                                                       |                                                        | 45                                                    |
| 76 | EAH Inc.                                                                            | 100 Kings Circle-Cloverdale                                  | 6/3/2021                          | Ongoing   | 30                                             | 26                                                       | 10                                                     | 65                                                    |
| 77 | EAH Inc.                                                                            | 100 Ned's Way-Tiburon                                        | 10/21/2021                        | Ongoing   | 5                                              | 22                                                       |                                                        | 50                                                    |
| 78 | EAH Inc.                                                                            | 1000 El Camino Real (Gateway Santa<br>Clara)                 | 10/7/2022                         | Ongoing   |                                                |                                                          | 5                                                      | 35                                                    |
| 79 | EAH Inc.                                                                            | 1101 Carver Road (Archway Commons I)                         | 10/7/2022                         | Ongoing   |                                                |                                                          | 5                                                      | 30                                                    |
| 80 | EAH Inc.                                                                            | 1275 South Winery Avenue (Summer Park)                       | 10/7/2022                         | Ongoing   |                                                |                                                          | 5                                                      | 50                                                    |
| 81 | EAH Inc.                                                                            | 1535 W. San Carlos Street-San Jose                           | 6/3/2021                          | Ongoing   | 5                                              | 28                                                       | 10                                                     | 65                                                    |
| 82 | EAH Inc.                                                                            | 16170 Monterey Road-Morgan Hill                              | 8/6/2021                          | Ongoing   | 20                                             | 10                                                       |                                                        | 39                                                    |
| 83 | EAH Inc.                                                                            | 164 N San Pedro Road-San Rafael                              | 6/3/2021                          | Ongoing   | 5                                              | 8                                                        | 10                                                     | 60                                                    |
| 84 | EAH Inc.                                                                            | 1777 Newbury Drive-San Jose                                  | 6/3/2021                          | Ongoing   | 5                                              | 36                                                       | 10                                                     | 65                                                    |
| 85 | EAH Inc.                                                                            | 235 E. Dunne Avenue-Morgan Hill                              | 6/3/2021                          | Ongoing   | 4                                              | 10                                                       | 10                                                     | 39                                                    |
| 86 | EAH Inc.                                                                            | 2738 Kollmar Avenue (Taylor Oaks)                            | 10/7/2022                         | Ongoing   |                                                |                                                          | 5                                                      | 40                                                    |

|     | Recipient          | Project                                         | Assumed<br>Project Start<br>Date* | Status  | Number of<br>New<br>Broadband<br>Subscriptions | Number of<br>People Who<br>Have<br>Completed<br>Training | Number of<br>Projected<br>Subscriptions<br>per Project | Number of<br>Projected<br>Participants per<br>Project |
|-----|--------------------|-------------------------------------------------|-----------------------------------|---------|------------------------------------------------|----------------------------------------------------------|--------------------------------------------------------|-------------------------------------------------------|
| 87  | EAH Inc.           | 355 Race Street-San Jose                        | 6/3/2021                          | Ongoing | 2                                              | 28                                                       | 10                                                     | 65                                                    |
| 88  | EAH Inc.           | 37 Miwok Way-Mill Valley                        | 10/21/2021                        | Ongoing | 5                                              | 13                                                       |                                                        | 50                                                    |
| 89  | EAH Inc.           | 4838 East Laurel Ave. (Arbor Court)             | 10/7/2022                         | Ongoing |                                                |                                                          | 2                                                      | 20                                                    |
| 90  | EAH Inc.           | 500 W. Linwood Ave Phase I (Avena<br>Bella I)   | 10/7/2022                         | Ongoing |                                                |                                                          | 5                                                      | 30                                                    |
| 91  | EAH Inc.           | 500 W. Linwood Ave Phase II (Avena Bella II)    | 10/7/2022                         | Ongoing |                                                |                                                          | 5                                                      | 30                                                    |
| 92  | EAH Inc.           | 5004 Hartnett Ave. (Crescent Park)              | 10/7/2022                         | Ongoing |                                                |                                                          | 5                                                      | 50                                                    |
| 93  | EAH Inc.           | 5450 DeMarcus Blvd. (Camellia Place)            | 10/7/2022                         | Ongoing |                                                |                                                          | 5                                                      | 50                                                    |
| 94  | EAH Inc.           | 600 A Street P.O. Box 1055-Pt. Reyes<br>Station | 6/3/2021                          | Ongoing | 7                                              | 11                                                       | 10                                                     | 24                                                    |
| 95  | EAH Inc.           | 605 Willow Road-Menlo Park                      | 10/21/2021                        | Ongoing | 5                                              | 15                                                       |                                                        | 59                                                    |
| 96  | EAH Inc.           | 638 21st Street -Oakland                        | 8/6/2021                          | Ongoing | 8                                              | 17                                                       |                                                        | 50                                                    |
| 97  | EAH Inc.           | 875 N. 10th Street (Cornerstone at Japantown)   | 10/7/2022                         | Ongoing |                                                |                                                          | 5                                                      | 40                                                    |
| 98  | EAH Inc.           | 990 College AveSt. Helena                       | 6/3/2021                          | Ongoing | 8                                              | 11                                                       | 10                                                     | 65                                                    |
| 99  | EAH Inc.           | Eastern Park Apartments Digital Literacy        | 6/3/2021                          | Ongoing | 0                                              | 15                                                       | 0                                                      | 50                                                    |
| 100 | EAH Inc.           | Estrella Vista                                  | 9/11/2020                         | Ongoing | 10                                             | 42                                                       |                                                        | 65                                                    |
| 101 | EAH Inc.           | Fellowship Plaza                                | 9/11/2020                         | Ongoing | 15                                             | 64                                                       |                                                        | 65                                                    |
| 102 | EAH Inc.           | Mackey Terrace                                  | 9/11/2020                         | Ongoing | 5                                              | 30                                                       |                                                        | 50                                                    |
| 103 | EAH Inc.           | Markham Plaza I                                 | 9/11/2020                         | Ongoing | 5                                              | 41                                                       |                                                        | 65                                                    |
| 104 | EAH Inc.           | Markham Plaza II                                | 9/11/2020                         | Ongoing | 5                                              | 26                                                       |                                                        | 65                                                    |
| 105 | EAH Inc.           | Town Park Towers Digital Literacy               | 6/3/2021                          | Ongoing | 3                                              | 60                                                       |                                                        | 50                                                    |
| 106 | EAH Inc.           | Western Park Apartments Digital<br>Literacy     | 6/3/2021                          | Ongoing |                                                | 27                                                       |                                                        | 50                                                    |
| 107 | Eden Housing, Inc. | Alta Mira Family                                | 7/12/2019                         | Ongoing |                                                | 34                                                       | 72                                                     | 67                                                    |
| 108 | Eden Housing, Inc. | Ashland Village                                 | 7/12/2019                         | Ongoing |                                                | 2                                                        | 101                                                    | 77                                                    |
| 109 | Eden Housing, Inc. | Cambrian Center                                 | 7/12/2019                         | Ongoing | 1                                              | 7                                                        | 59                                                     | 89                                                    |
| 110 | Eden Housing, Inc. | Central                                         | 10/4/2022                         | Ongoing |                                                |                                                          |                                                        | 80                                                    |

|     | Recipient                                                   | Project                                                       | Assumed<br>Project Start<br>Date* | Status    | Number of<br>New<br>Broadband<br>Subscriptions | Number of<br>People Who<br>Have<br>Completed<br>Training | Number of<br>Projected<br>Subscriptions<br>per Project | Number of<br>Projected<br>Participants per<br>Project |
|-----|-------------------------------------------------------------|---------------------------------------------------------------|-----------------------------------|-----------|------------------------------------------------|----------------------------------------------------------|--------------------------------------------------------|-------------------------------------------------------|
| 111 | Eden Housing, Inc.                                          | East Bluff                                                    | 7/12/2019                         | Ongoing   |                                                | 2                                                        | 71                                                     | 75                                                    |
| 112 | Eden Housing, Inc.                                          | Eden Issei Terrace                                            | 7/12/2019                         | Ongoing   |                                                | 9                                                        | 36                                                     | 55                                                    |
| 113 | Eden Housing, Inc.                                          | Eden Lodge                                                    | 7/12/2019                         | Ongoing   | 4                                              | 8                                                        | 54                                                     | 82                                                    |
| 114 | Eden Housing, Inc.                                          | Eden Palms                                                    | 7/12/2019                         | Ongoing   |                                                | 5                                                        | 145                                                    | 151                                                   |
| 115 | Eden Housing, Inc.                                          | Estabrook Place                                               | 7/12/2019                         | Ongoing   | 2                                              | 3                                                        | 23                                                     | 35                                                    |
| 116 | Eden Housing, Inc.                                          | Ford Road Plaza                                               | 7/12/2019                         | Ongoing   |                                                | 2                                                        | 61                                                     | 68                                                    |
| 117 | Eden Housing, Inc.                                          | Fremont                                                       | 10/4/2022                         | Ongoing   |                                                |                                                          |                                                        | 50                                                    |
| 118 | Eden Housing, Inc.                                          | Hayward                                                       | 10/4/2022                         | Ongoing   |                                                |                                                          |                                                        | 143                                                   |
| 119 | Eden Housing, Inc.                                          | North Bay                                                     | 10/4/2022                         | Ongoing   |                                                |                                                          |                                                        | 90                                                    |
| 120 | Eden Housing, Inc.                                          | Rivertown Place                                               | 7/12/2019                         | Ongoing   |                                                |                                                          | 65                                                     | 57                                                    |
| 121 | Eden Housing, Inc.                                          | San Diego                                                     | 10/4/2022                         | Ongoing   |                                                |                                                          |                                                        | 150                                                   |
| 122 | Eden Housing, Inc.                                          | San Jose                                                      | 10/4/2022                         | Ongoing   |                                                |                                                          |                                                        | 118                                                   |
| 123 | Eden Housing, Inc.                                          | Tri-Valley                                                    | 10/4/2022                         | Ongoing   |                                                |                                                          |                                                        | 98                                                    |
| 124 | Eden Housing, Inc.                                          | Virginia Lane                                                 | 7/12/2019                         | Ongoing   |                                                | 7                                                        | 69                                                     | 71                                                    |
| 125 | Empowering Success Now                                      | Bilingual Digital Literacy                                    | 12/31/2018                        | Completed |                                                | 681                                                      | 150                                                    | 600                                                   |
| 126 | EngAGE, Inc. (formerly<br>More than Shelter for<br>Seniors) | EngAGE in Digital Literacy - Cotton's Point Senior Apartments | 6/5/2020                          | Ongoing   |                                                | 15                                                       |                                                        | 35                                                    |
| 127 | EngAGE, Inc. (formerly<br>More than Shelter for<br>Seniors) | EngAGE in Digital Literacy - Olivera<br>Senior Apartments     | 6/5/2020                          | Ongoing   |                                                | 16                                                       |                                                        | 42                                                    |
| 128 | EngAGE, Inc. (formerly<br>More than Shelter for<br>Seniors) | EngAGE in Technology                                          | 9/11/2020                         | Ongoing   |                                                |                                                          |                                                        | 42                                                    |
| 129 | EngAGE, Inc. (formerly<br>More than Shelter for<br>Seniors) | EngAGE in Technology (Long Beach<br>Senior Arts Colony)       | 9/11/2020                         | Ongoing   |                                                |                                                          |                                                        | 42                                                    |
| 130 | Episcopal Community<br>Services of San Francisco            | 1180 4th Street: Digital Literacy in<br>Supportive Housing    | 7/12/2019                         | Ongoing   |                                                | 13                                                       |                                                        | 40                                                    |
| 131 | Episcopal Community<br>Services of San Francisco            | Auburn and Minna-Lee: Digital Literacy in Supportive Housing  | 7/12/2019                         | Ongoing   |                                                | 21                                                       |                                                        | 30                                                    |

|     | Recipient                                                         | Project                                                                           | Assumed<br>Project Start<br>Date* | Status  | Number of<br>New<br>Broadband<br>Subscriptions | Number of<br>People Who<br>Have<br>Completed<br>Training | Number of<br>Projected<br>Subscriptions<br>per Project | Number of<br>Projected<br>Participants per<br>Project |
|-----|-------------------------------------------------------------------|-----------------------------------------------------------------------------------|-----------------------------------|---------|------------------------------------------------|----------------------------------------------------------|--------------------------------------------------------|-------------------------------------------------------|
| 132 | Episcopal Community<br>Services of San Francisco                  | The Alder: Digital Literacy in Supportive Housing                                 | 7/12/2019                         | Ongoing |                                                | 6                                                        |                                                        | 45                                                    |
| 133 | Episcopal Community<br>Services of San Francisco                  | The Crosby: Digital Literacy in Supportive Housing                                | 7/12/2019                         | Ongoing |                                                | 17                                                       |                                                        | 50                                                    |
| 134 | Episcopal Community<br>Services of San Francisco                  | The Elm: Digital Literacy in Supportive Housing                                   | 7/12/2019                         | Ongoing |                                                | 5                                                        |                                                        | 30                                                    |
| 135 | Episcopal Community<br>Services of San Francisco                  | The Henry: Digital Literacy in Supportive Housing                                 | 7/12/2019                         | Ongoing |                                                | 12                                                       |                                                        | 40                                                    |
| 136 | Episcopal Community<br>Services of San Francisco                  | The Mentone: Digital Literacy in Supportive Housing                               | 7/12/2019                         | Ongoing |                                                | 9                                                        |                                                        | 40                                                    |
| 137 | Episcopal Community<br>Services of San Francisco                  | The Rose and Hillsdale: Digital Literacy in Supportive Housing                    | 7/12/2019                         | Ongoing |                                                | 18                                                       |                                                        | 20                                                    |
| 138 | Every Neighborhood<br>Partnership                                 | Fresno Coalition for Digital Inclusion:<br>Every Neighborhood Partnership Project | 9/30/2022                         | Ongoing |                                                |                                                          | 4                                                      | 60                                                    |
| 139 | EveryoneOn                                                        | Opportunity Connect                                                               | 6/3/2021                          | Ongoing |                                                |                                                          | 100                                                    | 102                                                   |
| 140 | EveryoneOn                                                        | Opportunity Connect                                                               | 6/5/2020                          | Ongoing |                                                |                                                          |                                                        | 180                                                   |
| 141 | EveryoneOn                                                        | Opportunity Connect                                                               | 9/11/2020                         | Ongoing | 15                                             | 63                                                       |                                                        | 120                                                   |
| 142 | EveryoneOn                                                        | Opportunity Connect                                                               | 9/11/2020                         | Ongoing |                                                |                                                          |                                                        | 120                                                   |
| 143 | EveryoneOn                                                        | Opportunity Connection                                                            | 12/31/2019                        | Ongoing |                                                |                                                          |                                                        | 102                                                   |
| 144 | Felton Institute dba Family<br>Service Agency of San<br>Francisco | Expanding Digital Literacy for the Aging                                          | 6/3/2021                          | Ongoing |                                                | 43                                                       | 100                                                    | 750                                                   |
| 145 | Felton Institute dba Family<br>Service Agency of San<br>Francisco | Expanding Digital Literacy for the Aging                                          | 10/5/2022                         | Ongoing |                                                |                                                          | 10                                                     | 237                                                   |
| 146 | Felton Institute dba Family<br>Service Agency of San<br>Francisco | The Tech Squad: Connecting Our Disconnected Seniors                               | 10/19/2020                        | Ongoing | 4                                              | 443                                                      |                                                        | 500                                                   |
| 147 | First Community Housing                                           | Access for All - Campbell                                                         | 12/31/2019                        | Ongoing |                                                | 10                                                       |                                                        | 50                                                    |
| 148 | First Community Housing                                           | Access for All - Morgan Hill                                                      | 12/31/2019                        | Ongoing |                                                | 13                                                       |                                                        | 40                                                    |
| 149 | First Community Housing                                           | Access for All - Mountain View                                                    | 12/31/2019                        | Ongoing |                                                | 17                                                       |                                                        | 15                                                    |
| 150 | First Community Housing                                           | Access for All - Redwood City                                                     | 12/31/2019                        | Ongoing |                                                | 19                                                       |                                                        | 25                                                    |

|     | Recipient                         | Project                                                                     | Assumed<br>Project Start<br>Date* | Status  | Number of<br>New<br>Broadband<br>Subscriptions | Number of<br>People Who<br>Have<br>Completed<br>Training | Number of<br>Projected<br>Subscriptions<br>per Project | Number of<br>Projected<br>Participants per<br>Project |
|-----|-----------------------------------|-----------------------------------------------------------------------------|-----------------------------------|---------|------------------------------------------------|----------------------------------------------------------|--------------------------------------------------------|-------------------------------------------------------|
| 151 | First Community Housing           | Access for All - San Jose 1                                                 | 12/31/2019                        | Ongoing |                                                | 12                                                       |                                                        | 15                                                    |
| 152 | First Community Housing           | Access for All - San Jose 2                                                 | 12/31/2019                        | Ongoing |                                                | 4                                                        |                                                        | 40                                                    |
| 153 | Go Public Schools Fresno          | Fresno Coalition for Digital Inclusion:<br>Go Public Schools Fresno Project | 10/24/2022                        | Ongoing |                                                |                                                          | 30                                                     | 315                                                   |
| 154 | Goodwill of Silicon Valley        | Digital Inclusion Program                                                   | 9/11/2020                         | Ongoing | 200                                            | 354                                                      |                                                        | 480                                                   |
| 155 | Great Harvest Community<br>Center | Adelanto Elementary District                                                | 10/3/2022                         | Ongoing |                                                |                                                          | 15                                                     | 200                                                   |
| 156 | Great Harvest Community<br>Center | Alta Loma District                                                          | 10/3/2022                         | Ongoing |                                                |                                                          | 15                                                     | 200                                                   |
| 157 | Great Harvest Community<br>Center | Apple Valley Unified District                                               | 10/3/2022                         | Ongoing |                                                |                                                          | 15                                                     | 200                                                   |
| 158 | Great Harvest Community<br>Center | Barstow Unified District                                                    | 10/3/2022                         | Ongoing |                                                |                                                          | 15                                                     | 200                                                   |
| 159 | Great Harvest Community<br>Center | Bear Valley Unified District                                                | 10/3/2022                         | Ongoing |                                                |                                                          | 15                                                     | 200                                                   |
| 160 | Great Harvest Community<br>Center | Central School District                                                     | 10/3/2022                         | Ongoing |                                                |                                                          | 15                                                     | 200                                                   |
| 161 | Great Harvest Community<br>Center | Chaffey Joint Union High School                                             | 10/3/2022                         | Ongoing |                                                |                                                          | 15                                                     | 200                                                   |
| 162 | Great Harvest Community<br>Center | Chino Valley Unified District                                               | 10/3/2022                         | Ongoing |                                                |                                                          | 15                                                     | 200                                                   |
| 163 | Great Harvest Community<br>Center | Colton Joint Unified District                                               | 10/3/2022                         | Ongoing |                                                |                                                          | 15                                                     | 200                                                   |
| 164 | Great Harvest Community<br>Center | Cucamonga District                                                          | 10/3/2022                         | Ongoing |                                                |                                                          | 15                                                     | 200                                                   |
| 165 | Great Harvest Community<br>Center | Etiwanda District                                                           | 10/3/2022                         | Ongoing |                                                |                                                          | 15                                                     | 200                                                   |
| 166 | Great Harvest Community<br>Center | Fontana Unified District                                                    | 10/3/2022                         | Ongoing |                                                |                                                          | 15                                                     | 200                                                   |
| 167 | Great Harvest Community<br>Center | Helendale District                                                          | 10/3/2022                         | Ongoing |                                                |                                                          | 15                                                     | 200                                                   |

|     | Recipient                         | Project                         | Assumed<br>Project Start<br>Date* | Status  | Number of<br>New<br>Broadband<br>Subscriptions | Number of<br>People Who<br>Have<br>Completed<br>Training | Number of<br>Projected<br>Subscriptions<br>per Project | Number of<br>Projected<br>Participants per<br>Project |
|-----|-----------------------------------|---------------------------------|-----------------------------------|---------|------------------------------------------------|----------------------------------------------------------|--------------------------------------------------------|-------------------------------------------------------|
| 168 | Great Harvest Community<br>Center | Hesperia Unified District       | 10/3/2022                         | Ongoing |                                                |                                                          | 15                                                     | 200                                                   |
| 169 | Great Harvest Community<br>Center | Lucerne Valley Un District      | 10/3/2022                         | Ongoing |                                                |                                                          | 15                                                     | 200                                                   |
| 170 | Great Harvest Community<br>Center | Morongo Unified District        | 10/3/2022                         | Ongoing |                                                |                                                          | 15                                                     | 200                                                   |
| 171 | Great Harvest Community<br>Center | Mountain View District          | 10/3/2022                         | Ongoing |                                                |                                                          | 15                                                     | 200                                                   |
| 172 | Great Harvest Community<br>Center | Ontario-Montclair District      | 10/3/2022                         | Ongoing |                                                |                                                          | 15                                                     | 200                                                   |
| 173 | Great Harvest Community<br>Center | Oro Grande District             | 10/3/2022                         | Ongoing |                                                |                                                          | 15                                                     | 200                                                   |
| 174 | Great Harvest Community<br>Center | Redlands Unified District       | 10/3/2022                         | Ongoing |                                                |                                                          | 15                                                     | 200                                                   |
| 175 | Great Harvest Community<br>Center | Rialto Unified District         | 10/3/2022                         | Ongoing |                                                |                                                          | 15                                                     | 200                                                   |
| 176 | Great Harvest Community<br>Center | Rim of World Un District        | 10/3/2022                         | Ongoing |                                                |                                                          | 15                                                     | 200                                                   |
| 177 | Great Harvest Community<br>Center | San Bernardino City Un District | 10/3/2022                         | Ongoing |                                                |                                                          | 15                                                     | 200                                                   |
| 178 | Great Harvest Community<br>Center | SBVC Valley College CalWORKs    | 10/3/2022                         | Ongoing |                                                |                                                          | 30                                                     | 200                                                   |
| 179 | Great Harvest Community<br>Center | Silver Valley Unified District  | 10/3/2022                         | Ongoing |                                                |                                                          | 15                                                     | 200                                                   |
| 180 | Great Harvest Community<br>Center | Snowline Joint Unified District | 10/3/2022                         | Ongoing |                                                |                                                          | 15                                                     | 200                                                   |
| 181 | Great Harvest Community<br>Center | Upland Unified District         | 10/3/2022                         | Ongoing |                                                |                                                          | 15                                                     | 200                                                   |
| 182 | Great Harvest Community<br>Center | Victor Elementary District      | 10/3/2022                         | Ongoing |                                                |                                                          | 15                                                     | 200                                                   |
| 183 | Great Harvest Community<br>Center | Victor Valley Joint Un District | 10/3/2022                         | Ongoing |                                                |                                                          | 15                                                     | 200                                                   |

|     | Recipient                                                | Project                                                                              | Assumed<br>Project Start<br>Date* | Status    | Number of<br>New<br>Broadband<br>Subscriptions | Number of<br>People Who<br>Have<br>Completed<br>Training | Number of<br>Projected<br>Subscriptions<br>per Project | Number of<br>Projected<br>Participants per<br>Project |
|-----|----------------------------------------------------------|--------------------------------------------------------------------------------------|-----------------------------------|-----------|------------------------------------------------|----------------------------------------------------------|--------------------------------------------------------|-------------------------------------------------------|
| 184 | Great Harvest Community<br>Center                        | Yucaipa-Calimesa Joint District                                                      | 10/3/2022                         | Ongoing   |                                                |                                                          | 15                                                     | 315                                                   |
| 185 | Hamilton Families                                        | Family Digital Literacy                                                              | 9/11/2020                         | Ongoing   |                                                | 56                                                       |                                                        | 70                                                    |
| 186 | Hamilton Families                                        | Family Digital Literacy                                                              | 9/11/2020                         | Ongoing   |                                                | 22                                                       |                                                        | 70                                                    |
| 187 | Hamilton Families                                        | Family Digital Literacy                                                              | 9/11/2020                         | Ongoing   |                                                | 24                                                       |                                                        | 70                                                    |
| 188 | Hartnell College                                         | Digital Literacy in Castroville                                                      | 12/31/2018                        | Ongoing   |                                                | 148                                                      |                                                        | 165                                                   |
| 189 | Hartnell College                                         | Digital Literacy in King City                                                        | 12/31/2018                        | Ongoing   |                                                | 155                                                      |                                                        | 165                                                   |
| 190 | HomeRise (Community<br>Housing Partnership)              | Hotel Essex: Digital Literacy in<br>Supportive Housing                               | 7/3/2020                          | Ongoing   |                                                | 9                                                        | 20                                                     | 40                                                    |
| 191 | HomeRise (Community<br>Housing Partnership)              | The Senator Hotel: Digital Literacy in Supportive Housing                            | 6/5/2020                          | Ongoing   | 4                                              | 4                                                        | 20                                                     | 40                                                    |
| 192 | Human Good: Piedmont<br>Gardens                          | Piedmont Gardens Digital Literacy                                                    | 7/9/2020                          | Ongoing   |                                                | 21                                                       |                                                        | 80                                                    |
| 193 | human-I-T                                                | human-I-T Connect (130 Pine Ave)                                                     | 9/27/2019                         | Ongoing   |                                                | 128                                                      |                                                        | 416                                                   |
| 194 | human-I-T                                                | human-I-T Connect (200 Spring St.)                                                   | 9/27/2019                         | Ongoing   |                                                | 129                                                      |                                                        | 416                                                   |
| 195 | human-I-T                                                | human-I-T Connect (4525 Sheila St.)                                                  | 9/27/2019                         | Ongoing   |                                                | 128                                                      |                                                        | 416                                                   |
| 196 | iFoster, Inc.                                            | Digital Literacy for Foster Youth                                                    | 2/27/2020                         | Ongoing   | 10789                                          | 2037                                                     |                                                        | 12500                                                 |
| 197 | Inglewood Public Library -<br>Children's Services        | Inglewood Public Library Digital Literacy<br>Project                                 | 12/31/2018                        | Completed |                                                | 30                                                       |                                                        | 360                                                   |
| 198 | International Children<br>Assistance Network             | California Get Connected Collaborative - ICAN (1)                                    | 9/30/2022                         | Ongoing   |                                                |                                                          | 30                                                     | 100                                                   |
| 199 | Lutheran Social Services<br>(LSS) of Northern California | Mosaica Family Apts: Improving Lives<br>Through Digital Literacy and Access          | 9/11/2020                         | Ongoing   | 9                                              | 28                                                       |                                                        | 66                                                    |
| 200 | Lutheran Social Services<br>(LSS) of Northern California | Transition Age Youth Digital Literacy<br>and Job Readiness Training in<br>Sacramento | 9/11/2020                         | Ongoing   | 5                                              | 16                                                       |                                                        | 30                                                    |
| 201 | Monument Impact                                          | Conectate y Avanza (Connect and Advance)                                             | 12/31/2018                        | Completed | 26                                             | 314                                                      | 35                                                     | 272                                                   |
| 202 | Monument Impact                                          | Conectate y Avanza (Connect and Advance)                                             | 6/5/2020                          | Completed | 20                                             | 529                                                      |                                                        | 310                                                   |
| 203 | Oakland Adult and Career<br>Education (OACE)             | Mobile Classroom - Oakland Adult and<br>Career Education (OACE)                      | 12/31/2018                        | Ongoing   |                                                | 18                                                       | 25                                                     | 80                                                    |

|     | Recipient                                              | Project                                                    | Assumed<br>Project Start<br>Date* | Status    | Number of<br>New<br>Broadband<br>Subscriptions | Number of<br>People Who<br>Have<br>Completed<br>Training | Number of<br>Projected<br>Subscriptions<br>per Project | Number of<br>Projected<br>Participants per<br>Project |
|-----|--------------------------------------------------------|------------------------------------------------------------|-----------------------------------|-----------|------------------------------------------------|----------------------------------------------------------|--------------------------------------------------------|-------------------------------------------------------|
| 204 | Opportunity Junction                                   | Technology Center                                          | 12/31/2018                        | Completed |                                                | 298                                                      | 45                                                     | 300                                                   |
| 205 | Parent Institute for Quality<br>Education (PIQE)       | Fresno Coalition for Digital Inclusion:<br>PIQE Project    | 9/26/2022                         | Ongoing   |                                                |                                                          |                                                        | 2130                                                  |
| 206 | Parent, Family Engagement and Community Services, Inc. | Community Digital Literacy                                 | 12/31/2019                        | Ongoing   | 101                                            | 130                                                      |                                                        | 225                                                   |
| 207 | Parent, Family Engagement and Community Services, Inc. | El Monte, CA Community Digital<br>Literacy                 | 12/31/2019                        | Ongoing   | 56                                             | 48                                                       |                                                        | 130                                                   |
| 208 | Parent, Family Engagement and Community Services, Inc. | Fullerton, CA Community Digital<br>Literacy                | 12/31/2019                        | Ongoing   | 58                                             | 89                                                       |                                                        | 130                                                   |
| 209 | Parent, Family Engagement and Community Services, Inc. | Montebello, CA Community Digital<br>Literacy               | 12/31/2019                        | Ongoing   | 51                                             | 71                                                       |                                                        | 130                                                   |
| 210 | Parent, Family Engagement and Community Services, Inc. | Wilmington, CA Community Digital<br>Literacy               | 12/31/2019                        | Ongoing   | 61                                             | 115                                                      |                                                        | 130                                                   |
| 211 | Prosperity Lab                                         | Digital Equity Lab                                         | 10/20/2022                        | Ongoing   |                                                |                                                          |                                                        | 118                                                   |
| 212 | Reading and Beyond                                     | RaB Digital Literacy 1.0 (Mosqueda)                        | 12/31/2018                        | Ongoing   |                                                | 306                                                      | 270                                                    | 1800                                                  |
| 213 | Reading and Beyond                                     | RaB Digital Literacy 1.0 (N Location)                      | 12/31/2018                        | Ongoing   |                                                | 192                                                      | 270                                                    | 1800                                                  |
| 214 | Redwood City Library<br>Foundation                     | DLP/Redwood City Main Library                              | 7/12/2019                         | Ongoing   |                                                | 78                                                       |                                                        | 2080                                                  |
| 215 | San Diego Association of<br>Governments (SANDAG)       | SANDAG Get Connected Program                               | 10/4/2022                         | Ongoing   |                                                |                                                          | 231684                                                 | 300                                                   |
| 216 | San Diego Futures<br>Foundation                        | SDFF Digital Literacy Program                              | 7/12/2019                         | Ongoing   | 19                                             | 716                                                      | 50                                                     | 960                                                   |
| 217 | Satellite Affordable Housing Associates                | Satellite St. Andrew's Manor, LLC, and 3268 San Pablo, LP  | 9/26/2022                         | Ongoing   |                                                |                                                          | 110                                                    | 66                                                    |
| 218 | Self-Help Enterprises (SHE)                            | Almond Court                                               | 7/12/2019                         | Ongoing   |                                                | 39                                                       |                                                        | 36                                                    |
| 219 | Self-Help Enterprises (SHE)                            | Goshen Village                                             | 7/12/2019                         | Ongoing   |                                                | 64                                                       |                                                        | 64                                                    |
| 220 | Self-Help Enterprises (SHE)                            | Parksdale Village 2                                        | 7/12/2019                         | Ongoing   |                                                | 48                                                       |                                                        | 48                                                    |
| 221 | Self-Help Enterprises (SHE)                            | Sand Creek                                                 | 7/12/2019                         | Ongoing   |                                                | 60                                                       |                                                        | 60                                                    |
| 222 | Sikh Gurdwara San Jose                                 | Gurdwara Digital Inclusion                                 | 6/5/2020                          | Ongoing   |                                                |                                                          |                                                        | 70                                                    |
| 223 | SoLa I CAN Foundation                                  | SURGE: Technology &<br>Entrepreneurship Development Center | 9/11/2020                         | Ongoing   | 500                                            | 1114                                                     |                                                        | 3300                                                  |

|     | Recipient                                                                 | Project                                         | Assumed<br>Project Start<br>Date* | Status    | Number of<br>New<br>Broadband<br>Subscriptions | Number of<br>People Who<br>Have<br>Completed<br>Training | Number of<br>Projected<br>Subscriptions<br>per Project | Number of<br>Projected<br>Participants per<br>Project |
|-----|---------------------------------------------------------------------------|-------------------------------------------------|-----------------------------------|-----------|------------------------------------------------|----------------------------------------------------------|--------------------------------------------------------|-------------------------------------------------------|
| 224 | Southeast Community Development Corporation                               | Barrio Action Tech Center - Digital<br>Literacy | 6/5/2020                          | Ongoing   |                                                |                                                          |                                                        | 320                                                   |
| 225 | Southeast Community Development Corporation                               | Bell Gardens Tech Center-Digital<br>Literacy    | 6/5/2020                          | Ongoing   |                                                |                                                          |                                                        | 320                                                   |
| 226 | Southeast Community Development Corporation                               | Bell Tech Center-Digital Literacy               | 12/31/2018                        | Completed | 15                                             | 2377                                                     | 300                                                    | 630                                                   |
| 227 | Southeast Community Development Corporation                               | Cudahy Tech Center - Digital Literacy           | 6/5/2020                          | Ongoing   |                                                |                                                          |                                                        | 320                                                   |
| 228 | Southeast Community Development Corporation                               | Whittier Tech Center-Digital Literacy           | 12/31/2018                        | Completed |                                                | 814                                                      | 300                                                    | 630                                                   |
| 229 | Step Up and Do Something, Inc!                                            | San Jose ON                                     | 9/30/2022                         | Ongoing   |                                                |                                                          |                                                        | 200                                                   |
| 230 | Tabernacle Community Development Corporation                              | Westside Courts Digital Bridge                  | 7/12/2019                         | Ongoing   |                                                | 32                                                       |                                                        | 50                                                    |
| 231 | Tech Exchange (fiscally<br>sponsored by Oakland Public<br>Education Fund) | Tech Exchange: Oakland Digital Literacy         | 10/13/2022                        | Ongoing   |                                                |                                                          | 50                                                     | 100                                                   |
| 232 | Tech Exchange (fiscally<br>sponsored by Oakland Public<br>Education Fund) | Tech Exchange: San Jose Digital Literacy        | 10/13/2022                        | Ongoing   |                                                |                                                          | 200                                                    | 200                                                   |
| 233 | The San Jose Public Library<br>Foundation                                 | Access San Jose                                 | 9/11/2020                         | Completed | 52                                             | 277                                                      |                                                        | 160                                                   |
| 234 | The San Jose Public Library<br>Foundation                                 | Access San Jose                                 | 9/11/2020                         | Ongoing   | 52                                             | 41                                                       |                                                        | 400                                                   |
| 235 | Ventura Unified School<br>District (VUSD)                                 | Internet Empowerment                            | 6/5/2020                          | Ongoing   |                                                |                                                          | 60                                                     | 120                                                   |
| 236 | Vermont Slauson Local<br>Development Corporation                          | VSEDC Digital Project                           | 6/5/2020                          | Ongoing   |                                                | 219                                                      | 50                                                     | 180                                                   |
| 237 | Vietnamese American<br>Community Center of the<br>East Bay (VACCEB)       | Vietnamese Community Digital Equity             | 3/19/2019                         | Completed | 100                                            | 205                                                      | 75                                                     | 200                                                   |
| 238 | Vietnamese Voluntary<br>Foundation                                        | VIVO Computer Training for Broadband<br>Access  | 9/11/2020                         | Ongoing   | 30                                             | 87                                                       |                                                        | 240                                                   |

|     | Recipient                                                                   | Project                                                              | Assumed Project Start Date* | Status    | Number of<br>New<br>Broadband<br>Subscriptions | Number of<br>People Who<br>Have<br>Completed<br>Training | Number of<br>Projected<br>Subscriptions<br>per Project | Number of<br>Projected<br>Participants per<br>Project |
|-----|-----------------------------------------------------------------------------|----------------------------------------------------------------------|-----------------------------|-----------|------------------------------------------------|----------------------------------------------------------|--------------------------------------------------------|-------------------------------------------------------|
| 239 | Vivalon                                                                     | Vivalon Talking Tech                                                 | 9/27/2022                   | Ongoing   |                                                |                                                          |                                                        | 200                                                   |
| 240 | Wintriss Technical Schools<br>Inc. dba The League of<br>Amazing Programmers | Gen-Connect Digital Literacy Project                                 | 9/11/2020                   | Ongoing   |                                                | 84                                                       |                                                        | 192                                                   |
| 241 | WISE & Healthy Aging                                                        | WISE Connections                                                     | 6/3/2021                    | Ongoing   | 16                                             | 78                                                       | 486                                                    | 540                                                   |
| 242 | Women's Audio Mission                                                       | Girls on the Mic: Digital Literacy<br>&Technology Training for Girls | 12/31/2018                  | Completed |                                                | 4517                                                     | 900                                                    | 1800                                                  |
| 243 | YMCA of Greater Long<br>Beach ò Community<br>Development                    | Youth Institute - Tech Tutor                                         | 7/12/2019                   | Ongoing   | 90                                             | 660                                                      | 50                                                     | 660                                                   |
|     |                                                                             |                                                                      |                             | Total:    | 13,004                                         | 22,050                                                   | 238,841                                                | 60,474                                                |

### Attachment G: Adoption Account Call Center Projects Status as of December 31, 2022

Note: All Call Center projects listed are those approved since inception in 2018 up to December 31, 2022. Grantees were requested to report to the CPUC the expected benefits of each project up to and including CY 2022.

|   | Recipient                                            | Project                                                          | Project Start Date | Status    | Number of New<br>Broadband Subscriptions | Number of Projected<br>Subscriptions<br>per Project |
|---|------------------------------------------------------|------------------------------------------------------------------|--------------------|-----------|------------------------------------------|-----------------------------------------------------|
| 1 | California State<br>University, Fresno<br>Foundation | Fresno State Call Center:<br>Central California Region           | 9/12/2019          | Completed | 3,789                                    | 2,500                                               |
| 2 | human-I-T                                            | human-I-T Connect                                                | 6/3/2021           | Ongoing   | 2,872                                    | 3,634                                               |
| 3 | human-I-T                                            | human-I-T Connect                                                | 9/17/2019          | Completed | 3,947                                    | 3,947                                               |
| 4 | Sigma Beta Xi, Inc.                                  | Digital Divide Outreach                                          | 12/31/2019         | Ongoing   | 617                                      | 2,500                                               |
| 5 | Tech Exchange                                        | Tech Exchange: Call<br>Center Broadband Signups                  | 10/13/2022         | Ongoing   | 0                                        | 250                                                 |
| 6 | United Ways of<br>California                         | Connecting Californians to<br>Affordable, High-Speed<br>Internet | 9/12/2019          | Ongoing   | 3,383                                    | 7,255                                               |
|   |                                                      |                                                                  |                    | Total:    | 14,608                                   | 20,086                                              |

# Attachment H: Adoption Account Broadband Access Projects Status as of December 2022

Note: All Broadband Access projects listed are those approved since inception in 2018 up to December 31, 2022. Grantees were requested to report to the CPUC the expected benefits of each project up to and including CY 2022.

|    | Recipient                                          | Project                                                               | Project Start Date | Status    | Number of<br>New<br>Broadband<br>Subscriptions | Number of<br>People Provided<br>Broadband<br>Access | Number of<br>Projected<br>Subscriptions<br>per Project | Number of<br>Projected<br>Participants<br>per Project |
|----|----------------------------------------------------|-----------------------------------------------------------------------|--------------------|-----------|------------------------------------------------|-----------------------------------------------------|--------------------------------------------------------|-------------------------------------------------------|
| 1  | Boys & Girls Club of San<br>Marcos                 | Computer Lab Reinvestment                                             | 6/3/2021           | Ongoing   |                                                | 1228                                                | 200                                                    | 3000                                                  |
| 2  | California Department of<br>Education              | Mitigation efforts against COVID-19                                   | 5/7/2020           | Completed |                                                | 13,249                                              |                                                        |                                                       |
| 3  | City of Cerritos                                   | Cerritos Library Broadband Access<br>Improvement                      | 12/31/2019         | Completed |                                                | 2861                                                | 0                                                      | 8930                                                  |
| 4  | City of Palmdale                                   | In Library Laptop Check Out                                           | 7/12/2019          | Ongoing   |                                                | 1,578                                               | 11310                                                  | 44520                                                 |
| 5  | City of Salinas, Salinas Public<br>Library         | El Gabilan Library Connects!                                          | 7/12/2019          | Ongoing   |                                                | 1637                                                | 256                                                    | 8000                                                  |
| 6  | Contra Costa County<br>Library-El Sobrante Library | El Sobrante Library Reconstruction                                    | 12/31/2018         | Completed | 214                                            | 2,394                                               | 44                                                     | 1000                                                  |
| 7  | County of Yolo                                     | Yolo County Affordable<br>Connectivity Program Enrollment<br>Outreach | 10/13/2022         | Ongoing   |                                                |                                                     | 3465                                                   | 3465                                                  |
| 8  | Exeter Unified School<br>District                  | Community Learning Center                                             | 6/5/2020           | Ongoing   | 96                                             | 400                                                 | 200                                                    | 600                                                   |
| 9  | International Children<br>Assistance Network       | California Get Connected<br>Collaborative - ICAN                      | 9/30/2022          | Ongoing   |                                                |                                                     | 30                                                     | 840                                                   |
| 10 | Library Foundation of Los<br>Angeles               | Cybernauts at LAPL                                                    | 7/12/2019          | Ongoing   |                                                | 25,326                                              | 250                                                    | 10000                                                 |
| 11 | Nevada County Community<br>Library                 | Public Access Upgrade - Penn Valley<br>Library                        | 12/31/2018         | Completed | 45                                             | 1778                                                | 63                                                     | 2994                                                  |
| 12 | Nevada County Community<br>Library                 | Public Access Upgrade - Truckee<br>Library                            | 12/31/2018         | Completed | 46                                             | 5,256                                               | 63                                                     | 9598                                                  |

|    | Recipient                                      | Project                                                       | Project Start Date | Status    | Number of<br>New<br>Broadband<br>Subscriptions | Number of<br>People Provided<br>Broadband<br>Access | Number of<br>Projected<br>Subscriptions<br>per Project | Number of<br>Projected<br>Participants<br>per Project |
|----|------------------------------------------------|---------------------------------------------------------------|--------------------|-----------|------------------------------------------------|-----------------------------------------------------|--------------------------------------------------------|-------------------------------------------------------|
| 13 | Nevada County Community<br>Library             | Public Access Upgrade, Grass Valley<br>Library                | 12/31/2018         | Completed | 72                                             | 10473                                               | 63                                                     | 15080                                                 |
| 14 | Nevada County Community<br>Library             | Public Access Upgrade, Madelyn<br>Helling Library             | 12/31/2018         | Completed | 88                                             | 19,947                                              | 63                                                     | 34733                                                 |
| 15 | Newstart Housing<br>Corporation                | Internet for all in Housing Project                           | 10/3/2022          | Ongoing   |                                                |                                                     | 2400                                                   | 2400                                                  |
| 16 | Oakland Unified School<br>District             | Get Connected Oakland- OUSD<br>District 1 High Schools        | 7/12/2019          | Completed | 429                                            | 429                                                 | 642                                                    | 540                                                   |
| 17 | Oakland Unified School<br>District             | Get Connected Oakland- OUSD<br>District 2 High Schools        | 7/12/2019          | Completed | 371                                            | 371                                                 | 868                                                    | 609                                                   |
| 18 | Oakland Unified School<br>District             | Get Connected Oakland- OUSD<br>District 3 High Schools        | 7/12/2019          | Completed | 74                                             | 74                                                  | 248                                                    | 196                                                   |
| 19 | Oakland Unified School<br>District             | Get Connected Oakland- OUSD<br>District 5 High Schools        | 12/31/2018         | Completed | 622                                            | 623                                                 | 610                                                    | 610                                                   |
| 20 | Oakland Unified School<br>District             | Get Connected Oakland- OUSD<br>District 6 High Schools        | 12/31/2018         | Completed | 552                                            | 552                                                 | 886                                                    | 886                                                   |
| 21 | Oakland Unified School<br>District             | Get Connected Oakland- OUSD<br>District 7 High Schools        | 12/31/2018         | Completed | 1055                                           | 1055                                                | 888                                                    | 888                                                   |
| 22 | Reading and Beyond                             | RaB Broadband Access (Mosqueda)                               | 12/31/2018         | Extension |                                                | 653                                                 | 120                                                    | 510                                                   |
| 23 | Reading and Beyond                             | RaB Broadband Access 1.0 (N<br>Location)                      | 12/31/2018         | Extension |                                                | 376                                                 | 120                                                    | 510                                                   |
| 24 | Redwood City Library<br>Foundation             | Redwood City Main Library                                     | 7/12/2019          | Ongoing   |                                                | 1,404                                               |                                                        | 13800                                                 |
| 25 | ScholarMatch                                   | Project Connect                                               | 12/31/2018         | Completed |                                                | 2265                                                | 495                                                    | 1500                                                  |
| 26 | SoLa I CAN Foundation                          | SURGE: Technology &<br>Entrepreneurship Development<br>Center | 9/11/2020          | Ongoing   | 500                                            | 1,114                                               |                                                        | 7500                                                  |
| 27 | Southeast Community<br>Development Corporation | Barrio Action Tech Center -<br>Broadband Access               | 6/5/2020           | Ongoing   |                                                |                                                     | 0                                                      | 1900                                                  |

|    | Recipient                                   | Project                                                    | Project Start Date | Status    | Number of<br>New<br>Broadband<br>Subscriptions | Number of<br>People Provided<br>Broadband<br>Access | Number of<br>Projected<br>Subscriptions<br>per Project | Number of<br>Projected<br>Participants<br>per Project |
|----|---------------------------------------------|------------------------------------------------------------|--------------------|-----------|------------------------------------------------|-----------------------------------------------------|--------------------------------------------------------|-------------------------------------------------------|
| 28 | Southeast Community Development Corporation | Bell Gardens Tech Center-<br>Broadband Access              | 6/5/2020           | Ongoing   |                                                |                                                     | 0                                                      | 1900                                                  |
| 29 | Southeast Community Development Corporation | Bell Tech Center-Broadband                                 | 12/31/2018         | Completed | 121                                            | 779                                                 | 700                                                    | 1200                                                  |
| 30 | Southeast Community Development Corporation | Cudahy Tech Center - Broadband<br>Access                   | 6/5/2020           | Ongoing   |                                                |                                                     | 0                                                      | 1900                                                  |
| 31 | Southeast Community Development Corporation | Whittier Tech Center-Broadband<br>Access                   | 12/31/2018         | Completed | 115                                            | 305                                                 | 700                                                    | 1900                                                  |
| 32 | Tech Exchange                               | Tech Exchange: Oakland Broadband<br>Access at the Tech Hub | 10/13/2022         | Ongoing   |                                                |                                                     | 100                                                    | 2500                                                  |
| 33 | Tech Exchange                               | Tech Hub                                                   | 12/31/2018         | Completed | 4773                                           | 14320                                               | 400                                                    | 1500                                                  |
|    |                                             |                                                            |                    | Total:    | 9,173                                          | 110,447                                             | 25,184                                                 | 185,509                                               |

## Attachment I: Public Housing Adoption Projects as of December 2022

|    | Recipient                                                   | Project                                                    | City                | Residents | Grant<br>Amount | Payments<br>2022 | Total Paid | Completion Date or Planned Completion Date |
|----|-------------------------------------------------------------|------------------------------------------------------------|---------------------|-----------|-----------------|------------------|------------|--------------------------------------------|
| 1  | Bayview Hunters Point Multipurpose<br>Senior Services, Inc. | Dr. George W. Davis Senior<br>Residence                    | San Francisco       | 130       | \$41,555        | \$6,863.30       | \$28,768   | 5/27/2020                                  |
| 2  | BRIDGE Housing Corporation                                  | Armstrong Place Senior Housing                             | San Francisco       | 152       | \$36,970        |                  | \$34,593   | 12/31/2017                                 |
| 3  | BRIDGE Housing Corporation                                  | Chestnut Linden Court                                      | Oakland             | 410       | \$34,170        |                  | \$30,038   | 6/30/2019                                  |
| 4  | BRIDGE Housing Corporation                                  | Ironhorse at Central                                       | Oakland             | 251       | \$30,030        |                  | \$25,399   | 6/30/2019                                  |
| 5  | BRIDGE Housing Corporation                                  | Mandela Gateway Apartments                                 | Oakland             | 440       | \$34,510        |                  | \$34,510   | 6/30/2019                                  |
| 6  | BRIDGE Housing Corporation                                  | St. Joseph's Senior Apartments                             | Oakland             | 103       | \$33,130        |                  | \$33,130   | 12/31/2017                                 |
| 7  | BRIDGE Housing Corporation                                  | Terraza Palmera at St. Josephs                             | Oakland             | 171       | \$26,090        |                  | \$23,881   | 6/30/2019                                  |
| 8  | BRIDGE Housing Corporation                                  | Geraldine Johnson Senior Housing                           | San Francisco       | 74        | \$29,130        |                  | \$27,382   | 12/31/2017                                 |
| 9  | BRIDGE Housing Corporation                                  | Emeryvilla                                                 | Emeryville          | 46        | \$23,550        |                  | \$23,550   | 6/30/2019                                  |
| 10 | BRIDGE Housing Corporation                                  | Chestnut Creek Senior Housing                              | South San Francisco | 55        | \$24,250        |                  | \$24,250   | 6/30/2019                                  |
| 11 | BRIDGE Housing Corporation                                  | Natoma Family Apartments                                   | San Francisco       | 137       | \$25,550        |                  | \$25,550   | 6/30/2019                                  |
| 12 | BRIDGE Housing Corporation                                  | Richmond City Center                                       | Richmond            | 171       | \$25,630        |                  | \$20,520   | 6/30/2019                                  |
| 13 | Christian Church Homes (CCH)                                | Harrison Street Senior Housing                             | Oakland             | 100       | \$25,420        |                  | \$25,420   | 5/31/2019                                  |
| 14 | Christian Church Homes (CCH)                                | Fargo Senior Center                                        | San Leandro         | 102       | \$42,000        |                  | \$28,450   | 6/30/2019                                  |
| 15 | Christian Church Homes (CCH)                                | Sylvester Rutledge Manor - North<br>Oakland Senior Housing | Oakland             | 69        | \$39,000        |                  | \$24,750   | 8/1/2019                                   |
| 16 | Christian Church Homes (CCH)                                | Westlake Christian Terrace East                            | Oakland             | 243       | \$49,500        |                  | \$48,975   | 9/30/2019                                  |
| 17 | Christian Church Homes (CCH)                                | Westlake Christian Terrace West                            | Oakland             | 250       | \$49,500        |                  | \$49,490   | 9/30/2019                                  |
| 18 | EAH Housing Corporation                                     | Rodeo Gateway                                              | Rodeo               | 55        | \$24,690        |                  | \$23,327   | 3/31/2020                                  |
| 19 | EAH Housing Corporation                                     | Riviera Apartments                                         | San Rafael          | 77        | \$24,960        |                  | \$20,930   | 5/20/2020                                  |
| 20 | EAH Housing Corporation                                     | San Clemente Place                                         | Corte Madera        | 212       | \$41,478        |                  | \$41,478   | 7/1/2020                                   |
| 21 | EAH Housing Corporation                                     | Turina House                                               | San Rafael          | 91        | \$18,150        |                  | \$17,704   | 5/20/2020                                  |
| 22 | EAH Housing Corporation                                     | Floral Gardens                                             | Selma               | 143       | \$43,286        |                  | \$41,979   | 10/16/2020                                 |

|    | Recipient                                       | Project                     | City              | Residents | Grant<br>Amount | Payments<br>2022 | Total Paid | Completion Date or Planned Completion Date |
|----|-------------------------------------------------|-----------------------------|-------------------|-----------|-----------------|------------------|------------|--------------------------------------------|
| 23 | EAH Housing Corporation                         | Fountain West               | Fresno            | 196       | \$47,133        |                  | \$40,012   | 10/20/2020                                 |
| 24 | EAH Housing Corporation                         | Silver Oak                  | Oakley            | 26        | \$14,680        |                  | \$14,680   | 11/21/2019                                 |
| 25 | EAH Housing Corporation                         | The Oaks                    | Walnut Creek      | 104       | \$18,513        |                  | \$18,513   | 12/31/2019                                 |
| 26 | EAH Housing Corporation                         | Palm Court                  | San Jose          | 69        | \$37,239        |                  | \$37,239   | 5/20/2020                                  |
| 27 | EAH Housing Corporation                         | Vista Park 1                | San Jose          | 112       | \$37,311        |                  | \$35,197   | 5/20/2020                                  |
| 28 | EAH Housing Corporation                         | Vista Park 2                | San Jose          | 122       | \$37,311        |                  | \$35,517   | 5/20/2020                                  |
| 29 | EAH Housing Corporation                         | Los Robles                  | Union City        | 420       | \$49,930        |                  | \$48,815   | 3/31/2020                                  |
| 30 | EAH Housing Corporation                         | Don de Dios                 | San Rafael        | 267       | \$41,070        |                  | \$41,070   | 12/31/2019                                 |
| 31 | EAH Housing Corporation                         | Point Reyes                 | Pt. Reyes Station | 72        | \$16,165        |                  | \$14,765   | 9/30/2019                                  |
| 32 | EAH Housing Corporation                         | Buchanan Park               | San Rafael        | 154       | \$34,460        |                  | \$28,460   | 9/30/2019                                  |
| 33 | EAH Housing Corporation                         | Drakes Way                  | Larkspur          | 68        | \$10,500        |                  | \$10,500   | 9/4/2020                                   |
| 34 | EAH Housing Corporation                         | Golden Oaks                 | Oakley            | 52        | \$19,090        |                  | \$15,890   | 9/30/2019                                  |
| 35 | EAH Housing Corporation                         | Centertown                  | San Rafael        | 180       | \$34,930        |                  | \$34,930   | 12/31/2019                                 |
| 36 | EAH Housing Corporation                         | Casa Adobe                  | San Pablo         | 56        | \$20,390        |                  | \$16,160   | 9/30/2019                                  |
| 37 | EAH Housing Corporation                         | Cochrane Village            | Morgan Hill       | 318       | \$49,900        |                  | \$49,219   | 9/16/2020                                  |
| 38 | EAH Housing Corporation                         | Elena Gardens               | San Jose          | 362       | \$49,080        |                  | \$49,080   | 12/20/2019                                 |
| 39 | EAH Housing Corporation                         | Pollard Plaza               | San Jose          | 193       | \$49,935        |                  | \$49,935   | 12/31/2019                                 |
| 40 | EAH Housing Corporation                         | Village Avante              | Morgan Hill       | 549       | \$49,990        |                  | \$47,685   | 9/29/2020                                  |
| 41 | East Bay Asian Local Development<br>Corporation | Noble Tower Apartments      | Oakland           | 270       | \$50,000        | \$33,800         | \$45,260   | 3/30/2022                                  |
| 42 | East Bay Asian Local Development<br>Corporation | Hismen Hin-Nu Terrace       | Oakland           | 371       | \$49,994        | \$21,381.20      | \$33,032   | 4/27/2022                                  |
| 43 | East Bay Asian Local Development<br>Corporation | California Hotel            | Oakland           | 166       | \$49,850        | \$26,973.50      | \$38,645   | 2/23/2022                                  |
| 44 | Eden Housing, Inc                               | Cottonwood Place Apartments | Fremont           | 146       | \$16,015        |                  | \$15,615   | 7/1/2018                                   |
| 45 | Eden Housing, Inc                               | Carlow Court Apartments     | Dublin            | 74        | \$12,880        |                  | \$12,880   | 1/31/2019                                  |

|    | Recipient                                                  | Project                                | City          | Residents | Grant<br>Amount | Payments<br>2022 | Total Paid | Completion Date or Planned Completion Date |
|----|------------------------------------------------------------|----------------------------------------|---------------|-----------|-----------------|------------------|------------|--------------------------------------------|
| 46 | Eden Housing, Inc                                          | Weinreb Place                          | Hayward       | 24        | \$12,351        |                  | \$11,951   | 12/15/2017                                 |
| 47 | Eden Housing, Inc                                          | Wexford Way                            | Dublin        | 416       | \$12,880        |                  | \$12,480   | 7/1/2018                                   |
| 48 | Eden Housing, Inc                                          | 801 Alma Family Apartments             | Palo Alto     | 156       | \$12,880        |                  | \$12,880   | 1/31/2019                                  |
| 49 | Eden Housing, Inc                                          | Studio 819 Apartments                  | Mountain View | 61        | \$12,880        |                  | \$12,830   | 7/1/2018                                   |
| 50 | Eden Housing, Inc                                          | Camphora                               | Soledad       | 134       | \$21,040        |                  | \$21,040   | 1/31/2019                                  |
| 51 | Eden Housing, Inc                                          | Altenheim                              | Oakland       | 199       | \$19,380        |                  | \$18,030   | 7/1/2018                                   |
| 52 | Episcopal Community Services of San<br>Francisco           | Bishop Swing Community House           | San Francisco | 135       | \$49,959        |                  | \$41,612   | 6/30/2018                                  |
| 53 | Episcopal Community Services of San<br>Francisco           | Canon Barcus Community House           | San Francisco | 153       | \$49,520        |                  | \$35,547   | 6/30/2018                                  |
| 54 | Episcopal Community Services of San<br>Francisco           | Canon Kip Community House              | San Francisco | 103       | \$49,593        |                  | \$36,092   | 6/30/2018                                  |
| 55 | First Community Housing                                    | Curtner Studios Digital<br>Connections | San Jose      | 200       | \$25,756        |                  | \$22,712   | 3/10/2017                                  |
| 56 | First Community Housing                                    | El Paseo Digital Connections           | San Jose      | 98        | \$21,030        |                  | \$20,350   | 3/10/2017                                  |
| 57 | First Community Housing                                    | Orchard Parkview                       | Sunnyvale     | 130       | \$36,700        |                  | \$26,770   | 3/30/2020                                  |
| 58 | First Community Housing                                    | Casa Feliz Studios                     | San Jose      | 60        | \$36,700        |                  | \$25,053   | 3/20/2020                                  |
| 59 | First Community Housing                                    | Creekview inn                          | San Jose      | 25        | \$19,705        |                  | \$11,858   | 2/15/2020                                  |
| 60 | First Community Housing                                    | Betty Ann Gardens                      | San Jose      | 230       | \$38,910        |                  | \$29,287   | 3/30/2020                                  |
| 61 | First Community Housing                                    | Fourth Street Apts                     | San Jose      | 250       | \$38,910        |                  | \$27,062   | 3/30/2020                                  |
| 62 | First Community Housing                                    | Japantown Senior Apts                  | San Jose      | 85        | \$36,700        |                  | \$27,069   | 3/30/2020                                  |
| 63 | Housing Authority of the County of Los<br>Angeles (HACoLA) | Carmelitos Housing Development         | Long Beach    | 1750      | \$28,210        |                  | \$19,223   | 1/31/2018                                  |
| 64 | Housing Authority of the County of Los<br>Angeles (HACoLA) | Harbor Hills Housing<br>Development    | Lomita        | 761       | \$28,210        |                  | \$19,223   | 1/31/2018                                  |
| 65 | Housing Authority of the County of Los<br>Angeles (HACoLA) | Nueva Maravilla Housing<br>Development | Los Angeles   | 1471      | \$28,210        |                  | \$19,223   | 1/31/2018                                  |

|    | Recipient                                                    | Project                                       | City            | Residents | Grant<br>Amount | Payments<br>2022 | Total Paid | Completion Date or Planned Completion Date |
|----|--------------------------------------------------------------|-----------------------------------------------|-----------------|-----------|-----------------|------------------|------------|--------------------------------------------|
| 66 | Housing Authority of the County of San<br>Bernardino (HACSB) | Maplewood homes                               | San Bernardino  | 962       | \$42,589        |                  | \$21,043   | 10/31/2023                                 |
| 67 | Housing Authority of the County of San<br>Bernardino (HACSB) | Parkside Pines                                | Colton          | 324       | \$36,519        |                  |            | 10/31/2023                                 |
| 68 | Housing Authority of the County of San<br>Bernardino (HACSB) | HACSB Digital Literacy Centers<br>Project     | 0               | 2760      | \$405,731       |                  |            | 10/31/2023                                 |
| 69 | Jamboree Housing Corporation                                 | Puerto del Sol Apartments                     | Long Beach      | 498       | \$23,567        |                  | \$12,483   | 8/31/2017                                  |
| 70 | Jamboree Housing Corporation                                 | Ceres Way Apartments                          | Fontana         | 138       | \$11,877        |                  | \$9,638    | 9/30/2018                                  |
| 71 | Jamboree Housing Corporation                                 | Woodglen Vista Apartments                     | Santee          | 432       | \$10,677        |                  | \$10,637   | 9/30/2018                                  |
| 72 | Jamboree Housing Corporation                                 | Ceres Court Apartments                        | Fontana         | 147       | \$12,798        |                  | \$8,363    | 9/30/2018                                  |
| 73 | Long Beach Affordable Housing<br>Coalition (LBAHC)           | West Park                                     | Los Angeles     | 196       | \$34,561        |                  |            | 8/30/2022                                  |
| 74 | Long Beach Affordable Housing<br>Coalition (LBAHC)           | Grace Manor                                   | Carson          | 100       | \$25,007        |                  |            | 8/30/2022                                  |
| 75 | Long Beach Affordable Housing<br>Coalition (LBAHC)           | Metro West Apts                               | Los Angeles     | 67        | \$25,347        |                  |            | 8/30/2022                                  |
| 76 | Mutual Housing California                                    | Mutual Housing at the Highlands               | North Highlands | 141       | \$49,533        |                  | \$31,964   | 8/31/2018                                  |
| 77 | Mutual Housing California                                    | Lemon Hill                                    | Sacramento      | 282       | \$42,058        |                  | \$25,118   | 8/31/2018                                  |
| 78 | Mutual Housing California                                    | New Harmony                                   | Davis           | 195       | \$38,122        |                  | \$26,251   | 8/31/2018                                  |
| 79 | Mutual Housing California                                    | Owendale                                      | Davis           | 91        | \$25,670        |                  | \$19,722   | 8/31/2018                                  |
| 80 | Mutual Housing California                                    | Mutual Housing at Sky Park                    | Sacramento      | 258       | \$44,289        |                  | \$27,997   | 8/31/2018                                  |
| 81 | Mutual Housing California                                    | Mutual Housing at Spring Lake                 | Woodland        | 335       | \$35,960        |                  | \$24,763   | 8/31/2018                                  |
| 82 | Mutual Housing California                                    | Mutual Housing at Dixianne                    | Sacramento      | 184       | \$40,500        |                  | \$22,764   | 6/30/2019                                  |
| 83 | Mutual Housing California                                    | Victory Townhomes Mutual<br>Housing Community | Sacramento      | 70        | \$30,250        |                  | \$21,217   | 6/30/2019                                  |
| 84 | Mutual Housing California                                    | Mutual Housing on the Greenway                | Sacramento      | 168       | \$40,100        |                  | \$27,524   | 6/30/2019                                  |
| 85 | Mutual Housing California                                    | Glen Ellen Mutual Housing<br>Community        | Sacramento      | 96        | \$34,250        |                  | \$24,564   | 6/30/2019                                  |

|     | Recipient                                        | Project                                          | City          | Residents | Grant<br>Amount | Payments<br>2022 | Total Paid | Completion Date or Planned Completion Date |
|-----|--------------------------------------------------|--------------------------------------------------|---------------|-----------|-----------------|------------------|------------|--------------------------------------------|
| 86  | Mutual Housing California                        | Mutual Housing at Norwood                        | Sacramento    | 305       | \$49,848        |                  | \$28,891   | 6/30/2019                                  |
| 87  | Mutual Housing California                        | Mutual Housing at River Garden                   | Sacramento    | 581       | \$48,898        |                  | \$29,246   | 6/30/2019                                  |
| 88  | Mutual Housing California                        | Moore Village Mutual Housing<br>Community        | Davis         | 154       | \$41,700        |                  | \$25,824   | 6/30/2019                                  |
| 89  | Mutual Housing California                        | Twin Pines Mutual Housing<br>Community           | Davis         | 80        | \$34,900        |                  | \$22,411   | 6/30/2019                                  |
| 90  | Mutual Housing California                        | Tremont Green Mutual Housing<br>Community        | Davis         | 94        | \$34,650        |                  | \$23,272   | 6/30/2019                                  |
| 91  | Oakland Housing Authority                        | Lockwood Learning Center                         | Oakland       | 804       | \$98,495        |                  | \$61,280   | 6/30/2020                                  |
| 92  | Peoples' Self-Help Housing                       | Ocean View Manor                                 | Morro Bay     | 40        | \$13,575        |                  | \$9,212    | 8/15/2019                                  |
| 93  | Peoples' Self-Help Housing                       | Oceanside Gardens                                | Morro Bay     | 21        | \$7,883         |                  | \$6,726    | 8/15/2019                                  |
| 94  | Petaluma Ecumenical Properties (PEP Housing)     | 575 Vallejo Street Senior<br>Apartments Adoption | Petaluma      | 46        | \$10,550        |                  | \$7,023    | 11/9/2016                                  |
| 95  | Petaluma Ecumenical Properties (PEP Housing)     | 579 Vallejo Street Senior<br>Apartments Adoption | Petaluma      | 41        | \$9,430         |                  | \$6,271    | 11/10/2016                                 |
| 96  | Petaluma Ecumenical Properties (PEP Housing)     | Caulfield Lane Senior Apartments<br>Adoption     | Petaluma      | 23        | \$5,220         |                  | \$3,512    | 11/18/2016                                 |
| 97  | Petaluma Ecumenical Properties (PEP Housing)     | Casa Grande Senior Apartments<br>Adoption        | Petaluma      | 60        | \$13,350        |                  | \$9,030    | 11/17/2016                                 |
| 98  | Petaluma Ecumenical Properties (PEP Housing)     | Kellgren Senior Apartments<br>Adoption           | Petaluma      | 53        | \$11,650        |                  | \$7,776    | 11/4/2016                                  |
| 99  | Petaluma Ecumenical Properties (PEP Housing)     | Acacia Lane Senior Apartments<br>Adoption        | Santa Rosa    | 47        | \$10,190        |                  | \$6,772    | 11/3/2016                                  |
| 100 | San Francisco Housing Development<br>Corporation | Hunters Point East                               | San Francisco | 350       | \$45,967        |                  |            | 10/24/2019                                 |
| 101 | San Francisco Housing Development<br>Corporation | Hunters Point West                               | San Francisco | 496       | \$50,000        |                  | \$31,660   | 7/31/2020                                  |
| 102 | San Francisco Housing Development<br>Corporation | Westbrook                                        | San Francisco | 681       | \$50,000        | \$48,002         | \$48,002   | 11/30/2021                                 |
| 103 | San Francisco Housing Development<br>Corporation | Bayview Commons                                  | San Francisco | 61        | \$23,716        |                  |            | 10/24/2019                                 |

|     | Recipient                                       | Project                         | City          | Residents | Grant<br>Amount | Payments<br>2022 | Total Paid | Completion Date or Planned Completion Date |
|-----|-------------------------------------------------|---------------------------------|---------------|-----------|-----------------|------------------|------------|--------------------------------------------|
| 104 | Satellite Affordable Housing Associates         | Merritt Crossing Adoption       | Oakland       | 95        | \$50,000        |                  | \$48,535   | 9/24/2017                                  |
| 105 | Satellite Affordable Housing Associates         | Arboleda Apartments Adoption    | Walnut Creek  | 92        | \$40,756        |                  | \$40,756   | 6/30/2017                                  |
| 106 | Satellite Affordable Housing Associates         | Strawberry Creek Lodge Adoption | Berkeley      | 150       | \$49,970        |                  | \$49,679   | 9/24/2017                                  |
| 107 | Satellite Affordable Housing Associates         | Valdez Plaza                    | Oakland       | 194       | \$50,000        |                  | \$48,547   | 8/30/2018                                  |
| 108 | Satellite Affordable Housing Associates         | Petaluma Avenue Homes           | Sebastopol    | 99        | \$48,350        |                  | \$48,054   | 8/30/2018                                  |
| 109 | Satellite Affordable Housing Associates         | Amistad House                   | Berkeley      | 63        | \$48,290        |                  | \$47,875   | 10/30/2018                                 |
| 110 | Satellite Affordable Housing Associates         | Satellite Central               | Oakland       | 196       | \$50,000        |                  | \$49,807   | 8/30/2018                                  |
| 111 | Satellite Affordable Housing Associates         | Lakeside Senior Apartments      | Oakland       | 118       | \$46,360        |                  | \$46,360   | 5/31/2019                                  |
| 112 | Satellite Affordable Housing Associates         | Orchards Senior Homes           | Oakland       | 67        | \$34,230        |                  | \$33,838   | 6/30/2019                                  |
| 113 | Satellite Affordable Housing Associates         | Stuart Pratt Manor              | Berkeley      | 47        | \$27,910        |                  | \$27,173   | 7/31/2019                                  |
| 114 | Satellite Affordable Housing Associates         | Columbia Park Manor             | Pittsburg     | 87        | \$41,930        |                  | \$39,991   | 7/31/2019                                  |
| 115 | Satellite Affordable Housing Associates         | Linda Glen                      | Oakland       | 44        | \$31,560        |                  | \$29,978   | 7/31/2019                                  |
| 116 | Satellite Affordable Housing Associates         | Lawrence Moore Manor            | Berkeley      | 50        | \$34,125        |                  | \$31,527   | 7/31/2019                                  |
| 117 | Satellite Affordable Housing Associates         | Beth Asher                      | Oakland       | 53        | \$37,260        |                  | \$33,479   | 7/31/2019                                  |
| 118 | Satellite Affordable Housing Associates         | Sacramento Senior Homes         | Berkeley      | 41        | \$30,150        |                  | \$28,770   | 7/31/2019                                  |
| 119 | Silvercrest, Inc. (non-profit)                  | Viking Village                  | Fresno        | 121       | \$38,894        |                  | \$18,504   | 12/5/2017                                  |
| 120 | Silvercrest, Inc. (non-profit)                  | Parc Grove Commons              | Fresno        | 559       | \$38,894        |                  | \$20,806   | 12/5/2017                                  |
| 121 | Silvercrest, Inc. (non-profit)                  | Parc Grove Northwest            | Fresno        | 381       | \$38,894        |                  | \$16,161   | 12/5/2017                                  |
| 122 | Tabernacle Community Development<br>Corporation | Robert B Pitts Residences       | San Francisco | 203       | \$49,400        |                  | \$34,506   | 2/29/2020                                  |
| 123 | WARD Economic Development<br>Corporation        | Rosa Parks Villas               | Los Angeles   | 75        | \$23,746        |                  |            | 6/30/2022                                  |
| 124 | WARD Economic Development<br>Corporation        | Tuelyn Terrace                  | Los Angeles   | 85        | \$26,820        |                  |            | 6/30/2022                                  |
| 125 | WARD Economic Development<br>Corporation        | Ward Villas                     | Los Angeles   | 140       | \$43,733        |                  |            | 6/30/2022                                  |

|     | Recipient                                          | Project                 | City            | Residents | Grant<br>Amount | Payments<br>2022 | Total Paid  | Completion Date or Planned Completion Date |
|-----|----------------------------------------------------|-------------------------|-----------------|-----------|-----------------|------------------|-------------|--------------------------------------------|
| 126 | West Sacramento Housing<br>Development Corporation | Patio Apartments        | West Sacramento | 56        | \$26,140        |                  | \$12,918    | 12/21/2017                                 |
| 127 | West Sacramento Housing<br>Development Corporation | Washington Courtyards   | West Sacramento | 279       | \$45,760        |                  | \$41,188    | 7/15/2019                                  |
| 128 | West Sacramento Housing<br>Development Corporation | West Capitol Courtyards | West Sacramento | 155       | \$49,984        |                  | \$42,928    | 7/15/2019                                  |
|     |                                                    |                         | Total:          | 29,101    | \$4,671,020     | \$137,020        | \$3,269,800 |                                            |

## Attachment J: Public Housing Infrastructure Projects as of December 2022

|    | Recipient                                                     | Project                            | City          | Housing<br>Units | Grant            | Payments 2022 | Total Payment | Completion Date or<br>Planned Completion<br>Date |
|----|---------------------------------------------------------------|------------------------------------|---------------|------------------|------------------|---------------|---------------|--------------------------------------------------|
| 1  | Abode Communities                                             | Laurel Village                     | Los Angeles   | 80               | \$36,000         |               | \$29,370      | 3/7/2016                                         |
| 2  | Affordable Housing Access                                     | Villa Mirage                       | Rancho Mirage | 98               | \$44,100         |               | \$44,100      | 10/27/2017                                       |
| 3  | Affordable Housing Alliance<br>II, Inc. dba Integrity Housing | Dudley Street Senior<br>Apartments | Pomona        | 84               | \$37,350         |               | \$37,350.50   | 3/15/2017                                        |
| 4  | Affordable Housing Alliance II, Inc. dba Integrity Housing    | Guest House                        | Santa Ana     | 72               | \$32,400         |               | \$32,400      | 7/31/2018                                        |
| 5  | Affordable Housing Alliance II, Inc., dba Integrity Housing   | Dutton Flats                       | Santa Rosa    | 41               | \$55,350         |               | \$55,350      | 11/24/2021                                       |
| 6  | Affordable Housing Alliance II, Inc., dba Integrity Housing   | Stony Point Flats                  | Santa Rosa    | 50               | \$56,750         |               |               | 2/28/2023                                        |
| 7  | Better Opportunity Builders (BOB)                             | Villa Del Mar                      | Fresno        | 48               | \$28,080         |               | \$7,020       | 2/28/2021                                        |
| 8  | Better Opportunity Builders (BOB)                             | Brierwood                          | Fresno        | 50               | \$47,730         |               | \$17,175      | 2/28/2021                                        |
| 9  | Burbank Housing<br>Development Corp.                          | Parklane Apartments                | Petaluma      | 90               | \$39,875         |               | \$38,710      | 9/16/2016                                        |
| 10 | Burbank Housing<br>Development Corp.                          | Crossroads Apartments              | Santa Rosa    | 79               | \$35,287.50      |               | \$35,287.50   | 8/14/2018                                        |
| 11 | Butterfield Retirement LP                                     | Butterfield Retirement             | Morgan Hill   | 114              | \$34,019.50      |               | \$34,019.50   | 9/20/2017                                        |
| 12 | Cabrillo Economic Development Corporation                     | Valle Naranjal Farmwork<br>Housing | Piru          | 68               | \$30,600         |               | \$22,962.50   | 10/3/2016                                        |
| 13 | Cabrillo Economic Development Corporation                     | Montgomery Oaks                    | Ojai          | 21               | <b>\$12,6</b> 00 |               | \$12,600      | 7/27/2016                                        |
| 14 | Chinatown Community<br>Development Center                     | 227 Bay                            | San Francisco | 50               | \$22,312.50      |               | \$22,062.50   | 5/31/2017                                        |
| 15 | Chinatown Community<br>Development Center                     | 990 Pacific                        | San Francisco | 92               | \$40,120         |               | \$39,285      | 11/20/2017                                       |
| 16 | Community Housing Works                                       | Cypress Cove                       | Escondido     | 200              | \$85,000         |               | \$85,000      | 6/27/2017                                        |
| 17 | Community Housing Works                                       | Mayberry Townhomes                 | San Diego     | 70               | \$40,250         |               | \$40,250      | 6/27/2017                                        |

|    | Recipient                                          | Project                              | City         | Housing<br>Units | Grant       | Payments 2022 | Total Payment | Completion Date or<br>Planned Completion<br>Date |
|----|----------------------------------------------------|--------------------------------------|--------------|------------------|-------------|---------------|---------------|--------------------------------------------------|
| 18 | Community Housing Works                            | Northwest Manors II<br>(Mountain)    | Pasadena     | 26               | \$15,600    |               | \$15,600      | 2/9/2017                                         |
| 19 | Community Housing Works                            | Northwest Manors II<br>(Raymond)     | Pasadena     | 18               | \$10,800    |               | \$10,800      | 1/18/2017                                        |
| 20 | Community Housing Works                            | Cedar Nettleton                      | Vista        | 67               | \$30,150    |               | \$30,076      | 1/15/2018                                        |
| 21 | Community Housing Works                            | Mission Cove                         | Oceanside    | 138              | \$41,400    |               | \$41,400      | 7/10/2018                                        |
| 22 | Community Housing Works                            | North Park LGBT Senior               | San Diego    | 76               | \$34,200    |               | \$34,200      | 2/28/2018                                        |
| 23 | Community Housing Works                            | Parks at Fig Garden                  | Fresno       | 366              | \$75,000    |               | \$74,952      | 11/2/2018                                        |
| 24 | Community Housing Works                            | Sunridge Apartments                  | Concord      | 198              | \$59,400    |               | \$59,400      | 11/9/2018                                        |
| 25 | Concerned Citizens of South<br>Central Los Angeles | Roberta Stephens<br>Apartments I     | Los Angeles  | 40               | \$22,255    |               | \$10,350      | 11/9/2018                                        |
| 26 | Concerned Citizens of South<br>Central Los Angeles | Roberta II                           | Los Angeles  | 40               | \$22,255    |               | \$7,650       | 11/12/2018                                       |
| 27 | Concerned Citizens of South<br>Central Los Angeles | Central Avenue Village<br>Apartments | Los Angeles  | 45               | \$24,437.85 |               | \$23,685.57   | 11/1/2015                                        |
| 28 | Concerned Citizens of South<br>Central Los Angeles | ONE WILKINS PLACE                    | Los Angeles  | 18               | \$10,605    |               | \$10,605      | 11/9/2018                                        |
| 29 | Concerned Citizens of South<br>Central Los Angeles | 1410 Apartments                      | Los Angeles  | 12               | \$7,192     |               | \$7,192       | 11/6/2018                                        |
| 30 | Concerned Citizens of South<br>Central Los Angeles | Gwen Bolden Manor                    | Los Angeles  | 24               | \$14,399.28 |               | \$13,846.57   | 10/1/2015                                        |
| 31 | Concerned Citizens of South<br>Central Los Angeles | Juanita Tate Legacy Towers           | Los Angeles  | 118              | \$34,882    |               | \$33,693.60   | 6/30/2017                                        |
| 32 | Deep Green Housing and<br>Community Development    | Broadway Village II                  | Los Angeles  | 50               | \$19,900    |               | \$18,650      | 2/3/2016                                         |
| 33 | EAH Housing Corporation                            | Rodeo Gateway                        | Rodeo        | 50               | \$17,175    |               | \$15,313      | 3/10/2016                                        |
| 34 | EAH Housing Corporation                            | San Clemente                         | Corte Madera | 79               | \$31,923    |               | \$29,736      | 4/21/2016                                        |
| 35 | EAH Housing Corporation                            | Riviera                              | San Rafael   | 28               | \$13,033    |               | \$12,333      | 3/8/2016                                         |
| 36 | EAH Housing Corporation                            | Turina House                         | San Rafael   | 28               | \$12,533    |               | \$11,833      | 3/9/2016                                         |
| 37 | EAH Housing Corporation                            | Floral Gardens                       | Selma        | 56               | \$23,140    |               | \$23,140      | 4/12/2017                                        |

|    | Recipient                                       | Project                                | City                   | Housing<br>Units | Grant       | Payments 2022 | Total Payment | Completion Date or<br>Planned Completion<br>Date |
|----|-------------------------------------------------|----------------------------------------|------------------------|------------------|-------------|---------------|---------------|--------------------------------------------------|
| 38 | EAH Housing Corporation                         | Fountain West                          | Fresno                 | 72               | \$30,792.50 |               | \$30,792.50   | 8/31/2017                                        |
| 39 | EAH Housing Corporation                         | Silver Oak                             | Oakley                 | 24               | \$12,572.50 |               | \$12,572.50   | 9/21/2016                                        |
| 40 | EAH Housing Corporation                         | The Oaks Apartments                    | Walnut Creek           | 36               | \$15,427.50 |               | \$15,427.50   | 6/22/2017                                        |
| 41 | EAH Housing Corporation                         | Palm Court                             | San Jose               | 66               | \$26,127.50 |               | \$26,097.50   | 9/16/2016                                        |
| 42 | EAH Housing Corporation                         | Vista Park I                           | San Jose               | 83               | \$30,607.50 |               | \$30,492.50   | 8/25/2016                                        |
| 43 | EAH Housing Corporation                         | Vista Park II                          | San Jose               | 83               | \$30,607.50 |               | \$30,492.50   | 9/13/2016                                        |
| 44 | EAH Housing Corporation                         | Casa Adobe                             | San Pablo              | 54               | \$21,287.50 |               | \$21,287      | 3/22/2017                                        |
| 45 | EAH Housing Corporation                         | Cochrane Village                       | Morgan Hill            | 96               | \$40,620    |               | \$40,620      | 6/28/2019                                        |
| 46 | EAH Housing Corporation                         | Elena Gardens                          | San Jose               | 168              | \$66,860    |               | \$66,860      | 5/11/2017                                        |
| 47 | EAH Housing Corporation                         | Pollard Plaza                          | San Jose               | 130              | \$49,650    |               | \$49,650      | 8/24/2017                                        |
| 48 | EAH Housing Corporation                         | Village Avante                         | Morgan Hill            | 112              | \$33,600    |               | \$33,600      | 6/6/2019                                         |
| 49 | EAH Housing Corporation                         | Buchanan Park                          | San Francisco          | 68               | \$30,125    |               | \$30,125      | 3/6/2018                                         |
| 50 | EAH Housing Corporation                         | Centertown                             | San Rafael             | 60               | \$26,637.50 |               | \$26,637.50   | 12/7/2017                                        |
| 51 | EAH Housing Corporation                         | Don De Dios                            | San Jose               | 70               | \$31,262.50 |               | \$31,012.50   | 6/28/2018                                        |
| 52 | EAH Housing Corporation                         | Drakes Way                             | Larkspur               | 24               | \$13,832.50 |               | \$13,832.50   | 6/20/2019                                        |
| 53 | EAH Housing Corporation                         | Golden Oaks                            | Oakley                 | 50               | \$29,225    |               | \$28,975      | 11/14/2017                                       |
| 54 | EAH Housing Corporation                         | Los Robles                             | Union City             | 140              | \$42,000    |               | \$42,000      | 6/24/2019                                        |
| 55 | EAH Housing Corporation                         | Point Reyes Family Homes               | Point Reyes<br>Station | 27               | \$16,200    |               | \$16,075      | 3/22/2018                                        |
| 56 | East Bay Asian Local<br>Development Corporation | Jack London Gateway Senior             | Oakland                | 61               | \$19,865    |               | \$19,865      | 12/19/2016                                       |
| 57 | East Bay Asian Local<br>Development Corporation | Seven Directions                       | Oakland                | 36               | \$13,752.50 |               | \$10,852.50   | 4/11/2016                                        |
| 58 | East Bay Asian Local<br>Development Corporation | Prosperity Place (aka 1110<br>Jackson) | Oakland                | 71               | \$31,500.50 |               | \$26,094.10   | 11/17/2016                                       |
| 59 | East Bay Asian Local<br>Development Corporation | Avalon Senior                          | Emeryville             | 67               | \$27,925    |               | \$27,925      | 3/21/2017                                        |

|    | Recipient                                       | Project                | City        | Housing<br>Units | Grant       | Payments 2022 | Total Payment | Completion Date or<br>Planned Completion<br>Date |
|----|-------------------------------------------------|------------------------|-------------|------------------|-------------|---------------|---------------|--------------------------------------------------|
| 60 | East Bay Asian Local<br>Development Corporation | Drasnin Manor          | Oakland     | 26               | \$13,632.50 |               | \$13,632.50   | 1/26/2017                                        |
| 61 | East Bay Asian Local<br>Development Corporation | Giant Road             | San Pablo   | 86               | \$38,115    |               | \$30,735      | 6/23/2017                                        |
| 62 | East Bay Asian Local<br>Development Corporation | Lillie Mae Jones       | Richmond    | 26               | \$11,580    |               | \$11,580      | 6/1/2017                                         |
| 63 | East Bay Asian Local<br>Development Corporation | Oak Park               | Oakland     | 35               | \$16,975    |               | \$16,975      | 1/25/2017                                        |
| 64 | East Bay Asian Local<br>Development Corporation | Slim Jenkins Court     | Oakland     | 32               | \$15,300    |               | \$15,300      | 6/13/2017                                        |
| 65 | East Bay Asian Local<br>Development Corporation | Swans Market           | Oakland     | 18               | \$10,175    |               | \$10,175      | 6/1/2017                                         |
| 66 | East Bay Asian Local<br>Development Corporation | Effie's House          | Oakland     | 21               | \$12,175    |               | \$12,175      | 2/2/2017                                         |
| 67 | East Bay Asian Local<br>Development Corporation | Hugh Taylor House      | Oakland     | 43               | \$20,847.50 |               | \$20,847.50   | 2/9/2017                                         |
| 68 | East Bay Asian Local<br>Development Corporation | Madison Park           | Oakland     | 98               | \$42,605    |               | \$42,605      | 8/2/2017                                         |
| 69 | East Bay Asian Local<br>Development Corporation | Madrone Hotel          | Oakland     | 32               | \$18,087.50 |               | \$18,087.50   | 2/14/2018                                        |
| 70 | East Bay Asian Local<br>Development Corporation | Marcus Garvey          | Oakland     | 22               | \$13,050    |               | \$13,050      | 8/2/2017                                         |
| 71 | East Bay Asian Local<br>Development Corporation | San Pablo Hotel        | Oakland     | 144              | \$42,980    |               | \$42,980      | 3/23/2017                                        |
| 72 | Eden Housing, Inc                               | Jasmine Square         | Morgan Hill | 72               | \$28,028.50 |               | \$28,028.50   | 1/10/2019                                        |
| 73 | Eden Housing, Inc                               | Sequoia Manor          | Fremont     | 81               | \$33,975    |               | \$33,975      | 1/18/2018                                        |
| 74 | Eden Housing, Inc                               | Wheeler Manor 650 5th  | Gilroy      | 21               | \$10,150.50 |               | \$10,150.50   | 11/27/2018                                       |
| 75 | Eden Housing, Inc                               | Wheeler Manor 651 6th  | Gilroy      | 90               | \$35,707.50 |               | \$35,707.50   | 11/27/2018                                       |
| 76 | Eden Housing, Inc                               | Eden Essei Terrace     | Hayward     | 100              | \$36,575    |               | \$36,575      | 9/21/2017                                        |
| 77 | Eden Housing, Inc                               | Hayward Senior         | Hayward     | 60               | \$24,375    |               | \$24,375      | 4/4/2018                                         |
| 78 | Eden Housing, Inc                               | Josephine Lum Lodge AB | Hayward     | 78               | \$31,982.50 |               | \$31,982.50   | 12/28/2018                                       |

|     | Recipient                                        | Project                         | City          | Housing<br>Units | Grant       | Payments 2022 | Total Payment | Completion Date or<br>Planned Completion<br>Date |
|-----|--------------------------------------------------|---------------------------------|---------------|------------------|-------------|---------------|---------------|--------------------------------------------------|
| 79  | Eden Housing, Inc                                | Josephine Lum Lodge CD          | Hayward       | 72               | \$29,505    |               | \$29,505      | 12/28/2018                                       |
| 80  | Eden Housing, Inc                                | Warner Creek                    | Novato        | 61               | \$25,357.50 |               | \$25,357.50   | 1/24/2018                                        |
| 81  | Eden Housing, Inc                                | Tienda Drive Senior             | Lodi          | 80               | \$34,750    |               | \$34,625      | 9/14/2017                                        |
| 82  | Eden South Bay, Inc.                             | Camphora Apartments             | Soledad       | 44               | \$26,197.50 |               | \$26,197.50   | 6/17/2016                                        |
| 83  | Episcopal Community<br>Services of San Francisco | Canon Barcus Community<br>House | San Francisco | 48               | \$21,407.50 |               | \$21,407.50   | 1/10/2017                                        |
| 84  | Episcopal Community<br>Services of San Francisco | Canon Kip Community<br>House    | San Francisco | 104              | \$30,847.50 |               | \$30,847.50   | 12/21/2016                                       |
| 85  | Episcopal Community<br>Services of San Francisco | Bishop Swing Community<br>House | San Francisco | 135              | \$38,685    |               | \$38,685      | 1/24/2017                                        |
| 86  | First Community Housing                          | Casa Feliz Studios              | San Jose      | 60               | \$22,700    |               | \$16,200      | 1/6/2016                                         |
| 87  | First Community Housing                          | Craig Gardens                   | San Jose      | 90               | \$26,100    |               | \$25,425      | 12/3/2015                                        |
| 88  | First Community Housing                          | El Paseo                        | San Jose      | 98               | \$33,432.50 |               | \$32,733      | 2/17/2016                                        |
| 89  | First Community Housing                          | Los Esteros                     | San Jose      | 246              | \$66,690    |               | \$63,340      | 1/26/2016                                        |
| 90  | First Community Housing                          | Murphy Ranch                    | Morgan Hill   | 100              | \$34,837.50 |               | \$33,037      | 9/28/2015                                        |
| 91  | First Community Housing                          | Villa Montgomery                | Redwood City  | 58               | \$18,845    |               | \$18,395      | 3/11/2016                                        |
| 92  | First Community Housing                          | Bay Avenue Senior               | Capitola      | 109              | \$32,655    |               | \$26,147.50   | 1/28/2016                                        |
| 93  | First Community Housing                          | Betty Ann Gardens               | San Jose      | 76               | \$29,427.50 |               | \$29,047.50   | 6/21/2016                                        |
| 94  | First Community Housing                          | Creekview Inn                   | San Jose      | 25               | \$8,150     |               | \$8,025       | 1/26/2016                                        |
| 95  | First Community Housing                          | Guadalupe Apartments            | San Jose      | 23               | \$13,582.50 |               | \$12,467.50   | 5/7/2016                                         |
| 96  | First Community Housing                          | Orchard Gardens                 | Sunnyvale     | 62               | \$21,680    |               | \$17,330      | 6/8/2016                                         |
| 97  | First Community Housing                          | Paula Apartments                | San Jose      | 21               | \$10,152    |               | \$10,047      | 4/7/2016                                         |
| 98  | First Community Housing                          | Troy Apartments                 | San Jose      | 30               | \$16,475    |               | \$15,425      | 5/12/2016                                        |
| 99  | First Community Housing                          | Curtner Studios                 | San Jose      | 179              | \$53,532.50 |               | \$53,532.50   | 4/19/2017                                        |
| 100 | First Community Housing                          | Second Street Studios           | San Jose      | 135              | \$40,350    |               | \$40,350      | 1/23/2019                                        |

|     | Recipient                                         | Project                                    | City          | Housing<br>Units | Grant        | Payments 2022 | Total Payment | Completion Date or<br>Planned Completion<br>Date |
|-----|---------------------------------------------------|--------------------------------------------|---------------|------------------|--------------|---------------|---------------|--------------------------------------------------|
| 101 | Global CVCAH                                      | Clinton Apartments                         | Mecca         | 59               | \$25,960     |               | \$25,960      | 3/1/2017                                         |
| 102 | Global CVCAH                                      | Bay Family                                 | Moreno Valley | 61               | \$26,840     |               | \$26,840      | 11/22/2016                                       |
| 103 | Global CVCAH                                      | La Amistad                                 | Mendota       | 81               | \$35,640     |               | \$35,640      | 11/10/2016                                       |
| 104 | Global CVCAH                                      | Lincoln Family                             | Mecca         | 57               | \$25,080     |               | \$25,080      | 3/1/2017                                         |
| 105 | Global CVCAH                                      | Meridian Family                            | Sacramento    | 47               | \$25,850     |               | \$25,850      | 7/7/2017                                         |
| 106 | Global CVCAH                                      | Mirage Vista                               | Pixley        | 55               | \$24,200     |               | \$24,200      | 11/23/2016                                       |
| 107 | Global CVCAH                                      | Perris Isle Senior                         | Moreno Valley | 189              | \$85,050     |               | \$85,050      | 7/18/2017                                        |
| 108 | Global CVCAH                                      | Sunnyview I                                | Delano        | 70               | \$29,750     |               | \$29,750      | 11/21/2016                                       |
| 109 | Global CVCAH                                      | Sunnyview II                               | Delano        | 70               | \$29,750     |               | \$29,750      | 11/21/2016                                       |
| 110 | HIP Housing                                       | Edgewater Isle                             | San Mateo     | 92               | \$29,342.50  |               | \$21,892.50   | 3/30/2016                                        |
| 111 | Housing Authority of Fresno<br>County             | Maldonado Migrant Center                   | Firebaugh     | 64               | \$28,800     | \$21,600      | \$28,800      | 3/31/2022                                        |
| 112 | Housing Authority of the City of Fresno, CA       | Dayton Square                              | Fresno        | 66               | \$29,370     |               | \$22,456.50   | 7/19/2021                                        |
| 113 | Housing Authority of the City of Fresno, CA       | El Cortez                                  | Fresno        | 48               | \$27,840     |               | \$27,840      | 9/25/2018                                        |
| 114 | Housing Authority of the City of Los Angeles      | Independent Towers<br>(Independent Square) | Los Angeles   | 196              | \$58,697.50  |               | \$58,689.50   | 5/26/2016                                        |
| 115 | Housing Authority of the City of Los Angeles      | Union Towers                               | Los Angeles   | 200              | \$60,000     |               | \$59,970      | 5/26/2016                                        |
| 116 | Housing Authority of the City of Los Angeles      | San Fernando Gardens                       | Pacoima       | 448              | \$200,977.50 |               | \$200,977     | 6/8/2017                                         |
| 117 | Housing Authority of the City of San Buenaventura | Buena Vida Family                          | Ventura       | 20               | \$11,925     |               | \$11,925      | 8/15/2018                                        |
| 118 | Housing Authority of the City of San Buenaventura | Westview                                   | Ventura       | 100              | \$44,962.50  |               | \$44,962.50   | 4/19/2019                                        |
| 119 | Housing Authority of the County of Kern           | Arvin Sun Gardens                          | Arvin         | 50               | \$30,000     |               | \$30,000      | 5/31/2019                                        |
| 120 | Housing Authority of the County of Kern           | Baker Street                               | Bakersfield   | 37               | \$22,200     |               | \$22,150      | 8/31/2017                                        |

|     | Recipient                                           | Project                    | City        | Housing<br>Units | Grant    | Payments 2022 | Total Payment | Completion Date or<br>Planned Completion<br>Date |
|-----|-----------------------------------------------------|----------------------------|-------------|------------------|----------|---------------|---------------|--------------------------------------------------|
| 121 | Housing Authority of the County of Kern             | Green Gardens              | Bakersfield | 104              | \$31,200 |               | \$31,200      | 10/5/2017                                        |
| 122 | Housing Authority of the County of Kern             | Homer Harrison             | Delano      | 50               | \$30,000 |               | \$30,000      | 8/31/2017                                        |
| 123 | Housing Authority of the County of Kern             | Monterey St                | Bakersfield | 16               | \$15,808 |               | \$15,808      | 12/12/2019                                       |
| 124 | Housing Authority of the County of Kern             | Park Place Apartments      | Bakersfield | 80               | \$36,000 |               | \$36,000      | 8/31/2017                                        |
| 125 | Housing Authority of the County of Kern             | Plaza Towers               | Bakersfield | 117              | \$35,100 |               | \$35,100      | 8/31/2017                                        |
| 126 | Housing Authority of the County of Kern             | Plaza Towers Annex         | Bakersfield | 82               | \$36,900 |               | \$36,900      | 8/31/2017                                        |
| 127 | Housing Authority of the County of Kern             | Quincy St. Apartments      | Delano      | 32               | \$19,200 |               | \$19,200      | 8/31/2017                                        |
| 128 | Housing Authority of the County of Kern             | Village Congressional      | Arvin       | 60               | \$51,000 |               | \$51,000      | 5/31/2019                                        |
| 129 | Housing Authority of the County of Kern             | Village Park Apartments    | Bakersfield | 60               | \$27,000 |               | \$27,000      | 8/31/2017                                        |
| 130 | Housing Authority of the County of Kern             | Pinewood Glen              | Bakersfield | 110              | \$33,000 |               | \$33,000      | 8/31/2017                                        |
| 131 | Housing Authority of the County of Kern             | Residence at West Columbus | Bakersfield | 50               | \$30,000 |               | \$30,000      | 8/31/2017                                        |
| 132 | Housing Authority of the County of Kern             | Residence at Old Town Kern | Bakersfield | 30               | \$18,000 |               | \$18,000      | 8/31/2017                                        |
| 133 | Housing Authority of the County of Kern             | Arivn FLC                  | Bakersfield | 88               | \$74,800 |               | \$74,800      | 11/13/2019                                       |
| 134 | Housing Authority of the County of Kern             | Parkview                   | Arvin       | 28               | \$27,300 |               | \$27,300      | 5/16/2019                                        |
| 135 | Housing Authority of the<br>County of Santa Barbara | Parkside Garden Apartments | Lompoc      | 48               | \$28,800 |               | \$28,800      | 1/31/2018                                        |
| 136 | Housing Authority of the<br>County of Santa Barbara | Miller Plaza               | Lompoc      | 24               | \$22,128 |               | \$22,128      | 1/31/2018                                        |
| 137 | Housing Authority of the<br>County of Santa Barbara | Lompoc Gardens I           | Lompoc      | 40               | \$33,800 |               | \$33,800      | 1/31/2018                                        |

|     | Recipient                                           | Project                       | City          | Housing<br>Units | Grant       | Payments 2022 | Total Payment | Completion Date or<br>Planned Completion<br>Date |
|-----|-----------------------------------------------------|-------------------------------|---------------|------------------|-------------|---------------|---------------|--------------------------------------------------|
| 138 | Housing Authority of the<br>County of Santa Barbara | Lompoc Gardens II             | Lompoc        | 35               | \$33,075    |               | \$33,075      | 1/31/2018                                        |
| 139 | Long Beach Affordable<br>Housing Coalition          | Metro West Apartments         | Los Angeles   | 40               | \$18,176    |               | \$8,576       | 12/31/2022                                       |
| 140 | Long Beach Affordable<br>Housing Coalition          | Beverly Manor                 | Los Angeles   | 59               | \$26,550    |               | \$15,932      | 12/31/2021                                       |
| 141 | Long Beach Affordable<br>Housing Coalition          | Grace Manor                   | Carson        | 38               | \$21,516.73 |               | \$12,286      | 12/31/2022                                       |
| 142 | Long Beach Affordable<br>Housing Coalition          | Acacia Street Apartments      | Inglewood     | 23               | \$12,487    |               |               | 12/31/2022                                       |
| 143 | Long Beach Affordable<br>Housing Coalition          | Carlin Avenue Apartments      | Lynwood       | 15               | \$8,250     |               |               | 12/31/2022                                       |
| 144 | Long Beach Affordable<br>Housing Coalition          | Raymond Avenue<br>Apartments  | Long Beach    | 8                | \$4,730     |               |               | 12/31/2022                                       |
| 145 | Long Beach Affordable<br>Housing Coalition          | Somerset Avenue<br>Apartments | Paramount     | 24               | \$12,440    |               |               | 12/31/2022                                       |
| 146 | Long Beach Affordable<br>Housing Coalition          | Louise Avenue Apartments      | Lynwood       | 14               | \$7,970     |               |               | 12/31/2022                                       |
| 147 | Mary Elizabeth Inn                                  | Mary Elizabeth Inn            | San Francisco | 92               | \$40,271    |               | \$40,121      | 10/19/2017                                       |
| 148 | Mary Elizabeth Inn                                  | The Verona                    | San Francisco | 65               | \$28,278    |               | \$28,273      | 4/5/2017                                         |
| 149 | Mercy Housing California                            | Sunset Valley Duplexes        | Wheatland     | 88               | \$31,520    |               | \$29,320      | 1/14/2016                                        |
| 150 | Mercy Housing California                            | Mather Veterans Village       | Mather        | 50               | \$21,662.50 |               | \$16,414.91   | 5/23/2016                                        |
| 151 | Mercy Housing California                            | Land Park Woods               | Sacramento    | 75               | \$33,675    |               | \$33,550      | 6/22/2017                                        |
| 152 | Mercy Housing California                            | 623 Vernon                    | Roseville     | 58               | \$25,660    |               | \$25,660      | 10/25/2018                                       |
| 153 | Mercy Housing California                            | 180 Beamer                    | Woodland      | 80               | \$35,675    |               | \$35,675      | 12/17/2018                                       |
| 154 | MidPen Housing                                      | Fetters Apartments            | Sonoma        | 60               | \$26,770    |               | \$26,770      | 2/7/2017                                         |
| 155 | MidPen Housing                                      | St. Stephens Senior Housing   | Santa Cruz    | 40               | \$23,509    |               | \$23,509      | 5/22/2017                                        |
| 156 | MidPen Housing                                      | Celestina Gardens             | Sonoma        | 40               | \$22,589    |               | \$22,589      | 12/31/2019                                       |
| 157 | MidPen Housing Corporation                          | Donner Lofts                  | San Jose      | 102              | \$30,442.50 |               | \$30,442.50   | 5/18/2016                                        |

|     | Recipient                                  | Project                          | City           | Housing<br>Units | Grant       | Payments 2022 | Total Payment | Completion Date or<br>Planned Completion<br>Date |
|-----|--------------------------------------------|----------------------------------|----------------|------------------|-------------|---------------|---------------|--------------------------------------------------|
| 158 | MidPen Housing Corporation                 | Foster Square                    | Foster City    | 66               | \$28,833    |               | \$28,833      | 8/22/2016                                        |
| 159 | MidPen Housing Corporation                 | Laguna Commons                   | Fremont        | 64               | \$28,752    |               | \$28,432      | 8/30/2016                                        |
| 160 | Mid-Peninsula The Farm, Inc                | University Avenue Senior         | East Palo Alto | 41               | \$24,192.50 |               | \$24,192.50   | 7/14/2017                                        |
| 161 | Mid-Peninsula The Farm, Inc.               | Onizuka Crossing                 | Sunnyvale      | 58               | \$23,572    |               | \$23,572      | 4/26/2016                                        |
| 162 | Mid-Peninsula The Farm, Inc.               | 6800 Mission                     | Daly City      | 52               | \$23,400    |               | \$23,400      | 3/23/2017                                        |
| 163 | Mid-Peninsula The Farm, Inc.               | Sequoia Belle Haven              | Menlo Park     | 90               | \$39,794    |               | \$39,794      | 2/20/2017                                        |
| 164 | Mutual Housing California                  | Lemon Hill Townhomes             | Sacramento     | 74               | \$31,885    |               | \$30,035      | 12/10/2015                                       |
| 165 | Mutual Housing California                  | Los Robles                       | Sacramento     | 80               | \$35,287.50 |               | \$34,293      | 12/8/2015                                        |
| 166 | Mutual Housing California                  | Mutual Housing at Foothill Farms | Sacramento     | 98               | \$43,575    |               | \$43,085      | 1/19/2017                                        |
| 167 | Napa Valley Community<br>Housing           | Arroyo Grande Villas             | Yountville     | 25               | \$20,625    |               | \$20,625      | 2/22/2018                                        |
| 168 | Napa Valley Community<br>Housing           | Magnolia Park Townhomes          | Napa           | 29               | \$23,925    |               | \$23,925      | 2/22/2018                                        |
| 169 | Napa Valley Community<br>Housing           | Mayacamas Village                | Napa           | 51               | \$41,565    |               | \$41,565      | 2/23/2018                                        |
| 170 | Napa Valley Community<br>Housing           | Napa Park Homes                  | Napa           | 140              | \$63,700    |               | \$63,700      | 2/27/2018                                        |
| 171 | Napa Valley Community<br>Housing           | Oak Creek Terrace                | Napa           | 41               | \$30,955    |               | \$30,955      | 2/22/2018                                        |
| 172 | Napa Valley Community<br>Housing           | Pecan Court Apartments           | Napa           | 25               | \$23,875    |               | \$23,875      | 3/5/2018                                         |
| 173 | Napa Valley Community<br>Housing           | Silverado Creek Apartments       | Napa           | 102              | \$66,810    |               | \$66,809.50   | 2/20/2018                                        |
| 174 | Napa Valley Community<br>Housing           | The Reserve of Napa              | Napa           | 117              | \$64,350    |               | \$64,350      | 2/21/2018                                        |
| 175 | Napa Valley Community<br>Housing           | Villa de Adobe Apartments        | Napa           | 16               | \$15,600    |               | \$15,600      | 2/21/2018                                        |
| 176 | Northern Valley Catholic<br>Social Service | The Woodlands Apartments II      | Redding        | 20               | \$35,949    |               | \$33,671.82   | 7/31/2020                                        |

|     | Recipient                  | Project                     | City          | Housing<br>Units | Grant    | Payments 2022 | Total Payment | Completion Date or<br>Planned Completion<br>Date |
|-----|----------------------------|-----------------------------|---------------|------------------|----------|---------------|---------------|--------------------------------------------------|
| 177 | Peoples' Self-Help Housing | Atascadero Gardens          | Atascadero    | 18               | \$10,800 |               | \$10,800      | 1/14/2019                                        |
| 178 | Peoples' Self-Help Housing | Belridge Street Apartments  | Oceano        | 12               | \$7,200  |               | \$7,200       | 11/26/2019                                       |
| 179 | Peoples' Self-Help Housing | Canyon Creek Apartments     | Paso Robles   | 68               | \$30,600 |               | \$30,600      | 8/30/2017                                        |
| 180 | Peoples' Self-Help Housing | Casas Las Granadas          | Santa Barbara | 12               | \$7,200  |               | \$7,200       | 11/26/2019                                       |
| 181 | Peoples' Self-Help Housing | Cawelti Court               | Arroyo Grande | 28               | \$16,800 |               | \$16,800      | 8/30/2017                                        |
| 182 | Peoples' Self-Help Housing | Chapel Court                | Carpinteria   | 28               | \$16,800 |               | \$16,800      | 9/7/2019                                         |
| 183 | Peoples' Self-Help Housing | College Park                | Lompoc        | 35               | \$21,000 |               | \$21,000      | 8/30/2017                                        |
| 184 | Peoples' Self-Help Housing | Courtland Street Apartments | Arroyo Grande | 36               | \$21,600 |               | \$21,600      | 8/30/2017                                        |
| 185 | Peoples' Self-Help Housing | Creekside Gardens           | Paso Robles   | 29               | \$17,400 |               | \$17,400      | 8/30/2017                                        |
| 186 | Peoples' Self-Help Housing | Creston Gardens             | Paso Robles   | 60               | \$27,000 |               | \$27,000      | 7/11/2018                                        |
| 187 | Peoples' Self-Help Housing | Dahlia Court                | Carpinetria   | 55               | \$52,250 |               | \$52,250      | 12/19/2018                                       |
| 188 | Peoples' Self-Help Housing | Dahlia Court II             | Carpinteria   | 33               | \$31,350 |               | \$31,350      | 11/5/2018                                        |
| 189 | Peoples' Self-Help Housing | El Patio Hotel              | Ventura       | 42               | \$25,200 |               | \$25,200      | 8/30/2017                                        |
| 190 | Peoples' Self-Help Housing | Isle Vista Apartments       | Isla Vista    | 56               | \$30,800 |               | \$30,800      | 11/5/2018                                        |
| 191 | Peoples' Self-Help Housing | Juniper Street Apartments   | Arroyo Grande | 14               | \$8,400  |               | \$8,400       | 4/30/2019                                        |
| 192 | Peoples' Self-Help Housing | La Brisa Marina             | Oceano        | 16               | \$9,600  |               | \$9,600       | 2/1/2019                                         |
| 193 | Peoples' Self-Help Housing | Lachen Tara                 | Avila Beach   | 29               | \$17,400 |               | \$17,400      | 8/30/2017                                        |
| 194 | Peoples' Self-Help Housing | Ladera Street Apartments    | Santa Barbara | 51               | \$28,050 |               | \$28,050      | 11/5/2018                                        |
| 195 | Peoples' Self-Help Housing | Los Adobes de Maria I       | Santa Maria   | 65               | \$29,250 |               | \$29,250      | 8/30/2017                                        |
| 196 | Peoples' Self-Help Housing | Los Adobes de Maria II      | Santa Maria   | 52               | \$23,400 |               | \$23,400      | 8/30/2017                                        |
| 197 | Peoples' Self-Help Housing | Los Robles Terrace          | Paso Robles   | 40               | \$24,000 |               | \$24,000      | 8/30/2017                                        |
| 198 | Peoples' Self-Help Housing | Mariposa Town Homes         | Orcutt        | 80               | \$76,000 |               | \$76,000      | 10/26/2017                                       |
| 199 | Peoples' Self-Help Housing | Oak Forest Apartments       | Arroyo Grande | 20               | \$12,000 |               | \$12,000      | 12/19/2018                                       |
| 200 | Peoples' Self-Help Housing | Ocean View Manor            | Morro Bay     | 40               | \$24,000 |               | \$24,000      | 8/30/2017                                        |

|     | Recipient                                 | Project                        | City                     | Housing<br>Units | Grant    | Payments 2022 | Total Payment | Completion Date or<br>Planned Completion<br>Date |
|-----|-------------------------------------------|--------------------------------|--------------------------|------------------|----------|---------------|---------------|--------------------------------------------------|
| 201 | Peoples' Self-Help Housing                | Oceanside Gardens              | Morro Bay                | 21               | \$12,600 |               | \$12,600      | 8/30/2017                                        |
| 202 | Peoples' Self-Help Housing                | Pacific View Apartments        | Morro Bay                | 26               | \$15,600 |               | \$15,600      | 8/30/2017                                        |
| 203 | Peoples' Self-Help Housing                | River View Townhomes           | Guadalupe                | 80               | \$36,000 |               | \$36,000      | 8/30/2017                                        |
| 204 | Peoples' Self-Help Housing                | Rolling Hills Apartments       | Templeton                | 53               | \$49,025 |               | \$49,025      | 10/24/2019                                       |
| 205 | Peoples' Self-Help Housing                | Schoolhouse Lane<br>Apartments | Cambria                  | 24               | \$14,400 |               | \$14,400      | 8/30/2017                                        |
| 206 | Peoples' Self-Help Housing                | Sea Breeze Apartments          | Los Osos                 | 29               | \$17,400 |               | \$17,400      | 7/26/2019                                        |
| 207 | Peoples' Self-Help Housing                | Sea Haven Apartments           | Pismo Beach              | 12               | \$7,200  |               | \$7,200       | 4/9/2019                                         |
| 208 | Peoples' Self-Help Housing                | Sequoia Apartments             | Morro Bay                | 12               | \$7,200  |               | \$7,200       | 2/1/2019                                         |
| 209 | Peoples' Self-Help Housing                | South Bay Apartments           | Los Osos                 | 75               | \$33,750 |               | \$33,750      | 7/26/2019                                        |
| 210 | Peoples' Self-Help Housing                | Storke Ranch Apartments        | Goleta                   | 36               | \$27,180 |               | \$27,180      | 12/19/2018                                       |
| 211 | Peoples' Self-Help Housing                | Templeton Place                | Templeton                | 29               | \$17,400 |               | \$17,400      | 8/30/2017                                        |
| 212 | Peoples' Self-Help Housing                | The Villas at Higuera          | San Luis Obispo          | 28               | \$16,800 |               | \$16,800      | 8/30/2017                                        |
| 213 | Peoples' Self-Help Housing                | Valentine Court I              | Santa Maria              | 35               | \$21,000 |               | \$21,000      | 12/19/2018                                       |
| 214 | Peoples' Self-Help Housing                | Valentine Court II             | Santa Maria              | 18               | \$10,800 |               | \$10,800      | 5/10/2019                                        |
| 215 | Peoples' Self-Help Housing                | Valentine Court III            | Santa Ma <del>r</del> ia | 9                | \$5,400  |               | \$5,400       | 5/10/2019                                        |
| 216 | Peoples' Self-Help Housing                | Victoria Hotel                 | Santa Barbara            | 28               | \$16,800 |               | \$16,800      | 8/30/2017                                        |
| 217 | Peoples' Self-Help Housing                | Victoria Street Bungalows      | Santa Barbara            | 16               | \$15,200 |               | \$15,200      | 6/7/2018                                         |
| 218 | Peoples' Self-Help Housing                | Villa La Esperanza             | Goleta                   | 83               | \$53,950 |               | \$53,950      | 12/19/2018                                       |
| 219 | People's Self-Help Housing<br>Corporation | Broad Street Place             | San Luis Obispo          | 40               | \$25,545 |               |               | 1/31/2024                                        |
| 220 | People's Self-Help Housing<br>Corporation | Casa de los Carneros           | Goleta                   | 70               | \$94,500 |               |               | 1/31/2024                                        |
| 221 | People's Self-Help Housing<br>Corporation | Casas de las Flores            | Carpinteria              | 43               | \$47,945 |               |               | 1/31/2024                                        |
| 222 | People's Self-Help Housing<br>Corporation | Jardin de las Rosas            | Santa Barbara            | 40               | \$47,000 |               |               | 1/31/2024                                        |

|     | Recipient                                       | Project               | City                                          | Housing<br>Units | Grant       | Payments 2022 | Total Payment | Completion Date or<br>Planned Completion<br>Date |
|-----|-------------------------------------------------|-----------------------|-----------------------------------------------|------------------|-------------|---------------|---------------|--------------------------------------------------|
| 223 | People's Self-Help Housing<br>Corporation       | People's Place        | Santa Paula                                   | 68               | \$52,198    |               |               | 1/31/2024                                        |
| 224 | People's Self-Help Housing<br>Corporation       | Pismo Creek Bungalows | Pismo Beach                                   | 14               | \$18,410    |               |               | 1/31/2024                                        |
| 225 | People's Self-Help Housing<br>Corporation       | Pismo Terrace         | Pismo Beach                                   | 50               | \$45,160    |               |               | 1/31/2024                                        |
| 226 | People's Self-Help Housing<br>Corporation       | Rolling Hills II      | Templeton                                     | 30               | \$48,000    |               |               | 1/31/2024                                        |
| 227 | People's Self-Help Housing<br>Corporation       | Templeton Place       | Templeton                                     | 36               | \$40,140    |               |               | 1/31/2024                                        |
| 228 | People's Self-Help Housing<br>Corporation       | Tiburon Place         | San Luis Obispo                               | 68               | \$56,445    |               |               | 1/31/2024                                        |
| 229 | PEP Housing                                     | Casa Grande           | Petaluma                                      | 58               | \$24,029    |               | \$20,619      | 1/28/2016                                        |
| 230 | PEP Housing                                     | Caulfield Lane        | Petaluma                                      | 22               | \$12,501    |               | \$9,661       | 1/28/2016                                        |
| 231 | PEP Housing                                     | Mountain View         | Petaluma                                      | 24               | \$10,087    |               | \$9,617       | 2/2/2016                                         |
| 232 | PEP Housing                                     | Sun House Senior      | Ukiah                                         | 42               | \$20,802.50 |               | \$20,802.50   | 9/15/2017                                        |
| 233 | Petaluma Ecumenical<br>Properties (PEP Housing) | 575 Vallejo           | Petaluma                                      | 45               | \$16,822    |               | \$14,566      | 6/22/2015                                        |
| 234 | Petaluma Ecumenical<br>Properties (PEP Housing) | 579 Vallejo           | Petaluma                                      | 40               | \$12,295    |               | \$11,419      | 6/23/2015                                        |
| 235 | Petaluma Ecumenical<br>Properties (PEP Housing) | 167 Edith             | Petaluma                                      | 24               | \$10,675    |               | \$9,300       | 6/23/2015                                        |
| 236 | Petaluma Ecumenical<br>Properties (PEP Housing) | 210 Douglas           | Petaluma                                      | 24               | \$10,287    |               | \$9,197       | 6/23/2015                                        |
| 237 | Petaluma Ecumenical<br>Properties (PEP Housing) | 1275 Lindberg         | Petaluma                                      | 16               | \$8,296     |               | \$7,161       | 6/25/2015                                        |
| 238 | Petaluma Ecumenical<br>Properties (PEP Housing) | 10 Toussin            | Kentfield<br>(unincorporated<br>Marin County) | 13               | \$7,557     |               | \$6,492       | 6/24/2015                                        |
| 239 | Richmond Housing Authority                      | Triangle Court        | Richmond                                      | 98               | \$43,080    |               | \$43,080      | 2/25/2019                                        |
| 240 | Richmond Housing Authority                      | Nevin Plaza           | Richmond                                      | 142              | \$41,520    |               | \$41,520      | 2/25/2019                                        |
| 241 | Richmond Housing Authority                      | Friendship Manor      | Richmond                                      | 58               | \$25,152    |               | \$25,152      | 2/25/2019                                        |

|     | Recipient                                         | Project                                      | City          | Housing<br>Units | Grant       | Payments 2022 | Total Payment | Completion Date or<br>Planned Completion<br>Date |
|-----|---------------------------------------------------|----------------------------------------------|---------------|------------------|-------------|---------------|---------------|--------------------------------------------------|
| 242 | San Francisco Housing<br>Development Corporation  | Bayview Commons                              | San Francisco | 29               | \$17,166    |               | \$17,166      | 11/16/2017                                       |
| 243 | San Francisco Housing<br>Development Corporation  | Hunters Point West                           | San Francisco | 124              | \$36,967    |               | \$36,967      | 3/23/2018                                        |
| 244 | San Francisco Housing<br>Development Corporation  | Hunters Point East                           | San Francisco | 89               | \$39,601    |               | \$39,601      | 6/4/2018                                         |
| 245 | San Francisco Housing<br>Development Corporation  | Westbrook Apartments                         | San Francisco | 227              | \$67,157    |               | \$66,941.16   | 8/30/2019                                        |
| 246 | Satellite Affordable Housing Associates           | Linda Glen                                   | Oakland       | 42               | \$15,519.66 |               | \$15,456.83   | 3/4/2017                                         |
| 247 | Satellite Affordable Housing Associates           | Sacramento Senior Homes                      | Berkeley      | 40               | \$16,844.40 |               | \$16,843.64   | 4/30/2017                                        |
| 248 | Satellite Affordable Housing Associates           | Otterbein Manor                              | Oakland       | 44               | \$15,948.73 |               | \$15,847.40   | 4/26/2017                                        |
| 249 | Satellite Affordable Housing Associates           | Lakeside Senior Apartments                   | Oakland       | 100              | \$23,733.28 |               | \$23,733.64   | 3/2/2017                                         |
| 250 | Satellite Affordable Housing Associates           | Columbia Park Manor                          | Pittsburg     | 79               | \$21,224.84 |               | \$21,224.55   | 3/30/2017                                        |
| 251 | Satellite Affordable Housing<br>Associates        | Lawrence Moore                               | Berkeley      | 46               | \$16,536.60 |               | \$16,536.65   | 5/28/2017                                        |
| 252 | Satellite Affordable Housing<br>Associates (SAHA) | Valdez Plaza                                 | Oakland       | 150              | \$29,400.39 |               | \$26,394.27   | 8/31/2016                                        |
| 253 | Satellite Affordable Housing<br>Associates (SAHA) | Amistad House                                | Oakland       | 60               | \$22,234.60 |               | \$20,292.68   | 10/14/2016                                       |
| 254 | Satellite Affordable Housing<br>Associates (SAHA) | Petaluma Avenue Homes                        | Sebastopol    | 45               | \$17,993.62 |               | \$17,994      | 12/2/2016                                        |
| 255 | Satellite Affordable Housing<br>Associates (SAHA) | Satellite Central                            | Oakland       | 152              | \$33,460.86 |               | \$33,339.03   | 10/14/2016                                       |
| 256 | Satellite Affordable Housing<br>Associates (SAHA) | Beth Asher                                   | Oakland       | 50               | \$30,125    |               | \$17,919.69   | 6/9/2017                                         |
| 257 | Satellite Affordable Housing<br>Associates (SAHA) | Stuart Pratt                                 | Berkeley      | 44               | \$26,638    |               | \$16,581.93   | 5/30/2017                                        |
| 258 | Self Help Enterprises                             | North Park Apartments<br>Housing Corporation | Bakersfield   | 104              | \$31,200    |               | \$31,200      | 5/5/2016                                         |

|     | Recipient                      | Project                                             | City        | Housing<br>Units | Grant     | Payments 2022 | Total Payment | Completion Date or<br>Planned Completion<br>Date |
|-----|--------------------------------|-----------------------------------------------------|-------------|------------------|-----------|---------------|---------------|--------------------------------------------------|
| 259 | Self Help Enterprises          | Almond Court Partners                               | Wasco       | 36               | \$21,600  |               | \$21,600      | 4/19/2016                                        |
| 260 | Self Help Enterprises          | Caliente Creek Partners                             | Arvin       | 46               | \$27,600  |               | \$26,600      | 4/20/2016                                        |
| 261 | Self Help Enterprises          | Rancho Lindo Partners                               | Lamont      | 44               | \$35,200  |               | \$35,200      | 4/13/2017                                        |
| 262 | Self Help Enterprises          | Rolling Hills Partners                              | Newman      | 52               | \$28,600  |               | \$28,600      | 4/13/2017                                        |
| 263 | Self Help Enterprises          | Solinas Village Aka Self Help<br>Communities 1, LLC | McFarland   | 52               | \$35,100  |               | \$35,100      | 4/13/2017                                        |
| 264 | Self Help Enterprises          | Sunrise Villa Partners                              | Wasco       | 44               | \$26,400  |               | \$26,400      | 4/19/2016                                        |
| 265 | Self Help Enterprises          | Villa Hermosa Partners                              | Wasco       | 40               | \$24,000  |               | \$24,000      | 4/22/2016                                        |
| 266 | Self Help Enterprises          | Washington Plaza Partners                           | Earlimart   | 44               | \$26,400  |               | \$26,400      | 4/21/2016                                        |
| 267 | Self-Help Enterprises          | Cottonwood Creek                                    | Madera      | 40               | \$22,800  |               | \$22,800      | 4/20/2016                                        |
| 268 | Self-Help Enterprises          | Lincoln Plaza                                       | Hanford     | 48               | \$24,000  |               | \$24,000      | 4/26/2016                                        |
| 269 | Self-Help Enterprises          | Villa Del Rey                                       | Del Rey     | 48               | \$28,800  |               | \$28,800      | 4/22/2016                                        |
| 270 | Self-Help Enterprises          | Gateway Village                                     | Modesto     | 48               | \$28,800  |               | \$28,800      | 5/2/2018                                         |
| 271 | Self-Help Enterprises          | Goshen Village II                                   | Goshen      | 56               | \$25,200  |               | \$25,200      | 5/2/2018                                         |
| 272 | Self-Help Enterprises          | Parksdale Village II                                | Madera      | 48               | \$28,800  |               | \$28,800      | 5/2/2018                                         |
| 273 | Self-Help Enterprises          | Sand Creek                                          | Orosi       | 60               | \$27,000  |               | \$27,000      | 5/2/2018                                         |
| 274 | Self-Help Enterprises          | Villa de Guadalupe                                  | Orosi       | 60               | \$27,000  |               | \$27,000      | 5/2/2018                                         |
| 275 | Self-Help Enterprises          | Viscaya Gardens                                     | Dinuba      | 48               | \$28,800  |               | \$28,800      | 5/2/2018                                         |
| 276 | Self-Help Enterprises          | Annadale Commons                                    | Fresno      | 40               | \$33,000  |               |               | 1/31/2024                                        |
| 277 | Self-Help Enterprises          | Mariposa Oaks                                       | Mariposa    | 24               | \$120,000 |               |               | 1/31/2024                                        |
| 278 | Self-Help Enterprises          | Nupchi Xo'oy                                        | Porterville | 40               | \$128,000 |               |               | 1/31/2024                                        |
| 279 | Self-Help Enterprises          | Sugar Pine Village                                  | Madera      | 52               | \$68,900  |               |               | 1/31/2024                                        |
| 280 | Silvercrest, Inc. (non-profit) | Parc Grove Commons                                  | Fresno      | 215              | \$64,400  |               | \$59,900      | 4/1/2016                                         |
| 281 | Silvercrest, Inc. (non-profit) | Parc Grove Northwest                                | Fresno      | 148              | \$43,560  |               | \$43,560      | 4/1/2016                                         |

|     | Recipient                      | Project                 | City        | Housing<br>Units | Grant     | Payments 2022                                   | Total Payment | Completion Date or<br>Planned Completion<br>Date |
|-----|--------------------------------|-------------------------|-------------|------------------|-----------|-------------------------------------------------|---------------|--------------------------------------------------|
| 282 | Silvercrest, Inc. (non-profit) | Inyo Terrace            | Fresno      | 44               | \$25,960  |                                                 | \$25,960      | 11/26/2018                                       |
| 283 | Silvercrest, Inc. (non-profit) | Yosemite Village        | Fresno      | 69               | \$44,850  |                                                 | \$15,114      | 2/28/2021                                        |
| 284 | Silvercrest, Inc. (non-profit) | Pacific Gardens         | Fresno      | 56               | \$28,800  |                                                 | \$14,865.66   | 11/26/2018                                       |
| 285 | Skid Row Housing Trust         | Charles Cobb Apartments | Los Angeles | 76               | \$34,200  | Completion<br>Report Submitted,<br>Under Review | \$6,372.67    | 7/31/2020                                        |
| 286 | Skid Row Housing Trust         | New Genesis Apartments  | Los Angeles | 106              | \$31,800  | Completion<br>Report Submitted,<br>Under Review | \$13,611.94   | 7/31/2020                                        |
| 287 | Skid Row Housing Trust         | Star Apartments         | Los Angeles | 102              | \$30,600  | Completion<br>Report Submitted,<br>Under Review | \$10,043.91   | 7/31/2020                                        |
| 288 | Surf Development Company       | Leland Park             | Orcutt      | 16               | \$15,600  |                                                 | \$15,600      | 1/31/2018                                        |
| 289 | Surf Development Company       | Sandpiper Apartments    | Goleta      | 68               | \$30,600  |                                                 | \$30,600.01   | 1/31/2018                                        |
| 290 | Surf Development Company       | Santa Rita Village I    | Lompoc      | 36               | \$21,600  |                                                 | \$21,600      | 1/31/2018                                        |
| 291 | Surf Development Company       | Pescadero Lofts         | Goleta      | 33               | \$19,173  |                                                 | \$19,173      | 1/31/2018                                        |
| 292 | Surf Development Company       | Palm Grove              | Lompoc      | 40               | \$37,800  |                                                 | \$37,800      | 1/31/2018                                        |
| 293 | Surf Development Company       | Cypress Court           | Lompoc      | 60               | \$27,000  |                                                 | \$27,000      | 1/31/2018                                        |
| 294 | Surf Development Company       | Parkview Apartments     | Goleta      | 20               | \$15,210  |                                                 | \$15,210      | 1/31/2018                                        |
| 295 | Surf Development Company       | Ted Zenich Gardens      | Santa Maria | 24               | \$14,400  |                                                 | \$14,400      | 1/31/2018                                        |
| 296 | Surf Development Company       | Central Plaza           | Santa Maria | 112              | \$61,040  |                                                 | \$61,040      | 1/31/2018                                        |
| 297 | Surf Development Company       | Creekside Village       | Los Alamos  | 39               | \$22,386  |                                                 | \$22,386      | 12/27/2017                                       |
| 298 | Surf Development Company       | Positano Apartments     | Goleta      | 130              | \$39,000  |                                                 | \$39,000      | 11/19/2019                                       |
| 299 | Surf Development Company       | Rancho Hermosa          | Santa Maria | 47               | \$27,730  |                                                 | \$27,730      | 12/27/2017                                       |
| 300 | Surf Development Company       | Stanley Horn Homes      | Lompoc      | 44               | \$139,700 |                                                 |               | 1/31/2024                                        |
| 301 | Surf Development Company       | Homebase on G           | Lompoc      | 39               | \$83,850  |                                                 |               | 1/31/2024                                        |
| 302 | Surf Development Company       | Aparicio Apartments I   | Goleta      | 56               | \$151,200 |                                                 |               | 1/31/2024                                        |

|     | Recipient                                                    | Project                  | City          | Housing<br>Units | Grant       | Payments 2022 | Total Payment | Completion Date or<br>Planned Completion<br>Date |
|-----|--------------------------------------------------------------|--------------------------|---------------|------------------|-------------|---------------|---------------|--------------------------------------------------|
| 303 | Surf Development Company                                     | Lompoc Terrace           | Lompoc        | 40               | \$168,000   |               |               | 1/31/2024                                        |
| 304 | Surf Development Company                                     | Vintage Walk             | Buellton      | 6                | \$30,600    |               |               | 1/31/2024                                        |
| 305 | Sutter Community Affordable<br>Housing                       | Kristen Court Apartments | Live Oak      | 56               | \$25,038    |               | \$24,298.80   | 12/14/2016                                       |
| 306 | Swords to Plowshares<br>Veterans Rights Organization         | The Fairfax Hotel        | San Francisco | 43               | \$9,353.24  |               | \$8,909.43    | 10/29/2015                                       |
| 307 | Swords to Plowshares<br>Veterans Rights Organization         | The Stanford Hotel       | San Francisco | 130              | \$5,143.88  |               | \$4,461.94    | 9/18/2015                                        |
| 308 | Tenderloin Neighborhood<br>Development Corporation<br>(TNDC) | Curran House             | San Francisco | 67               | \$24,966.38 |               | \$24,864.88   | 6/6/2017                                         |
| 309 | Tenderloin Neighborhood<br>Development Corporation<br>(TNDC) | Dalt Hotel               | San Francisco | 179              | \$45,574.13 |               | \$45,546.94   | 6/26/2017                                        |
| 310 | Tenderloin Neighborhood<br>Development Corporation<br>(TNDC) | Ritz Hotel               | San Francisco | 88               | \$30,251.75 |               | \$30,251.75   | 6/1/2017                                         |
| 311 | Tenderloin Neighborhood<br>Development Corporation<br>(TNDC) | SOMA Family Apartments   | San Francisco | 74               | \$27,767.25 |               | \$27,767.25   | 6/29/2017                                        |
| 312 | Tenderloin Neighborhood<br>Development Corporation<br>(TNDC) | SOMA Studios             | San Francisco | 88               | \$31,344    |               | \$31,343.50   | 6/30/2017                                        |
| 313 | Tenderloin Neighborhood<br>Development Corporation<br>(TNDC) | 430 Turk                 | San Francisco | 89               | \$35,215    |               | \$35,215      | 11/17/2017                                       |
| 314 | Tenderloin Neighborhood<br>Development Corporation<br>(TNDC) | 951 Eddy                 | San Francisco | 26               | \$15,037    |               | \$15,037      | 12/11/2017                                       |
| 315 | Tenderloin Neighborhood<br>Development Corporation<br>(TNDC) | Buena Vista Terrace      | San Francisco | 40               | \$23,640    |               | \$23,640      | 12/1/2017                                        |
| 316 | Tenderloin Neighborhood<br>Development Corporation<br>(TNDC) | 939 Eddy                 | San Francisco | 36               | \$21,563    |               | \$21,462      | 12/8/2017                                        |

|     | Recipient                                                    | Project                       | City          | Housing<br>Units | Grant       | Payments 2022 | Total Payment    | Completion Date or<br>Planned Completion<br>Date |
|-----|--------------------------------------------------------------|-------------------------------|---------------|------------------|-------------|---------------|------------------|--------------------------------------------------|
| 317 | Tenderloin Neighborhood<br>Development Corporation<br>(TNDC) | Aarti Hotel                   | San Francisco | 40               | \$23,972    |               | \$23,972         | 12/8/2017                                        |
| 318 | Tenderloin Neighborhood<br>Development Corporation<br>(TNDC) | Civic Center Residence        | San Francisco | 212              | \$63,472    |               | \$63,472         | 2/23/2018                                        |
| 319 | Tenderloin Neighborhood<br>Development Corporation<br>(TNDC) | Folsom + Dore Apartments      | San Francisco | 98               | \$43,976.20 |               | \$43,976.20      | 9/27/2017                                        |
| 320 | Tenderloin Neighborhood<br>Development Corporation<br>(TNDC) | Mosaica (Family)              | San Francisco | 93               | \$41,170    |               | <b>\$41,17</b> 0 | 9/22/2017                                        |
| 321 | Tenderloin Neighborhood<br>Development Corporation<br>(TNDC) | Mosaica (Senior)              | San Francisco | 24               | \$14,220    |               | \$14,220         | 9/22/2017                                        |
| 322 | Tenderloin Neighborhood<br>Development Corporation<br>(TNDC) | Alexander Residence           | San Francisco | 179              | \$53,672.50 |               | \$53,672.50      | 12/15/2017                                       |
| 323 | Tenderloin Neighborhood<br>Development Corporation<br>(TNDC) | Antonia Manor                 | San Francisco | 133              | \$39,726.44 |               | \$39,726.44      | 12/4/2017                                        |
| 324 | Tenderloin Neighborhood<br>Development Corporation<br>(TNDC) | West Hotel                    | San Francisco | 106              | \$31,682.81 |               | \$31,682.81      | 12/8/2017                                        |
| 325 | Tenderloin Neighborhood<br>Development Corporation<br>(TNDC) | Maria Manor                   | San Francisco | 119              | \$34,224.13 |               | \$32,795.26      | 12/15/2017                                       |
| 326 | The Banneker Homes, Inc.                                     | Banneker Homes                | San Francisco | 108              | \$45,900    |               | \$45,900         | 8/23/2018                                        |
| 327 | Visionary Home Builders of<br>California, Inc                | Almond Terrace                | Ceres         | 46               | \$27,600    |               | \$27,600         | 11/28/2018                                       |
| 328 | Visionary Home Builders of<br>California, Inc                | Delta Plaza                   | Stockton      | 30               | \$17,287.50 |               | \$17,287.50      | 4/3/2018                                         |
| 329 | Visionary Home Builders of<br>California, Inc                | Dewey Apartments              | Stockton      | 10               | \$6,000     |               | \$5,750          | 4/3/2018                                         |
| 330 | Visionary Home Builders of<br>California, Inc                | Diamond Cove Townhomes<br>I-A | Stockton      | 36               | \$21,600    |               | \$21,600         | 5/11/2018                                        |

|     | Recipient                                          | Project                       | City            | Housing<br>Units | Grant           | Payments 2022 | Total Payment  | Completion Date or<br>Planned Completion<br>Date |
|-----|----------------------------------------------------|-------------------------------|-----------------|------------------|-----------------|---------------|----------------|--------------------------------------------------|
| 331 | Visionary Home Builders of<br>California, Inc      | Diamond Cove Townhomes<br>I-B | Stockton        | 24               | \$14,400        |               | \$14,360       | 6/4/2018                                         |
| 332 | Visionary Home Builders of<br>California, Inc      | Mountain View Townhomes       | Tracy           | 37               | \$22,200        |               | \$21,825       | 11/28/2018                                       |
| 333 | Visionary Home Builders of<br>California, Inc      | Villa Isabella                | Stockton        | 20               | \$11,925        |               | \$11,675       | 4/3/2018                                         |
| 334 | Visionary Home Builders of<br>California, Inc      | Villa Monterey                | Stockton        | 45               | \$27,000        |               | \$27,000       | 11/28/2018                                       |
| 335 | Visionary Home Builders of<br>California, Inc      | Whispering Pines              | Sacramento      | 96               | \$43,200        |               | \$43,200       | 8/10/2018                                        |
| 336 | Ward Economic<br>Development Corporation           | Ward Villas                   | Los Angeles     | 120              | \$35,836        | \$6,600       | \$6,600        | 6/21/2021                                        |
| 337 | Ward Economic<br>Development Corporation           | Rosa Parks Villas             | Los Angeles     | 60               | \$26,468        |               |                | 6/21/2021                                        |
| 338 | Ward Economic<br>Development Corporation           | Tuelyn Terrace                | Los Angeles     | 90               | \$40,202        |               |                | 6/21/2021                                        |
| 339 | West Sacramento Housing<br>Development Corporation | Washington Courtyards         | West Sacramento | 90               | \$23,100        |               | \$20,850       | 1/13/2016                                        |
| 340 | West Sacramento Housing<br>Development Corporation | West Capitol                  | West Sacramento | 125              | \$32,112.50     |               | \$32,112.50    | 1/12/2016                                        |
| 341 | West Sacramento Housing<br>Development Corporation | Patio Apartments              | West Sacramento | 45               | \$16,875        |               | \$15,750       | 1/12/2016                                        |
|     |                                                    |                               | Total:          | 22068            | \$10,668,198.55 | \$28,200      | \$8,699,966.93 |                                                  |

## Attachment K: Public Housing Adoption Completed Projects Costs and Participation as of December 2022

|    | Recipient                     | Project                                                          | Completion<br>Date | Residents | Grant    | Total Payment | Trained | % Trained | % Trained<br>who<br>Subscribe<br>to<br>Broadband | Cost Per<br>Resident<br>Trained |
|----|-------------------------------|------------------------------------------------------------------|--------------------|-----------|----------|---------------|---------|-----------|--------------------------------------------------|---------------------------------|
| 1  | BRIDGE Housing<br>Corporation | Armstrong Place<br>Senior Housing                                | 12/31/2017         | 152       | \$36,970 | \$34,592.89   | 49      | 32%       | 0%                                               | \$705.98                        |
| 2  | BRIDGE Housing<br>Corporation | Chestnut Creek Senior<br>Housing                                 | 6/30/2019          | 55        | \$24,250 | \$24,250      | 38      | 69%       | 0%                                               | \$638.16                        |
| 3  | BRIDGE Housing<br>Corporation | Chestnut Linden Court                                            | 6/30/2019          | 410       | \$34,170 | \$30,038.37   | 43      | 10%       | 0%                                               | \$698.57                        |
| 4  | BRIDGE Housing<br>Corporation | Emeryvilla                                                       | 6/30/2019          | 46        | \$23,550 | \$23,550      | 22      | 48%       | 0%                                               | \$1,070.45                      |
| 5  | BRIDGE Housing<br>Corporation | Geraldine Johnson<br>Senior Housing                              | 12/31/2017         | 74        | \$29,130 | \$27,382.33   | 18      | 24%       | 0%                                               | \$1,521.24                      |
| 6  | BRIDGE Housing<br>Corporation | Ironhorse at Central                                             | 6/30/2019          | 251       | \$30,030 | \$25,399.37   | 13      | 5%        | 0%                                               | \$1,953.80                      |
| 7  | BRIDGE Housing<br>Corporation | Mandela Gateway<br>Apartments                                    | 6/30/2019          | 440       | \$34,510 | \$34,510      | 62      | 14%       | 0%                                               | \$556.61                        |
| 8  | BRIDGE Housing<br>Corporation | Natoma Family<br>Apartments                                      | 6/30/2019          | 137       | \$25,550 | \$25,550      | 33      | 24%       | 0%                                               | \$774.24                        |
| 9  | BRIDGE Housing<br>Corporation | Richmond City Center                                             | 6/30/2019          | 171       | \$25,630 | \$20,520.34   | 14      | 8%        | 0%                                               | \$1,465.74                      |
| 10 | BRIDGE Housing<br>Corporation | St. Joseph's Senior<br>Apartments                                | 12/31/2017         | 103       | \$33,130 | \$33,130      | 42      | 41%       | 0%                                               | \$788.81                        |
| 11 | BRIDGE Housing<br>Corporation | Terraza Palmera at St.<br>Josephs                                | 6/30/2019          | 171       | \$26,090 | \$23,880.81   | 34      | 20%       | 0%                                               | \$702.38                        |
| 12 | Christian Church Homes (CCH)  | Fargo Senior Center                                              | 6/30/2019          | 102       | \$42,000 | \$19,060      | 26      | 25%       | 0%                                               | \$733.08                        |
| 13 | Christian Church Homes (CCH)  | Harrison Street Senior<br>Housing                                | 5/31/2019          | 100       | \$25,420 | \$25,420      | 39      | 39%       | 0%                                               | \$651.79                        |
| 14 | Christian Church Homes (CCH)  | Sylvester Rutledge<br>Manor - North<br>Oakland Senior<br>Housing | 8/1/2019           | 69        | \$39,000 | \$16,880      | 17      | 25%       | 0%                                               | \$992.94                        |

|    | Recipient                    | Project                            | Completion<br>Date | Residents | Grant       | Total Payment | Trained | % Trained | % Trained<br>who<br>Subscribe<br>to<br>Broadband | Cost Per<br>Resident<br>Trained |
|----|------------------------------|------------------------------------|--------------------|-----------|-------------|---------------|---------|-----------|--------------------------------------------------|---------------------------------|
| 15 | Christian Church Homes (CCH) | Westlake Christian<br>Terrace East | 9/30/2019          | 243       | \$49,500    | \$48,975      | 77      | 32%       | 0%                                               | \$636.04                        |
| 16 | Christian Church Homes (CCH) | Westlake Christian<br>Terrace West | 9/30/2019          | 250       | \$49,500    | \$49,490      | 64      | 26%       | 0%                                               | \$773.28                        |
| 17 | EAH Housing Corporation      | Buchanan Park                      | 9/30/2019          | 154       | \$34,460    | \$28,460      | 38      | 25%       | 0%                                               | \$748.95                        |
| 18 | EAH Housing Corporation      | Casa Adobe                         | 9/30/2019          | 56        | \$20,390    | \$16,160      | 33      | 59%       | 0%                                               | \$489.70                        |
| 19 | EAH Housing Corporation      | Centertown                         | 12/31/2019         | 180       | \$34,930    | \$34,930      | 48      | 27%       | 0%                                               | \$727.71                        |
| 20 | EAH Housing Corporation      | Cochrane Village                   | 9/16/2020          | 318       | \$49,900    | \$49,218.60   | 88      | 28%       | 0%                                               | \$559.30                        |
| 21 | EAH Housing Corporation      | Don de Dios                        | 12/31/2019         | 267       | \$41,070    | \$41,070      | 50      | 19%       | 0%                                               | \$821.40                        |
| 22 | EAH Housing Corporation      | Drakes Way                         | 9/4/2020           | 68        | \$10,500    | \$10,500      | 24      | 35%       | 0%                                               | \$437.50                        |
| 23 | EAH Housing Corporation      | Elena Gardens                      | 12/20/2019         | 362       | \$49,080    | \$49,080      | 73      | 20%       | 0%                                               | \$672.33                        |
| 24 | EAH Housing Corporation      | Floral Gardens                     | 10/16/2020         | 143       | \$43,286.25 | \$41,978.64   | 55      | 38%       | 0%                                               | \$763.25                        |
| 25 | EAH Housing Corporation      | Fountain West                      | 10/20/2020         | 196       | \$47,132.50 | \$40,011.79   | 51      | 26%       | 0%                                               | \$784.54                        |
| 26 | EAH Housing Corporation      | Golden Oaks                        | 9/30/2019          | 52        | \$19,090    | \$15,890      | 34      | 65%       | 0%                                               | \$467.35                        |
| 27 | EAH Housing Corporation      | Los Robles                         | 3/31/2020          | 420       | \$49,930    | \$48,815      | 79      | 19%       | 0%                                               | \$617.91                        |
| 28 | EAH Housing Corporation      | Palm Court                         | 5/20/2020          | 69        | \$37,238.50 | \$37,238.50   | 65      | 94%       | 0%                                               | \$572.90                        |
| 29 | EAH Housing Corporation      | Point Reyes                        | 9/30/2019          | 72        | \$16,165    | \$14,765      | 20      | 28%       | 0%                                               | \$738.25                        |
| 30 | EAH Housing Corporation      | Pollard Plaza                      | 12/31/2019         | 193       | \$49,935    | \$49,935      | 76      | 39%       | 0%                                               | \$657.04                        |
| 31 | EAH Housing Corporation      | Riviera Apartments                 | 5/20/2020          | 77        | \$24,960    | \$20,930      | 28      | 36%       | 0%                                               | \$747.50                        |
| 32 | EAH Housing Corporation      | Rodeo Gateway                      | 3/31/2020          | 55        | \$24,690    | \$23,327.46   | 43      | 78%       | 0%                                               | \$542.50                        |
| 33 | EAH Housing Corporation      | San Clemente Place                 | 7/1/2020           | 212       | \$41,478    | \$41,478      | 71      | 33%       | 0%                                               | \$584.20                        |
| 34 | EAH Housing Corporation      | Silver Oak                         | 11/21/2019         | 26        | \$14,679.50 | \$14,679.50   | 24      | 92%       | 0%                                               | \$611.65                        |
| 35 | EAH Housing Corporation      | The Oaks                           | 12/31/2019         | 104       | \$18,513    | \$18,513      | 25      | 24%       | 0%                                               | \$740.52                        |
| 36 | EAH Housing Corporation      | Turina House                       | 5/20/2020          | 91        | \$18,150    | \$17,703.97   | 26      | 29%       | 0%                                               | \$680.92                        |

|    | Recipient                                        | Project                         | Completion<br>Date | Residents | Grant       | Total Payment | Trained | % Trained | % Trained<br>who<br>Subscribe<br>to<br>Broadband | Cost Per<br>Resident<br>Trained |
|----|--------------------------------------------------|---------------------------------|--------------------|-----------|-------------|---------------|---------|-----------|--------------------------------------------------|---------------------------------|
| 37 | EAH Housing Corporation                          | Village Avante                  | 9/29/2020          | 549       | \$49,990    | \$47,685.39   | 134     | 24%       | 0%                                               | \$355.86                        |
| 38 | EAH Housing Corporation                          | Vista Park 1                    | 5/20/2020          | 112       | \$37,310.75 | \$35,197.12   | 66      | 59%       | 0%                                               | \$533.29                        |
| 39 | EAH Housing Corporation                          | Vista Park 2                    | 5/20/2020          | 122       | \$37,310.75 | \$35,517.30   | 65      | 53%       | 0%                                               | \$546.42                        |
| 40 | East Bay Asian Local<br>Development Corporation  | California Hotel                | 2/23/2022          | 166       | \$49,850    | \$11,671.51   | 51      | 31%       | 0%                                               | \$228.85                        |
| 41 | East Bay Asian Local<br>Development Corporation  | Hismen Hin-Nu<br>Terrace        | 4/27/2022          | 371       | \$49,994    | \$11,650.48   | 36      | 10%       | 0%                                               | \$323.62                        |
| 42 | East Bay Asian Local<br>Development Corporation  | Noble Tower<br>Apartments       | 3/30/2022          | 270       | \$50,000    | \$11,460.46   | 80      | 30%       | 0%                                               | \$143.26                        |
| 43 | Eden Housing, Inc                                | 801 Alma Family<br>Apartments   | 1/31/2019          | 156       | \$12,880    | \$12,880      | 38      | 24%       | 0%                                               | \$338.95                        |
| 44 | Eden Housing, Inc                                | Altenheim                       | 7/1/2018           | 199       | \$19,380    | \$18,030      | 64      | 32%       | 0%                                               | \$281.72                        |
| 45 | Eden Housing, Inc                                | Camphora                        | 1/31/2019          | 134       | \$21,040    | \$21,040      | 40      | 30%       | 0%                                               | \$526                           |
| 46 | Eden Housing, Inc                                | Carlow Court<br>Apartments      | 1/31/2019          | 74        | \$12,880    | \$12,880      | 41      | 55%       | 0%                                               | \$314.15                        |
| 47 | Eden Housing, Inc                                | Cottonwood Place<br>Apartments  | 7/1/2018           | 146       | \$16,015    | \$15,615      | 90      | 62%       | 0%                                               | \$173.50                        |
| 48 | Eden Housing, Inc                                | Studio 819 Apartments           | 7/1/2018           | 61        | \$12,880    | \$12,830      | 47      | 77%       | 0%                                               | \$272.98                        |
| 49 | Eden Housing, Inc                                | Weinreb Place                   | 12/15/2017         | 24        | \$12,351    | \$11,951      | 19      | 79%       | 0%                                               | \$629                           |
| 50 | Eden Housing, Inc                                | Wexford Way                     | 7/1/2018           | 416       | \$12,880    | \$12,480      | 136     | 33%       | 0%                                               | \$91.76                         |
| 51 | Episcopal Community<br>Services of San Francisco | Bishop Swing<br>Community House | 6/30/2018          | 135       | \$49,959    | \$41,612.10   | 75      | 56%       | 0%                                               | \$554.83                        |
| 52 | Episcopal Community<br>Services of San Francisco | Canon Barcus<br>Community House | 6/30/2018          | 153       | \$49,520    | \$35,546.51   | 32      | 21%       | 0%                                               | \$1,110.83                      |
| 53 | Episcopal Community<br>Services of San Francisco | Canon Kip Community<br>House    | 6/30/2018          | 103       | \$49,593    | \$36,091.70   | 38      | 37%       | 0%                                               | \$949.78                        |
| 54 | First Community Housing                          | Betty Ann Gardens               | 3/30/2020          | 230       | \$38,910    | \$29,287      | 25      | 11%       | 0%                                               | \$1,171.48                      |
| 55 | First Community Housing                          | Casa Feliz Studios              | 3/20/2020          | 60        | \$36,700    | \$25,053      | 19      | 32%       | 0%                                               | \$1,318.58                      |

|    | Recipient                                                     | Project                                   | Completion<br>Date | Residents | Grant    | Total Payment | Trained | % Trained | % Trained<br>who<br>Subscribe<br>to<br>Broadband | Cost Per<br>Resident<br>Trained |
|----|---------------------------------------------------------------|-------------------------------------------|--------------------|-----------|----------|---------------|---------|-----------|--------------------------------------------------|---------------------------------|
| 56 | First Community Housing                                       | Creekview inn                             | 2/15/2020          | 25        | \$19,705 | \$11,858      | 9       | 36%       | 0%                                               | \$1,317.56                      |
| 57 | First Community Housing                                       | Curtner Studios Digital<br>Connections    | 3/10/2017          | 200       | \$25,756 | \$22,712      | 41      | 21%       | 0%                                               | \$553.95                        |
| 58 | First Community Housing                                       | El Paseo Digital<br>Connections           | 3/10/2017          | 98        | \$21,030 | \$20,350      | 22      | 22%       | 0%                                               | \$925                           |
| 59 | First Community Housing                                       | Fourth Street Apts                        | 3/30/2020          | 250       | \$38,910 | \$27,062      | 20      | 8%        | 0%                                               | \$1,353.10                      |
| 60 | First Community Housing                                       | Japantown Senior Apts                     | 3/30/2020          | 85        | \$36,700 | \$27,069      | 27      | 32%       | 0%                                               | \$1,002.56                      |
| 61 | First Community Housing                                       | Orchard Parkview                          | 3/30/2020          | 130       | \$36,700 | \$26,770      | 17      | 13%       | 0%                                               | \$1,574.71                      |
| 62 | Housing Authority of the<br>County of Los Angeles<br>(HACoLA) | Carmelitos Housing<br>Development         | 1/31/2018          | 1750      | \$28,210 | \$19,223.03   | 288     | 16%       | 0%                                               | \$66.75                         |
| 63 | Housing Authority of the<br>County of Los Angeles<br>(HACoLA) | Harbor Hills Housing<br>Development       | 1/31/2018          | 761       | \$28,210 | \$19,223.03   | 97      | 13%       | 0%                                               | \$198.18                        |
| 64 | Housing Authority of the<br>County of Los Angeles<br>(HACoLA) | Nueva Maravilla<br>Housing Development    | 1/31/2018          | 1471      | \$28,210 | \$19,223.03   | 285     | 19%       | 0%                                               | \$67.45                         |
| 65 | Jamboree Housing<br>Corporation                               | Ceres Court<br>Apartments                 | 9/30/2018          | 147       | \$12,798 | \$8,363.27    | 56      | 38%       | 0%                                               | \$149.34                        |
| 66 | Jamboree Housing<br>Corporation                               | Ceres Way Apartments                      | 9/30/2018          | 138       | \$11,877 | \$9,637.56    | 50      | 36%       | 0%                                               | \$192.75                        |
| 67 | Jamboree Housing<br>Corporation                               | Puerto del Sol<br>Apartments              | 8/31/2017          | 498       | \$23,567 | \$12,483.27   | 59      | 12%       | 0%                                               | \$211.58                        |
| 68 | Jamboree Housing<br>Corporation                               | Woodglen Vista<br>Apartments              | 9/30/2018          | 432       | \$10,677 | \$10,636.96   | 150     | 35%       | 0%                                               | \$70.91                         |
| 69 | Mutual Housing California                                     | Glen Ellen Mutual<br>Housing Community    | 6/30/2019          | 96        | \$34,250 | \$24,563.71   | 28      | 29%       | 0%                                               | \$877.28                        |
| 70 | Mutual Housing California                                     | Lemon Hill                                | 8/31/2018          | 282       | \$42,058 | \$25,117.96   | 24      | 9%        | 0%                                               | \$1,046.58                      |
| 71 | Mutual Housing California                                     | Moore Village Mutual<br>Housing Community | 6/30/2019          | 154       | \$41,700 | \$25,824.46   | 36      | 23%       | 0%                                               | \$717.35                        |

|    | Recipient                                       | Project                                             | Completion<br>Date | Residents | Grant    | Total Payment | Trained | % Trained | % Trained<br>who<br>Subscribe<br>to<br>Broadband | Cost Per<br>Resident<br>Trained |
|----|-------------------------------------------------|-----------------------------------------------------|--------------------|-----------|----------|---------------|---------|-----------|--------------------------------------------------|---------------------------------|
| 72 | Mutual Housing California                       | Mutual Housing at<br>Dixianne                       | 6/30/2019          | 184       | \$40,500 | \$22,764.34   | 19      | 10%       | 0%                                               | \$1,198.12                      |
| 73 | Mutual Housing California                       | Mutual Housing at<br>Norwood                        | 6/30/2019          | 305       | \$49,848 | \$28,891.43   | 42      | 14%       | 0%                                               | \$687.89                        |
| 74 | Mutual Housing California                       | Mutual Housing at<br>River Garden                   | 6/30/2019          | 581       | \$48,898 | \$29,245.94   | 52      | 9%        | 0%                                               | \$562.42                        |
| 75 | Mutual Housing California                       | Mutual Housing at Sky<br>Park                       | 8/31/2018          | 258       | \$44,289 | \$27,996.94   | 24      | 9%        | 0%                                               | \$1,166.54                      |
| 76 | Mutual Housing California                       | Mutual Housing at<br>Spring Lake                    | 8/31/2018          | 335       | \$35,960 | \$24,762.53   | 16      | 5%        | 0%                                               | \$1,547.66                      |
| 77 | Mutual Housing California                       | Mutual Housing at the<br>Highlands                  | 8/31/2018          | 141       | \$49,533 | \$31,964.08   | 30      | 21%       | 0%                                               | \$1,065.47                      |
| 78 | Mutual Housing California                       | Mutual Housing on the Greenway                      | 6/30/2019          | 168       | \$40,100 | \$27,523.85   | 41      | 24%       | 0%                                               | \$671.31                        |
| 79 | Mutual Housing California                       | New Harmony                                         | 8/31/2018          | 195       | \$38,122 | \$26,251.23   | 12      | 6%        | 0%                                               | \$2,187.60                      |
| 80 | Mutual Housing California                       | Owendale                                            | 8/31/2018          | 91        | \$25,670 | \$19,722.26   | 26      | 29%       | 0%                                               | \$758.55                        |
| 81 | Mutual Housing California                       | Tremont Green Mutual<br>Housing Community           | 6/30/2019          | 94        | \$34,650 | \$23,271.93   | 25      | 27%       | 0%                                               | \$930.88                        |
| 82 | Mutual Housing California                       | Twin Pines Mutual<br>Housing Community              | 6/30/2019          | 80        | \$34,900 | \$22,410.60   | 20      | 25%       | 0%                                               | \$1,120.53                      |
| 83 | Mutual Housing California                       | Victory Townhomes<br>Mutual Housing<br>Community    | 6/30/2019          | 70        | \$30,250 | \$21,216.87   | 21      | 30%       | 0%                                               | \$1,010.33                      |
| 84 | Peoples' Self-Help Housing                      | Ocean View Manor                                    | 8/15/2019          | 40        | \$13,575 | \$9,211.88    | 19      | 48%       | 0%                                               | \$484.84                        |
| 85 | Peoples' Self-Help Housing                      | Oceanside Gardens                                   | 8/15/2019          | 21        | \$7,883  | \$6,725.96    | 15      | 71%       | 0%                                               | \$448.40                        |
| 86 | Petaluma Ecumenical<br>Properties (PEP Housing) | 575 Vallejo Street<br>Senior Apartments<br>Adoption | 11/9/2016          | 46        | \$10,550 | \$7,023.29    | 28      | 61%       | 0%                                               | \$250.83                        |
| 87 | Petaluma Ecumenical<br>Properties (PEP Housing) | 579 Vallejo Street<br>Senior Apartments<br>Adoption | 11/10/2016         | 41        | \$9,430  | \$6,270.80    | 25      | 61%       | 0%                                               | \$250.83                        |

|     | Recipient                                        | Project                                      | Completion<br>Date | Residents | Grant    | Total Payment | Trained | % Trained | % Trained<br>who<br>Subscribe<br>to<br>Broadband | Cost Per<br>Resident<br>Trained |
|-----|--------------------------------------------------|----------------------------------------------|--------------------|-----------|----------|---------------|---------|-----------|--------------------------------------------------|---------------------------------|
| 88  | Petaluma Ecumenical<br>Properties (PEP Housing)  | Acacia Lane Senior<br>Apartments Adoption    | 11/3/2016          | 47        | \$10,190 | \$6,772.46    | 27      | 57%       | 0%                                               | \$250.83                        |
| 89  | Petaluma Ecumenical<br>Properties (PEP Housing)  | Casa Grande Senior<br>Apartments Adoption    | 11/17/2016         | 60        | \$13,350 | \$9,029.95    | 36      | 60%       | 0%                                               | \$250.83                        |
| 90  | Petaluma Ecumenical<br>Properties (PEP Housing)  | Caulfield Lane Senior<br>Apartments Adoption | 11/18/2016         | 23        | \$5,220  | \$3,511.65    | 14      | 61%       | 0%                                               | \$250.83                        |
| 91  | Petaluma Ecumenical<br>Properties (PEP Housing)  | Kellgren Senior<br>Apartments Adoption       | 11/4/2016          | 53        | \$11,650 | \$7,775.79    | 31      | 58%       | 0%                                               | \$250.83                        |
| 92  | San Francisco Housing<br>Development Corporation | Hunters Point West                           | 7/31/2020          | 496       | \$50,000 | \$31,659.73   | 29      | 6%        | 0%                                               | \$1,091.71                      |
| 93  | San Francisco Housing<br>Development Corporation | Westbrook                                    | 11/30/2021         | 681       | \$50,000 | \$-           | 31      | 5%        | 0%                                               | \$0                             |
| 94  | Satellite Affordable Housing Associates          | Amistad House                                | 10/30/2018         | 63        | \$48,290 | \$47,874.97   | 39      | 62%       | 0%                                               | \$1,227.56                      |
| 95  | Satellite Affordable Housing Associates          | Arboleda Apartments<br>Adoption              | 6/30/2017          | 92        | \$40,756 | \$40,756      | 32      | 35%       | 0%                                               | \$1,273.63                      |
| 96  | Satellite Affordable Housing Associates          | Beth Asher                                   | 7/31/2019          | 53        | \$37,260 | \$33,479.10   | 35      | 66%       | 0%                                               | \$956.55                        |
| 97  | Satellite Affordable Housing Associates          | Columbia Park Manor                          | 7/31/2019          | 87        | \$41,930 | \$39,991.34   | 40      | 46%       | 0%                                               | \$999.78                        |
| 98  | Satellite Affordable Housing Associates          | Lakeside Senior<br>Apartments                | 5/31/2019          | 118       | \$46,360 | \$46,360      | 71      | 60%       | 0%                                               | \$652.96                        |
| 99  | Satellite Affordable Housing<br>Associates       | Lawrence Moore<br>Manor                      | 7/31/2019          | 50        | \$34,125 | \$31,526.57   | 28      | 56%       | 0%                                               | \$1,125.95                      |
| 100 | Satellite Affordable Housing Associates          | Linda Glen                                   | 7/31/2019          | 44        | \$31,560 | \$29,978.17   | 26      | 59%       | 0%                                               | \$1,153.01                      |
| 101 | Satellite Affordable Housing Associates          | Merritt Crossing<br>Adoption                 | 9/24/2017          | 95        | \$50,000 | \$48,535.35   | 37      | 39%       | 0%                                               | \$1,311.77                      |
| 102 | Satellite Affordable Housing Associates          | Orchards Senior<br>Homes                     | 6/30/2019          | 67        | \$34,230 | \$33,838.12   | 34      | 51%       | 0%                                               | \$995.24                        |
| 103 | Satellite Affordable Housing Associates          | Petaluma Avenue<br>Homes                     | 8/30/2018          | 99        | \$48,350 | \$48,053.53   | 31      | 31%       | 0%                                               | \$1,550.11                      |

|     | Recipient                                          | Project                            | Completion<br>Date | Residents | Grant          | Total Payment  | Trained | % Trained | % Trained<br>who<br>Subscribe<br>to<br>Broadband | Cost Per<br>Resident<br>Trained |
|-----|----------------------------------------------------|------------------------------------|--------------------|-----------|----------------|----------------|---------|-----------|--------------------------------------------------|---------------------------------|
| 104 | Satellite Affordable Housing Associates            | Sacramento Senior<br>Homes         | 7/31/2019          | 41        | \$30,150       | \$28,769.99    | 22      | 54%       | 0%                                               | \$1,307.73                      |
| 105 | Satellite Affordable Housing Associates            | Satellite Central                  | 8/30/2018          | 196       | \$50,000       | \$49,807.09    | 116     | 59%       | 0%                                               | \$429.37                        |
| 106 | Satellite Affordable Housing Associates            | Strawberry Creek<br>Lodge Adoption | 9/24/2017          | 150       | \$49,970       | \$49,678.86    | 67      | 45%       | 0%                                               | \$741.48                        |
| 107 | Satellite Affordable Housing<br>Associates         | Stuart Pratt Manor                 | 7/31/2019          | 47        | \$27,910       | \$27,172.71    | 25      | 53%       | 0%                                               | \$1,086.91                      |
| 108 | Satellite Affordable Housing Associates            | Valdez Plaza                       | 8/30/2018          | 194       | \$50,000       | \$48,547.11    | 101     | 52%       | 0%                                               | \$480.66                        |
| 109 | Silvercrest, Inc. (non-profit)                     | Parc Grove Commons                 | 12/5/2017          | 559       | \$38,894       | \$20,806.04    | 61      | 11%       | 0%                                               | \$341.08                        |
| 110 | Silvercrest, Inc. (non-profit)                     | Parc Grove Northwest               | 12/5/2017          | 381       | \$38,894       | \$16,161.02    | 45      | 12%       | 0%                                               | \$359.13                        |
| 111 | Silvercrest, Inc. (non-profit)                     | Viking Village                     | 12/5/2017          | 121       | \$38,894       | \$18,503.50    | 26      | 21%       | 0%                                               | \$711.67                        |
| 112 | Tabernacle Community Development Corporation       | Robert B Pitts<br>Residences       | 2/29/2020          | 203       | \$49,400.30    | \$34,506       | 32      | 16%       | 0%                                               | \$1,078.31                      |
| 113 | West Sacramento Housing<br>Development Corporation | Patio Apartments                   | 12/21/2017         | 56        | \$26,140       | \$12,917.50    | 13      | 23%       | 0%                                               | \$993.65                        |
| 114 | West Sacramento Housing<br>Development Corporation | Washington<br>Courtyards           | 7/15/2019          | 279       | \$45,760       | \$41,187.75    | 59      | 21%       | 0%                                               | \$698.10                        |
| 115 | West Sacramento Housing<br>Development Corporation | West Capitol<br>Courtyards         | 7/15/2019          | 155       | \$49,984       | \$42,927.75    | 84      | 54%       | 0%                                               | \$511.04                        |
|     |                                                    | Total:                             |                    | 23047     | \$3,797,234.55 | \$3,011,291.40 | 5454    |           |                                                  |                                 |

## Attachment L: Tribal Technical Assistance Grant Program Funded Projects as of December 2022

| #<br>Projects | Tribe                                  | Amount<br>Requested | Project                                                                                   | Project<br>Type                        | Award<br>Amount | Grant<br>Cycle |
|---------------|----------------------------------------|---------------------|-------------------------------------------------------------------------------------------|----------------------------------------|-----------------|----------------|
| 3             | Big Valley Rancheria of Pomo Indians   | \$49,750            | Project 1: Technical Feasibility Study for Broadband<br>Deployment                        | Feasibility Study                      | \$49,750        | Oct-20         |
|               | Big Valley Rancheria of Pomo Indians   | \$49,625            | Project 2: Feasibility Study to Investigate Potential<br>Broadband Partnerships           | Market Study                           | \$49,625        | Oct-20         |
|               | Big Valley Rancheria of Pomo Indians   | \$50,625            | Project 3: Feasibility Study to Investigate Potential<br>Broadband Partnership            | Business Plan                          | \$50,625        | Oct-20         |
| 1             | Karuk Tribe                            | \$90,000            | 21/22 Klamath River Rural Broadband Initiative<br>Broadband Study                         | Market Study and Business<br>Plan      | \$90,000        | Oct-20         |
| 1             | Lone Pine Paiute Shoshone Tribe        | \$98,000            | Working with Communities for Sustainable<br>Broadband                                     | Feasibility Study and Market<br>Study  | \$98,000        | Oct-20         |
| 3             | Middletown Rancheria Band              | \$49,750            | Project 1: Technical Feasibility Study for Broadband<br>Deployment                        | Feasibility Study                      | \$49,750        | Oct-20         |
|               | Middletown Rancheria Band              | \$49,625            | Project 2: Feasibility Study to Investigate Potential<br>Broadband Partnerships           | Market Study                           | \$49,625        | Oct-20         |
|               | Middletown Rancheria Band              | \$50,625            | Project 3: Financial and Organizational Feasibility<br>Study for Broadband Development    | Business Plan                          | \$50,625        | Oct-20         |
| 1             | Yurok Tribe                            | \$50,000            | Feasibility Study to analyze opportunities to purchase established infrastructure assets  | Feasibility Study and Business<br>Plan | \$50,000        | Oct-20         |
| 1             | Hoopa Valley Public Utilities District | \$149,850           | Hoopa Valley Broadband Initiative Communications<br>Studies                               | Feasibility Study                      | \$149,850       | Jan-21         |
| 1             | La Jolla Band of Luiseno Indians       | \$60,000            | La Jolla Tribal Connectivity Project                                                      | Feasibility Study                      | \$60,000        | Jan-21         |
| 3             | Resighini Rancheria                    | \$60,000            | Project 1: Resighini Rancheria Broadband, Feasibility and Market Studies                  | Feasibility Study and Market<br>Study  | \$60,000        | Jan-21         |
|               | Resighini Rancheria                    | \$40,000            | Project 2: Resighini Rancheria Broadband Fiber,<br>Wireless and Network Engineering Study | Feasibility Study                      | \$40,000        | Jan-21         |
|               | Resighini Rancheria                    | \$40,000            | Project 3: Resighini Rancheria Broadband Regulatory<br>and Carrier Outreach Support       | Business Plan                          | \$40,000        | Jan-21         |
| 3             | Big Sandy Rancheria                    | \$49,750            | Project 1: Technical Feasibility Study for Broadband<br>Deployment                        | Feasibility Study and Market<br>Study  | \$49,750        | Apr-21         |
|               | Big Sandy Rancheria                    | \$49,625            | Project 2: Feasibility Study to Investigate Potential<br>Broadband Partnerships           | Feasibility Study                      | \$49,625        | Apr-21         |
|               | Big Sandy Rancheria                    | \$50,625            | Project 3: Financial and Organizational Feasibility<br>Study for Broadband Development    | Business Plan                          | \$50,625        | Apr-21         |

| #<br>Projects | Tribe                                   | Amount<br>Requested | Project                                                                                | Project<br>Type                       | Award<br>Amount | Grant<br>Cycle |
|---------------|-----------------------------------------|---------------------|----------------------------------------------------------------------------------------|---------------------------------------|-----------------|----------------|
| 1             | Bishop Indian Tribal Council            | \$100,900           | Working With Communities For Sustainable<br>Broadband                                  | Feasibility Study                     | \$104,200       | Apr-21         |
| 1             | Colorado River Indian Tribes            | \$150,000           | Working With Communities For Sustainable<br>Broadband                                  | Feasibility Study                     | \$97,000        | Apr-21         |
| 1             | Fort Independence Tribe                 | \$150,000           | Fort Independence Tribe Sustainable Broadband                                          | Feasibility Study                     | \$99,500        | Apr-21         |
| 3             | Mechoopda Indian Tribe                  | \$49,750            | Project 1: Technical Feasibility Study for Broadband<br>Deployment                     | Feasibility Study                     | \$49,750        | Apr-21         |
|               | Mechoopda Indian Tribe                  | \$49,625            | Project 2: Feasibility Study to Investigate Potential<br>Broadband Partnerships        | Feasibility Study and Market<br>Study | \$49,625        | Apr-21         |
|               | Mechoopda Indian Tribe                  | \$50,625            | Project 3: Financial and Organizational Feasibility<br>Study for Broadband Development | Business Plan                         | \$50,625        | Apr-21         |
| 3             | Morongo Band of Mission Indians         | \$49,750            | Project 1: Technical Feasibility Study for Broadband<br>Deployment                     | Feasibility Study                     | \$49,750        | Apr-21         |
|               | Morongo Band of Mission Indians         | \$49,625            | Project 2: Feasibility Study to Investigate Potential<br>Broadband Partnerships        | Feasibility Study and Market<br>Study | \$49,625        | Apr-21         |
|               | Morongo Band of Mission Indians         | \$50,625            | Project 3: Financial and Organizational Feasibility<br>Study for Broadband Development | Business Plan                         | \$50,625        | Apr-21         |
| 3             | Elk Valley Rancheria California         | \$49,750            | Project 1: Technical Feasibility Study for Broadband<br>Deployment                     | Feasibility Study                     | \$49,750        | Jul-21         |
|               | Elk Valley Rancheria California         | \$49,625            | Project 2: Feasibility Study to Investigate Potential<br>Broadband Partnerships        | Feasibility Study and Market<br>Study | \$49,625        | Jul-21         |
|               | Elk Valley Rancheria California         | \$50,625            | Project 3: Financial and Organizational Feasibility<br>Study for Broadband Development | Business Plan                         | \$50,625        | Jul-21         |
| 1             | Santa Ynez Band of Chumash Indians      | \$150,000           | Technical Feasibility Study for Broadband<br>Deployment                                | Feasibility Study                     | \$90,000        | Jul-21         |
| 1             | Ewiiaapaayp Band of Kumeyaay<br>Indians | \$134,400           | EBKI Broadband Deployment Studies Project                                              | Market Study                          | \$134,400       | Jan-22         |
| 2             | Hoopa Valley                            | \$80,000            | HVPUD Pro Forma Financial Analysis                                                     | Business Plan                         | \$80,000        | Jan-22         |
|               | Hoopa Valley                            | \$70,000            | HVPUD - NOC Feasibility Study                                                          | Feasibility Study                     | \$70,000        | Jan-22         |
| 1             | Lone Pine Paiute-Shoshone Tribe         | \$149,500           | Affordable Housing and Broadband Infrastructure                                        | Feasibility Study                     | \$149,500       | Jan-22         |

| #<br>Projects | Tribe                                   | Amount<br>Requested | Project                                                                                                                                 | Project<br>Type                        | Award<br>Amount | Grant<br>Cycle |
|---------------|-----------------------------------------|---------------------|-----------------------------------------------------------------------------------------------------------------------------------------|----------------------------------------|-----------------|----------------|
| 3             | Paskenta Band of Nomlaki Indians        | \$49,750            | Technical Feasibility Study for Broadband<br>Deployment                                                                                 | Feasibility Study                      | \$49,750        | Jan-22         |
|               | Paskenta Band of Nomlaki Indians        | \$49,625            | Feasibility Study to Investigate Potential Broadband<br>Partnerships                                                                    | Feasibility Study and Market<br>Study  | \$49,625        | Jan-22         |
|               | Paskenta Band of Nomlaki Indians        | \$50,625            | Financial and Organizational Feasibility Study for<br>Broadband Development                                                             | Business Plan                          | \$50,625        | Jan-22         |
| 1             | Picayune Rancheria of the Chukchansi    | \$150,000           | Community Broadband Internet Feasibility Study & Implementation Plan                                                                    | Feasibility Study and Business<br>Plan | \$150,000       | Jan-22         |
| 1             | Sherwood Valley Band of Pomo<br>Indians | \$98,700            | Sustainable Broadband Services                                                                                                          | Business Plan                          | \$98,700        | Jan-22         |
| 1             | Tule River Indian Tribe                 | \$150,000           | Tribal Technical Smart Cyber Infrastructure Study                                                                                       | Feasibility Study                      | \$150,000       | Jan-22         |
| 1             | Chemehuevi Tribe                        | \$50,000            | Reliable emergency connectivity solutions and roadmap for future-forward Tribal broadband network development                           | Feasibility Study and Business<br>Plan | \$50,000        | April-22       |
| 1             | Colusa Indian Community Council         | \$150,000           | Tribal Broadband Vision and Strategy Plan                                                                                               | Feasibility Study and Business<br>Plan | \$150,000       | April-22       |
| 2             | Round Valley Indian Tribe               | \$109,000           | Round Valley CASF Technical Assistance I                                                                                                | Feasibility Study                      | \$109,000       | April-22       |
|               | Round Valley Indian Tribe               | \$41,000            | Government IT Broadband Network Study                                                                                                   | Business Plan                          | \$41,000        | April-22       |
| 1             | Santa Rosa Band of Cahuilla Indians     | \$150,000           | Broadband Feasibility Study Toro Peak 2022-2023                                                                                         | Feasibility Study                      | \$150,000       | April-22       |
| 1             | Campo Band of Mission Indians           | \$60,000            | Tribal Broadband Feasibility Study: Investigation of<br>Potential Partnerships and Implementation Plan for<br>Broadband Infrastructure. | Feasibility Study                      | \$60,000        | July-22        |
| 1             | Colorado River Indian Tribes            | \$150,000           | CRIT Broadband Service Delivery Feasibility Study                                                                                       | Feasibility Study                      | \$150,000       | July-22        |
| 3             | Fort Independence Indian<br>Community   | \$49,750            | Technical Feasibility Study for Broadband<br>Deployment                                                                                 | Feasibility Study                      | \$49,750        | July-22        |
|               | Fort Independence Indian<br>Community   | \$49,625            | Feasibility Study to Investigate Potential Broadband<br>Partners                                                                        | Feasibility Study                      | \$49,625        | July-22        |
|               | Fort Independence Indian<br>Community   | \$50,625            | Financial and Organizational Feasibility Study for<br>Broadband Development                                                             | Feasibility Study                      | \$50,625        | July-22        |

| #<br>Projects | Tribe                                              | Amount<br>Requested | Project                                                                                       | Project<br>Type                                                            | Award<br>Amount | Grant<br>Cycle |
|---------------|----------------------------------------------------|---------------------|-----------------------------------------------------------------------------------------------|----------------------------------------------------------------------------|-----------------|----------------|
| 1             | Manzanita Band of Diegueno Mission<br>Indians      | \$45,000            | Wireless Broadband Feasibility Study                                                          | Feasibility Study                                                          | \$45,000        | July-22        |
| 2             | Round Valley Indian Tribe                          | \$40,000            | Government Transition to 7Tribes Network from All Tribal Networks                             | Feasibility Study                                                          | \$40,000        | July-22        |
|               | Round Valley Indian Tribe                          | \$110,000           | Round Valley CASF Technical Assistance III                                                    | Business Plan                                                              | \$110,000       | July-22        |
| 1             | Santa Ynez Band of Chumash Indians                 | \$150,000           | Tribal Broadband Vision and Strategy Plan                                                     | Business Plan                                                              | \$150,000       | July-22        |
| 1             | Yurok Tribe                                        | \$150,000           | 5-Year Financial Model Project                                                                | Feasibility Study and Business<br>Plan                                     | \$150,000       | July-22        |
| 1             | Bishop Paiute                                      | \$149,200           | Organizational and Legal Models for Tribal<br>Broadband Operations                            | Feasibility Study                                                          | \$149,200       | Oct-22         |
| 1             | Bridgeport Indian Colony                           | \$149,500           | Sustainable Broadband for Bridgeport Indian Colony                                            | Network Design, Marketing<br>and Feasibility Studies, and<br>Business Plan | \$149,500       | Oct-22         |
| 1             | Los Coyotes Band of Cahuilla and<br>Cupeno Indians | \$50,000            | Los Coyotes Band of Cahuilla & Cupeno Indians<br>Broadband Feasibility Study                  | Feasibility Study                                                          | \$50,000        | Oct-22         |
| 1             | San Pasqual Band of Mission Indians                | \$85,000            | San Pasqual Broadband Feasibility Study                                                       | Feasibility Study                                                          | \$85,000        | Oct-22         |
| 1             | Tolowa Dee-Ni' Nation                              | \$150,000           | Tolowa Dee-Ni' Nation Broadband Study (Outreach,<br>Technical Analysis and Wireless Spectrum) | Broadband Study                                                            | \$150,000       | Oct-22         |
| 1             | Mono Lake Kutzadika'a                              | \$149,500           | Mono Lake Kutzadika'a Feasibility Study for<br>Broadband Access and Adoption                  | Feasibility Study                                                          | \$149,500       | Oct-22         |
| 40            | Total:                                             | \$5,049,550         |                                                                                               |                                                                            | \$4,949,350     |                |