



Joint Investor-Owned Utilities 2020 PSPS Workshop

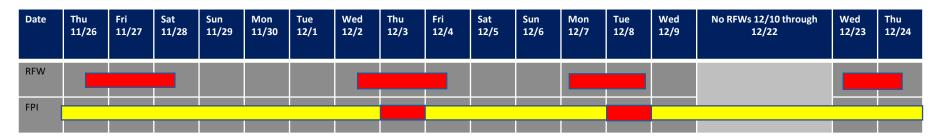
PSPS: Reducing the Scale, Scope and Frequency

March 29, 2021

Late Season RFWs & PSPS



In 2020, there were 4 late-season RFW/PSPS events out of a total of 11 RFW/PSPS events for the season



Red Flag Warning 11/26-11/28

- Top 20 Average Gusts: 48 mph
- Wind Speed Records: 0
- Peak Gust: 56 mph
- Stations Reaching 95%: 75
- Station Reaching 99%: 8
- PSPS Customers Notified: 2,739
- PSPS Customers affected: 0
- CRCs Opened: 0

Red Flag Warning High Wind Warning 12/2-12/4

- Top 20 Average Gusts: 71 mph
- Wind Speed Records: 43
- Peak Gust: 94 mph
- Stations Reaching 95%: 170
- Station Reaching 99%: 126
- PSPS Customers Notified: 95,000
- PSPS Customers affected: 73,000
- CRCs Opened: 10 (2,667 cars)

Red Flag Warning High Wind Warning 12/7-12/8

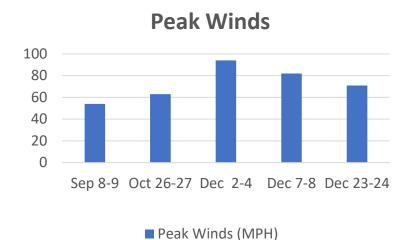
- Top 20 Average Gusts: 59 mph
- Wind Speed Records: 2
- Peak Gust: 82 mph
- Stations Reaching 95%: 145
- Station Reaching 99%: 67
- PSPS Customers Notified: 50,483
- PSPS Customers affected: 15,300
- CRCs Opened: 6 (415 cars)

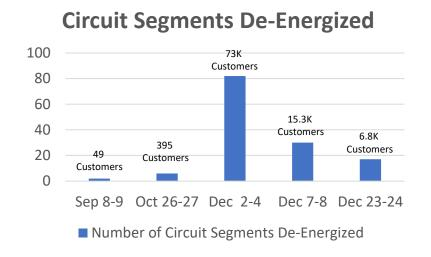
Red Flag Warning 12/23-12/24

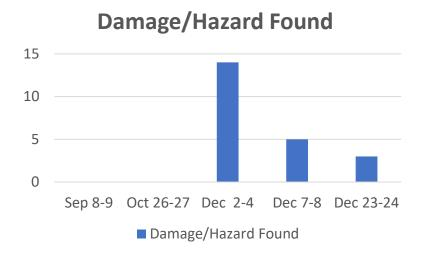
- Top 20 Average Gusts: 57 mph
- Wind Speed Records: 2
- Peak Gust: 71 mph
- Stations Reaching 95%: 152
- Station Reaching 99%: 66
- PSPS Customers Notified: 30,394
- PSPS Customers affected: 6,797
- CRCs Opened: 4 (59 cars)

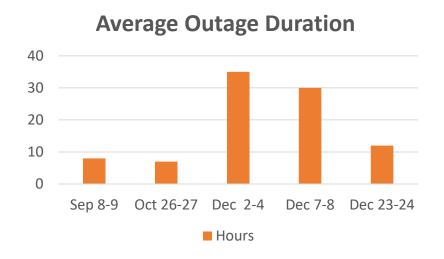
2020 PSPS Event Summary

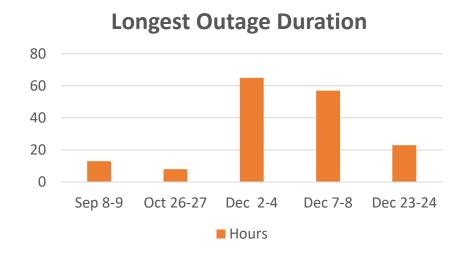








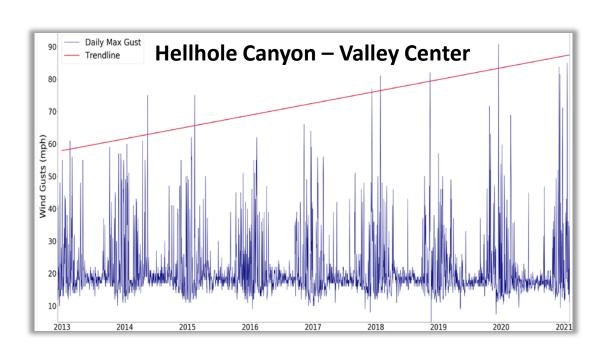


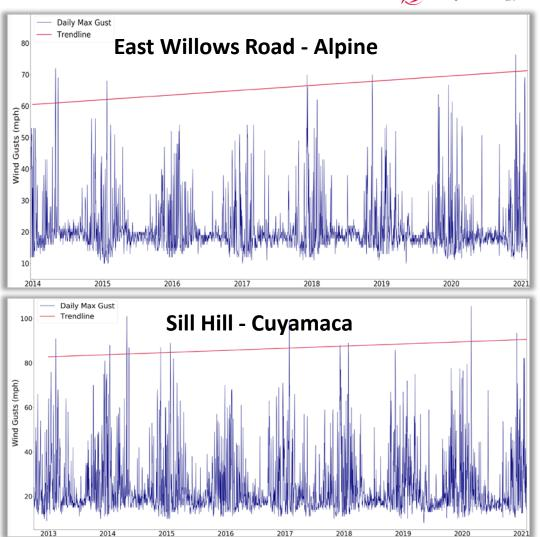


Wind Data Over Time



2013-2021 weather data collected from the SDG&E weather network indicates an <u>increase in occurrences</u> of high wind events over the last several years.





2020 PSPS Mitigation Customer Impact Reduction





Generator Programs

- Generator Grant Program 1,334 units
- Generator Assistance Program 2,284 customer rebates
- Whole Facility Generators 80 customers



Microgrid – 5 Sites

- Ramona Air Attack Base, Butterfield Ranch, Shelter Valley, Cameron Corners, Julian Town Center – 348 customers
- Renewable options beginning in 2021



Weather Station

- 30 new weather stations
- 30-second reads at 210 weather stations
- New geospatial tools and PSPS dashboard



Sectionalizing Device

- 23 new devices 5,773 customers
- Helped divide circuits into smaller segments
- Reduces customers impacts from PSPS



Load Transfer - 7 Circuits

- Four communities 156 customers
- Rincon Reservation, Viejas Reservation, Del Mar, San Clemente



2020 PSPS Customer Impact Reduction: Generators and Microgrids



- 1,334 portable battery-powered generators to Medical Baseline customers
- 2,284 generator purchase rebates to customer in HFTD
- 80 Whole-Home Generators
- Emergency Ops. Center: PSPS generator to Alpine mental health facility
- **5 Microgrids** enabled to keep communities energized (non-renewable, renewable options online beginning in 2021)
 - Ramona Air-Attack Base
 - Cameron Corners
 - Butterfield Ranch
 - Shelter Valley
 - Julian Town Center



2020 PSPS Customer Impact Reduction: Weather Technology & Load Transfer/Switching



New weather technology

- 30 new weather stations
- 30-second weather data available at over 210 weather stations
- New PSPS dashboard and geospatial tool to monitor weather conditions

Fire Potential Index

- FPI normally used to inform operational decisions by areas in our service territory
- Use it to also reduce PSPS impacts

New load transfer/localized switching plans

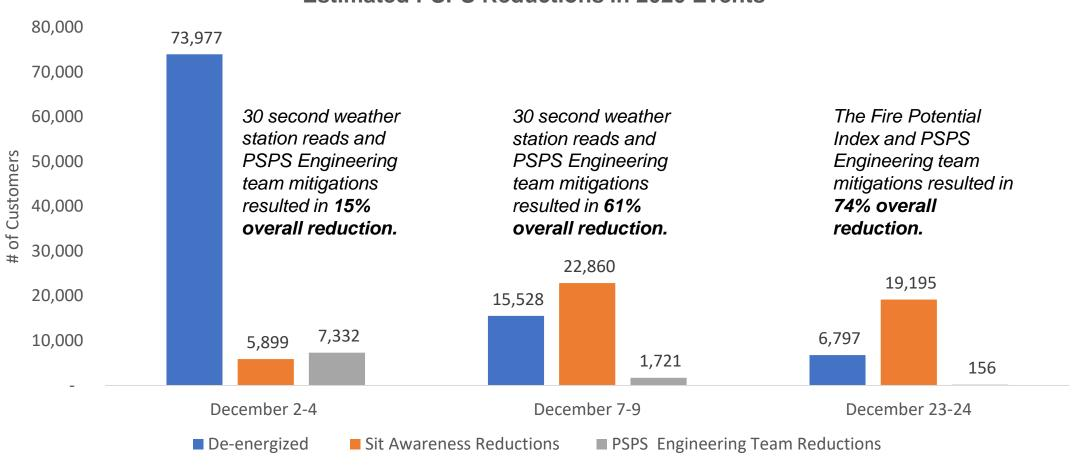
- Seven circuits
- Four communities



2020 PSPS Customer Impact Reduction



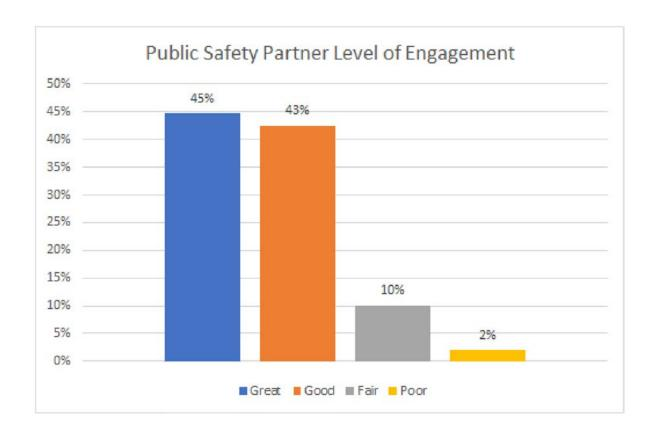
Estimated PSPS Reductions in 2020 Events



2020 Fire Season: Customer Communications and Community Support



- In-Event Customer Communications
 - More than 10,000 PSPS App downloads
 - 31 roadside electronic message signs deployed
 - Notifications available in eight languages; this will be expanded to 22 languages in 2021
- Vulnerable Customer Communications
 - 700+ community orgs reached through County OES/Partner Relay
 - 200 Community Based Partner orgs amplified messaging
- Public Safety Partner Notification
 - 2,000+ touchpoints with public safety partners per event
 - 88% surveyed public safety partners satisfied with SDG&E communication



2020 PSPS Access and Functional Needs Support



SDG&E partners with regional & statewide organizations to identify and offer support to customers with access and functional needs during PSPS events

Available Services



Readiness Support



Enhanced Notifications



Accessible **Transportation**



Hotel Stays



Food Delivery



Resiliency Items



Battery Back-up **Programs**



Welfare Checks



2021 PSPS Impact Reduction



WMP Program	2021 Number of Locations	2021 Customer PSPS Impact Reduction
PSPS Sectionalizing	10	5,000
Fixed Backup Power	413	413
Resiliency Grant Programs	~	2,000
Resiliency Assistance Programs	~	1,250
Microgrids	6	578
Undergrounding	9	1,127
Total		11,000*

^{*}Weather events will dictate the actual number of customers reduced by the project