# **CALIFORNIA PUBLIC UTILITIES COMMISSION**

# Safety and Enforcement Division Gas Safety and Reliability Branch

# Incident Investigation Report

Report Date: 10/28/19

Incident Number: G 20171127-2428

Utility: Pacific Gas and Electric PG&E

Date and Time of the Incident: 11/27/2017, 10:20:00 AM

Location of the Incident:

San Francisco, CA County: San Francisco

# Summary of Incident:

On 11/27/2017 at approximately 10:14 am, an explosion occurred at , San Francisco. Prior to the explosion, San Francisco Fire Department and PG&E responded to a gas odor complaint. After stopping the flow of gas, PG&E located the source of the leak: a previously abandoned service tee for

coming off a 6-inch steel main. The service tee was found to have not been properly sealed during its abandonment during 2003. During the abandonment in 2003 an expander plug was inserted into the service tee to temporarily halt the flow of gas. The service tee was not permanently capped after the customers service line was disconnected. The expander plug contained gas from 2003 to 2013 while the main functioned as a low-pressure distribution main. In 2013 the main was uprated to high-pressure distribution and the plug did not dislodge until 2017. After the failure of the expander plug, gas was able to migrate from the abandoned service tee into the structure at **Context and Service** which later resulted in an explosion. The estimated cost of property damage is \$409,000. There were no injuries or fatalities as a result of this incident. Safety and Enforcement Division's (SED) investigation found that PG&E violated Title 49 of the Code of Federal Regulations (49 CFR) Part 192 Sections 621(a)(1) and 605(a) when the service tee was improperly abandoned.

Casualties: Fatalities: 0 Injuries: 0

**Property Damage:** \$409,000.00

#### **Utility Facilities involved:**

Pipe Material = Steel, Pipe Size = 2 (inches), MAOP = 60 (psi), Operating Pressure = 50 (psi)

#### Witnesses:

Name	Title	Phone
1 Nathan Sarina	CPUC Investigator	N/A
2 Alan Bach	CPUC Investigator	N/A
Evidence		
Source	Description	
1 PG&E	Initial 420 Report	
2 PG&E	Final 420 Report	
3 PG&E	Data Request 11503	
4 PG&E	Data Request 11503 Supp 01	
5 PG&E	Data Request 11507	
6 PG&E	Data Request 11507 Supp 01	
7 CPUC	CPUC Field Notes	
8 PG&E	Data Request 11503 Supp 02	


## **Observations and Findings:**

At 0957 hours on November 27, 2017 PG&E (Pacific Gas and Electric) received a call regarding gas odor on the 3900 block of Mission Street, San Francisco and dispatched a Gas Service Representative (GSR) at 1004 hours. PG&E was notified of an explosion in the vicinity at 1016 hours that had blown out windows and caused additional property damage. PG&E's GSR arrived at 1020 hours and by 1033 hours multiple PG&E gas crews arrived and began work to make the situation safe. PG&E crews shut off gas to the location by closing two valves and squeezing in two locations by 1250 hours with the shut-in causing loss of service to 464 gas customers. PG&E activated an Operations Emergency Command (OEC) in order to restore service to affected customers. The crews tied the main back in at Mission and College and Mission College Terrace. The next day on 11/28/2017, PG&E pressure tested the 6inch main at 1345 hours and re-pressurized the line at 1515 hours. By 11/29/2017, 448 customers had service restored. The police, fire department, and media were reported onsite. There were no reports of injuries, fatalities, or ignition (beyond the explosion) associated with this incident. The incident was reported to the DOT (DOT# 1198192) and to the CPUC due to the unintentional release of gas and damages over \$50,000.

History of pipeline facilities in the area and source of leak


PG&E, after determining the source of the leak and excavating the location, found an

abandoned service tee shown in Figures 1 and 2. Figures 1 and 2 show that the service tee was not capped by a mechanical fitting, fusion fitting or weld cap.



#### San Francisco.<sup>2</sup>

PG&E hired Exponent to investigate the root causes of the incident. PG&E removed the service tee and transferred it to Exponent's lab. Figures 3-6 are photographs of the service tee at Exponent's lab. Figures 5 and 6 show closeups of the expander plug from the top and the bottom in a dislodged state similar to Figure 1.






Figure 5.Top view of Mueller TeeFigure 6. Bottom view of Mueller Teeshowing top of X-Pando Plug.3showing bottom of X-Pando Plug.3

The abandoned service tee was located in front of 3985 Mission Street, San Francisco and on a 6-inch steel main running down the east side of Mission Street. This abandoned service tee originally supplied the building at the service from the former of the Francisco. The gas service record, shown in Figure 7, for the service from the 6-inch steel main on the east side of Mission Street to the 6-inch plastic high pressure main closer to the former on the west side of Mission Street. The gas service record shows that the replacement service for the former of the service from the tested

<sup>2</sup>Photo (DSC00478) taken on 12-9-2017.

<sup>3</sup> Photographs taken at Exponent Labs 11/29/2017

#### on 10/30/2003.


	CONFIDENTIAL - Provided Pursuani to P.U. Code #585 and confidentially Declaration (Index 11807, Confidentially Declaration.pdf)	
	Factic Gia and Bacteric Conserve In Stream Priority Conserve For France Dealer March Conserve	
	In France Dates (C* 100-1) (C* 10	
	PC to ' PH to 30267522 w/7425 CO to Dec to Dec to	
	Man Rat No. 3-E16D Block 58 Addapp	
	Applicant. None: Home / other Phone / other stands. 08/05/03_ By TOT-	
	ENSING / SROPPED FAULTY Apres Depth 36 Ht Est Phone 092-3330	
	OF MAN 53 6 HP TO B 32 C	
	Service Sea / Freezen O	
	WEST Side MISSICN ST.     OL 25     Ochiceter     Water spreemed     Date 06/07/03	
	EXISTING / PROPOSED SERVICE LOCATION.	
	String of WEST State MISSION ST. 57 5/5/L COLLEGE TERR.	
	See 17 Bit 17 Bit 19 Bi	
	Ruler Sol 11/4/x1' nulle S2 Outside  7000 No CAV Other  Quer Sol ANZ Protection	
	Ptr-fos ken-Canceller Sta Station (Yes) No Station (No Station Construction (No Station Construc	
	Concepted Coding Size Total CPH Biner Value: Stat. ES Biner Value: Stat. ES	
	No. of Outlets <u>1</u> Dan. Neter(s) <u>(4) R 175</u> Rog Size / Type <u>1 1/4" 1813B2</u> Onfice <u>3/16"</u>	
	Comm. Meta(s)	
	Transfer From Kein (b) Side Out	
	Instructions and Castows CONTACT OWNER & TENNINTS (1) VEEKBEFORE CONSTRUCTION, VERBAL A CREENENENT WITH OWNER BY PHONE 6 1/s/03, CONTACT BLOC MER # 3	
	MR. ALVARADO (415) 337-5524. AFTER 3:00 PM FOR RELIT PILOTS	
	WORK CODE (Store corrections) to apply and and add add add add add add add add	
	Remarks CETE DM	
	33 Tovi ft. Onte DFC 1 3 200	
	TEST DATA: (See Sea Standard A-34) Initial / date below for	
	earcies of distribution retener (op is 60.PE) MAPS haved to minisment of 0.PB (kr 55 ministra) 2. Add to be the previous for the second of th	
	For service off miss white MUDP of ever 60 PSI (select of a completed _0-20 - 0-20 - 0-20 - MAPPS _ CARCHER	
	CATHORIC PROTECTION: OPA Is. 2323-SF OF SYSTEME: SP 412-1 LOCATING WHE COMECTORS; ISAS 5-14	
	Noh under protection YSS D NO B REFER MER Vorts ALL MAN ALL MA	
	Streed to give way by the second by the second provide the second prov	
Figure 7. Gas Service Record for San Francisco <sup>4</sup>		
	, can randood	

The construction timeline of facilities in the area around the incident location is shown in Table 1.

Table 1. Facilities construction timeline for the facilities around

The plat map, provides information about the projects that occurred in the area of the

incident location, as shown in Figure 8. Figure 9 shows the structure (green) that was previously serviced by the abandoned tee, as well as the location of the incident (yellow).



<u>Procedure for Deactivation of Plastic Services</u> PG&E's procedure governing the deactivation of plastic services is A-93.2. This

<sup>5</sup>Data Request 111503-01 Supp01\_Mission Street Final Report Figure 28.

procedure is dated April 09, 2003. Procedure A-93.2 states, in part:

- 1. "Service tapping Tee (Steel or Plastic)
  - A. Stop off the service tapping tee per the requirements of Gas Standard C-10, or squeeze off the service per the procedures listed in Gas Standard A-93.1....
  - B. Cut the plastic service pipe 4" to 5" downstream from the service tee connection. Use approved mechanical or fusion end caps to seal the cut end.

(1) Follow the fusion joining methods prescribed in Gas Standard D-21 when installing fusion end caps.

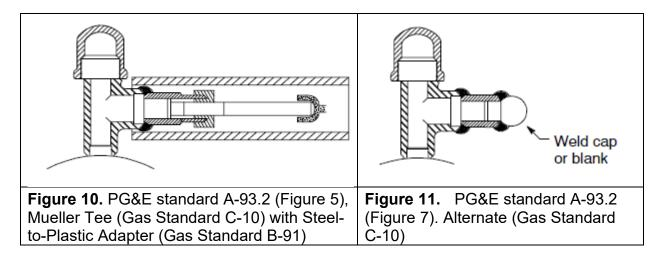
(2) Follow the procedures listed in Gas Standard B-91.1

(3) If cutting the service 2' or more beyond the tee, follow the requirements listed in Item 4.

(4) Steel punch tee alternative: remove the comp.... Place wet rags around the tee if using a rubber stopper, and weld a cap or blank over the outlet....

2. Mueller Tapping Tee Follow applicable procedures listed in Item 1, except the "alternative" weld cap method specified in Item 1B(4) should only be used if capping a plastic cut-off pigtail is impractical. If the weld cap deactivation method is used, Mueller steel pin service tee shut-off procedures are recommended...."

Figures 5 and 7 from the procedure illustrate examples of how the service connection can be deactivated.



## Procedure for Grunsky Bag Method for Stopping Off Low Pressure Service Tees

PG&E's procedure governing the use of Grunsky Bag Method for Stopping Off Low Pressure Service Tees is C-36.1. Procedure C-36.1 Rev. # 00 is dated 04-20-00 and states,

*"Step 14. Now the service is ready for abandonment. Proceed with the required work.* 

Step 15. After the work has been completed, remove the completion cap and install the X-Pando wrench on the plug by gently pushing down and turning the wrench counterclockwise on the plug.

Step 16. Make sure the completion plug or cap is in the Grunsky Bag. Reinstall the Grunsky Bag over the service tee.

Step 17. **Remove the X-Pando** by turning the wrench handle counterclockwise and raising the plug up and into the Grunsky Bag. [emphasis added]"

### Leak Survey and Call Records Reviewed

PG&E conducted leak surveys<sup>6</sup> of the surrounding area post-incident on November 27, 28 and 29<sup>th</sup>, 2017. No additional gas was detected around the incident location. Prior to the incident, leak surveys which included the main were conducted on July 2017 and September 2015. The leak surveys in 2017 and 2015 detected no leaks over the incident area. Call records of odor complaints from 7/14/2017 to 11/27/2017 did not reveal any indication from the public that a facility might be leaking.<sup>7</sup>

# Preliminary Statement of Pertinent General Order, Public Utilities Code Requirements, and/or Federal Requirements:

# General Order GO Rule

1. General Order 112F49 CFR § 192.621(a)(1)2. General Order 112F49 CFR § 192.605(a)

## **Conclusion:**

1. Title 49 CFR § 192.621 states in part:

"(a) No person may operate a segment of a high pressure distribution system at a pressure that exceeds the lowest of the following pressures, as applicable:

(1) The design pressure of the weakest element in the segment, determined in accordance with subparts C and D of this part."

PG&E failed to properly abandon the service line to 3976 Mission Street during project 30267522X. The failure to permanently seal the still live service tee resulted in the X-Pando plug being used for longer than its typical temporary application, as well as being subject to pressures higher than the component is designed for, especially after the uprate project in 2013. Therefore, SED finds PG&E in violation of Title 49 CFR § 192.621(a)(1).

2. Title 49 CFR § 192.605(a) states in part:

<sup>&</sup>lt;sup>6</sup> Index 11503-04\_Special LS\_Dec 27\_CONF.pdf, Index 11503-04\_Special LS\_Dec 28-29\_CONF.pdf

<sup>&</sup>lt;sup>7</sup> Index 11507-05 Supp01 Q.05 Field Orders

"General. Each operator shall prepare and **follow** for each pipeline, a manual of procedures for conducting operations and maintenance activities..." [Emphasis added]

PG&E failed to follow Procedure C-36.1 Rev #00 Gransky Bag Method for Stopping Off Low Pressure Service Tees when it failed to remove the X-pando plug from the service tee. PG&E also failed to follow A-93.2 for failing to use approved mechanical or fusion end caps to seal the cut end. Therefore, SED finds PG&E in violation of Title 49 CFR §192.605(a).