

# Hydrogen Production & Distribution

CPUC ZEV Rates Forum June 8, 2018



### Executive Order B-48-18

155,000 F California

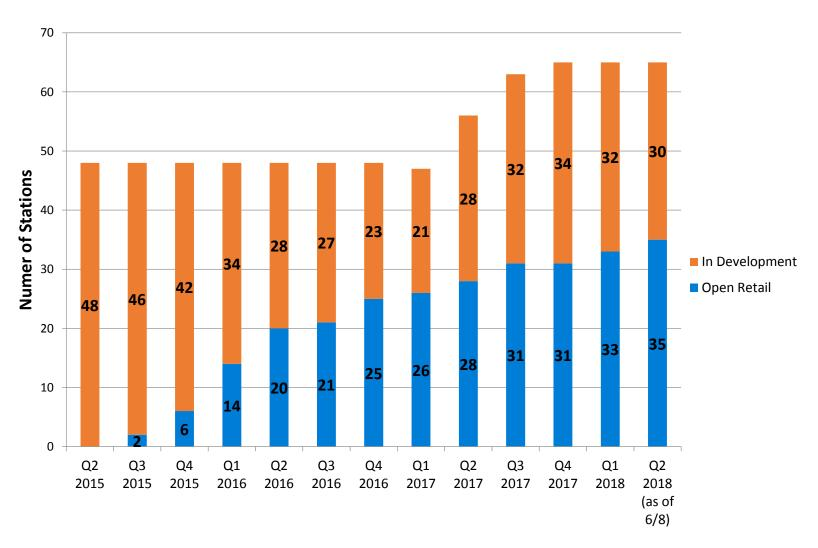
- Signed January 26, 2018
- 5M ZEVs on CA roads by 2030
- 200 hydrogen fueling stations and 250,000 chargers by 2025

## Birth of the 1<sup>st</sup> Retail H<sub>2</sub> Network

• 2012: CaFCP's A California Roadmap described the launch of the early commercial market for FCEVs

 2013: AB-8 (Perea) gave CEC long-term funding authority to build at least 100 retail H<sub>2</sub> stations

### Historical Station Development



Source: 2017 AB 8 Joint Agency Staff Report (Q1/Q2 data added by GO-Biz)

#### **Northern CA Hydrogen Stations**

#### **Retail: Open**

Campbell - Winchester Blvd

Fremont

Hayward

Mill Valley

Mountain View

San Jose

San Ramon

Saratoga

South San Francisco

Lake Tahoe-Truckee

West Sacramento

#### **Other: Open**

**Emeryville - AC Transit** Oakland - AC Transit

#### **Retail: In Development**

Berkelev

Campbell - East Hamilton Ave

Citrus Heights

**Emeryville (Upgrade)** 

Oakland - Grand Ave

Palo Alto

Redwood City

Sacramento

San Francisco - Third St

San Francisco - Harrison St

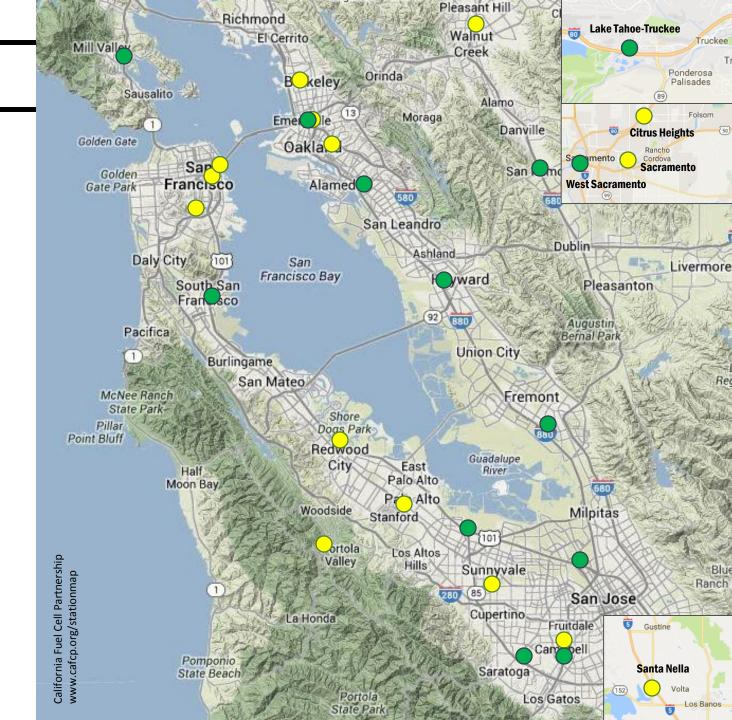
San Francisco - Mission St

Santa Nella

Sunnyvale

**Walnut Creek** 

Woodside



#### **Southern CA Hydrogen Stations**

#### Retail: Open

Anaheim

Costa Mesa

Del Mar

Diamond Bar Fairfax-LA

Harris Ranch

Hollywood

La Cañada Flintridge

Lake Forest

Lawndale

Long Beach

**Newport Beach** 

Ontario Playa Del Rey

Riverside

San Juan Capistrano

\*Santa Barbara

Santa Monica - Cloverfield Blvd South Pasadena

**Thousand Oaks** 

**Torrance** 

**UC Irvine** 

West LA

Woodland Hills

#### Other: Open

Burbank

#### **Retail: In Development**

Burbank (upgrade)

**Beverly Hills** 

Cal State LA

Chino

**Huntington Beach** 

Irvine

LAX (upgrade)

Mission Hills

Rancho Palos Verdes

San Diego

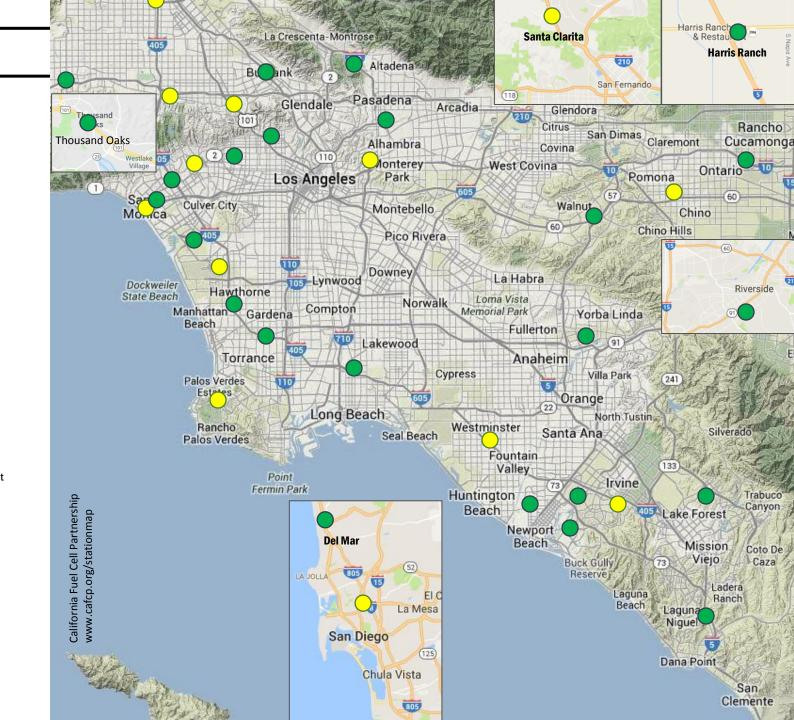
Santa Clarita

Santa Monica - Lincoln Blvd

Sherman Oaks

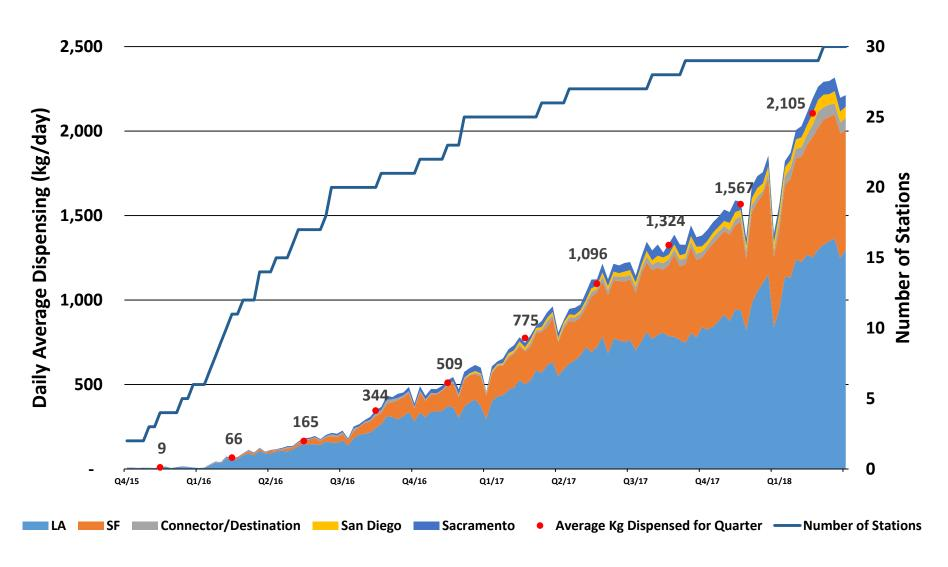
Studio City

\*Not shown on map



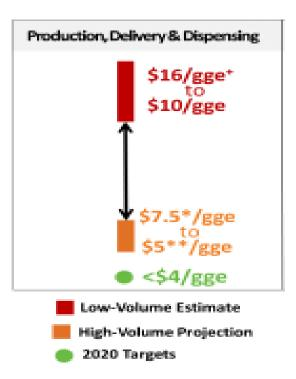
<sup>\*</sup>Thousand Palms - SunLine Transit

### Hydrogen Fuel Demand is Growing...

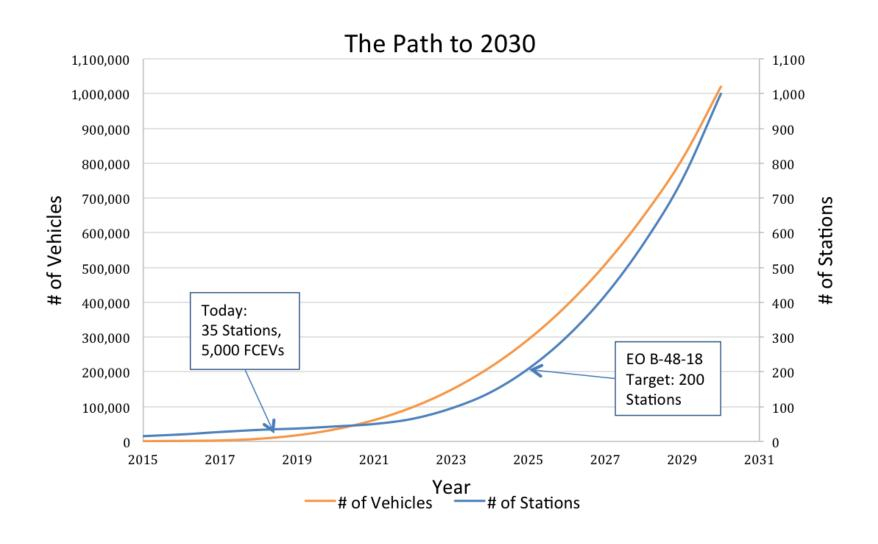


### Early Market Costs per kg are High

- 1kg H<sub>2</sub> = 1 gallon of gas (energy content)
- FCEV travels about 60-70 miles/kg
- Today's stations sell at approximately \$15/kg
- Targeting below \$6/kg
- OEMs are bridging the gap



### 2030 Hydrogen Vision



# A Hydrogen Station's Connection to the Grid

- Electricity is used at all stages in the process production, distribution, and dispensing
- Electrolysis (centralized or onsite) = ~50 kWh/kg
  - Time independent, creates opportunities for the grid
- Liquefaction (centralized) = ~7kWh/kg
- Electricity is used for compression, chilling, dispensing (onsite) =
  - ~2 kWh/kg for gaseous; <1kWh/kg for liquid</li>
  - On demand

## H<sub>2</sub> Production Cost for Electrolysis

Cost of Hydrogen Produced by Electrolysis as a Function of Electricity Prices

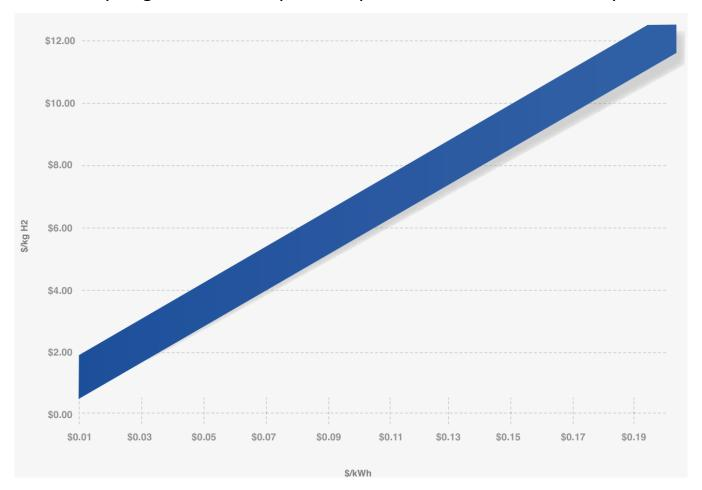
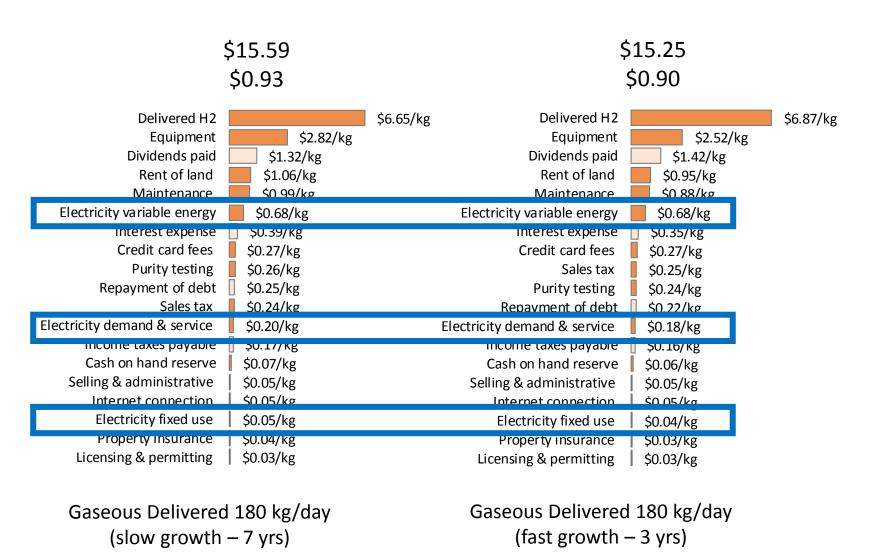


Image: EIN *Renewable Hydrogen Roadmap* 2018 Source data: ProtonOnsite - 2 MW PEM Electrolyzer at 2017 Costs

### Costs: Delivered H<sub>2</sub> Gas



Source: 2017 AB 8 Joint Staff Report on AB 8

### Key Question

How can rates sustainably encourage hydrogen production and distribution that benefit the grid and lower price at the pump?

### Thank You!

Gia Brazil Vacin gia.vacin@gobiz.ca.gov 916-319-9968



